Mute detector IC BA3707

The BA3707 is a mute detector, with an on-chip output transistor that can directly drive a solenoid. It features low operating voltage, and a wide power supply voltage range.

Applications

Mute, and end-of-tape detector for tape players

Features

- 1) Open-collector output transistor with 300mA drive capacity.
- 2) Sense time, Tc, can be set to the desired length using an external RC circuit.
- By grounding the MUTE input (pin 6), song selection can be forcibly halted.
- When muted, the input impedance at the input (pin 3) is several hundred ohms, which prevents crosstalk between left and right channels in stereo equipment.
- The circuit has been designed to prevent incorrect operation due to tape noise between songs.
- A wide operating power supply voltage range (3V to 14V).

Parameter	Symbol	Limits	Unit
Power supply voltage	Vcc	16	V
Power dissipation	Pd	500*	mW
Operating temperature	Topr	-20~+60	Ĉ
Storage temperature	Tstg	-55~+125	Ĉ
Maximum output current	Іоит	300	mA

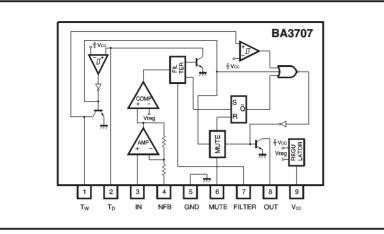
•Absolute maximum ratings (Ta = 25° C)

* Reduced by 5.0mW for each increase in Ta of 1°C over 25°C.

Recommended operating conditions

Parameter	Symbol	Min.	Тур.	Max.	Unit
Power supply voltage	Vcc	3	6	14	V

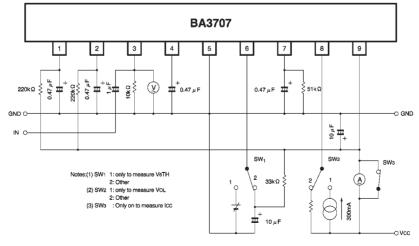
Block diagram



●Electrical characteristics (unless otherwise noted, Ta = 25°C, Vcc = 6V)

Parameter	Symbol	Min.	Тур.	Max.	Unit	Conditions
Quiescent current	la	—	5	10	mA	_
Input discrimination level	Vin	-63	-60	-57	dBV	f=10kHz $R_{NF}=0\Omega$, $R_{N}=51k\Omega$
Mute detect timing	T⊳	95	130	165	ms	$R_D = 220 k \Omega$, $R_N = 51 k \Omega$ CD = 0.47 μF, CN = 0.47 μF
Output pulse width	Tw	80	110	140	ms	$Rw=220k\Omega$, $Cw=0.47 \mu F$
Song detection time	Tc	20	40	80	ms	$Rc=33k\Omega$, $Cc=10 \mu F$
Pin 6 threshold potential	V6тн–1	0.5	0.8	1.1	V	MUTE ON
Pin 6 threshold potential	V6тн-2	—	2.1	_	V	For selection detect operation
Output saturation voltage	Vout	_	0.8	1.4	V	louт=300mA

Measurement circuit







Application example

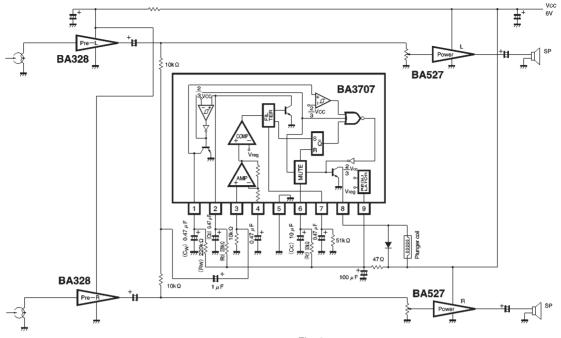
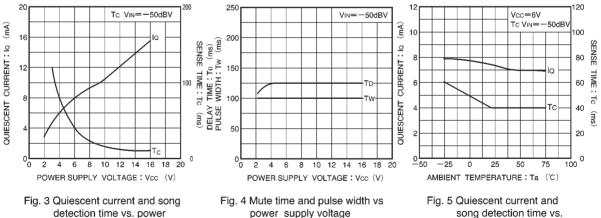


Fig. 2

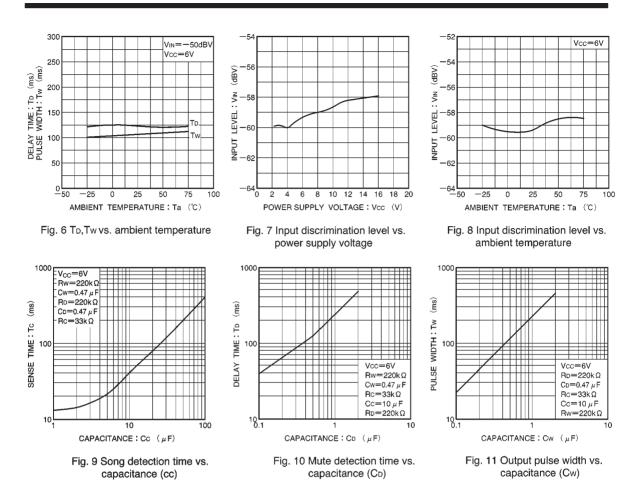
Electrical characteristics curves



supply voltage

power supply voltage

song detection time vs. ambient temperature



Differences between BA3707 and BA3706

The basic operation and pin layout for the two chips are the same, but the BA3707 is designed for low-voltage operation, and uses a modified version of the BA3706 circuit.

The differences are as follows :

(1) The pulldown discharge resistor for MUTE (pin 6) is built into the BA3706. The BA3707 does not have this

resistor. Be aware of this when using a switch to switch muting on and off (pin 6) with the BA3707.

(2) As the BA3707 is designed for low voltage operation, the threshold level is different to that of the BA3706. For this reason, the circuit time constants differ as given in the table below.

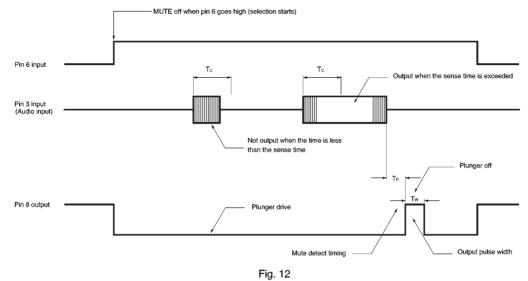
Parameter	Symbol	BA3707	BA3706	Unit
Operating voltage	Vcc	3~14	4.5~14	V
Mute detection time	T⊳	$0.8 \times C_N \times R_N + 1.1 \times C_D \times R_D$	$0.8 \times C_N \times R_N + 0.7 \times C_D \times R_D$	ms
Output pulse width	Tw	1.1×Cw×Rw	0.7×Cw×Rw	ms
Song detection time	Tc	Vcc=6V, 0.12×Cc×Rc	Vcc=9V, 0.24×Cc×Rc	ms

Notes: (1) The units for capacitance are uF, and for resistance, $k\Omega$.

(2) The sense time Tc depends on the power supply voltage Vcc. For lower values of Vcc, Tc ecomes longer.

Audio ICs

Timing chart



•External dimensions (Units: mm)

