2SC5138

Silicon NPN Epitaxial

HITACHI

ADE-208-225A (Z) 2nd. Edition Mar. 2001

Application

VHF / UHF wide band amplifier

Features

- High gain bandwidth product $f_T = 6 \text{ GHz typ}$
- High gain, low noise figure
 PG = 13 dB typ, NF = 1.8 dB typ at f = 900 MHz

Outline

SMPAK



- 1. Emitter
- 2. Base
- 3. Collector

Note: Marking is "YL-".

Attention: This device is very sensitive to electro static discharge.

It is recommended to adopt appropriate cautions when handling this transistor.



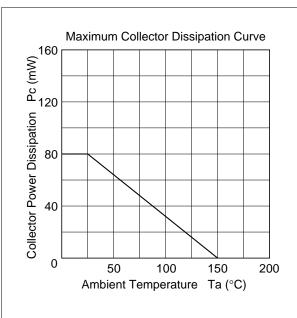
2SC5138

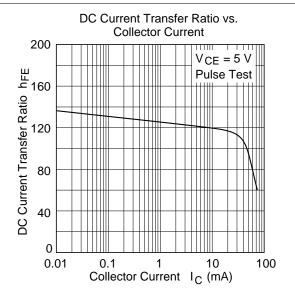
Absolute Maximum Ratings ($Ta = 25^{\circ}C$)

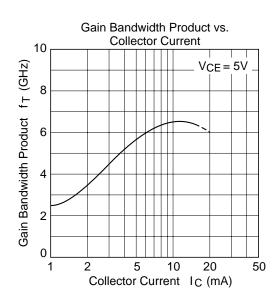
Item	Symbol	Ratings	Unit
Collector to base voltage	V_{CBO}	20	V
Collector to emitter voltage	V_{CEO}	12	V
Emitter to base voltage	V_{EBO}	2	V
Collector current	I _c	30	mA
Collector power dissipation	P _c	80	mW
Junction temperature	Tj	150	°C
Storage temperature	Tstg	-55 to +150	°C

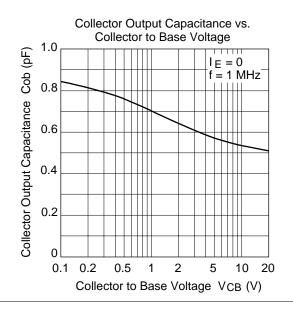
Electrical Characteristics ($Ta = 25^{\circ}C$)

Item	Symbol	Min	Тур	Max	Unit	Test conditions
Collector cutoff current	I _{CBO}	_	_	10	μΑ	$V_{CB} = 20 \text{ V}, I_{E} = 0$
	I _{CEO}	_	_	1	mA	V _{CE} = 12 V, R _{BE} = ∞
Emitter cutoff current	I _{EBO}	_	_	10	μΑ	$V_{EB} = 2 \text{ V}, I_{C} = 0$
DC current transfer ratio	h_{FE}	50	120	250		$V_{CE} = 5 \text{ V}, I_{C} = 10 \text{ mA}$
Collector output capacitance	Cob	_	0.65	1.05	pF	$V_{CB} = 5 \text{ V}, I_{E} = 0,$ f = 1 MHz
Gain bandwidth product	f⊤	4	6	_	GHz	$V_{CE} = 5 \text{ V}, I_{C} = 10 \text{ mA}$
Power gain	PG	9.5	13	_	dB	$V_{CE} = 5 \text{ V}, I_{C} = 10 \text{ mA},$ f = 900 MHz
Noise figure	NF	_	1.8	3.0	dB	$V_{CE} = 5 \text{ V}, I_{C} = 5 \text{ mA},$ f = 900 MHz

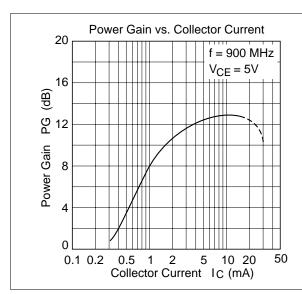


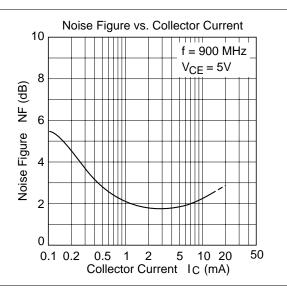




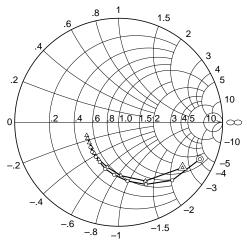


2SC5138





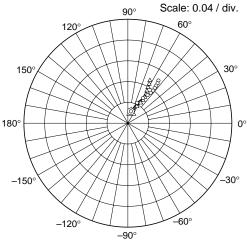
S11 Parameter vs. Frequency



Condition: $V_{CE} = 5 \text{ V}$, $Z_{O} = 50 \Omega$ 100 to 1000 MHz (100 MHz step) \bigcirc (IC = 5 mA)

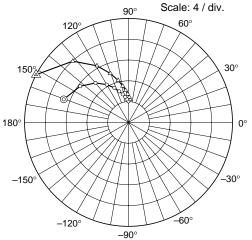
 $\underline{\hspace{1cm}}$ (I C = 10 mA)

S12 Parameter vs. Frequency



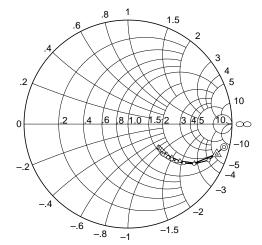
Condition: $\,\text{V}_{\text{CE}}\text{=}\,5\,\,\text{V}$, Zo = 50 Ω 100 to 1000 MHz (100 MHz step) ⊚——o (I_C = 5 mA) (IC = 10 mA)

S21 Parameter vs. Frequency



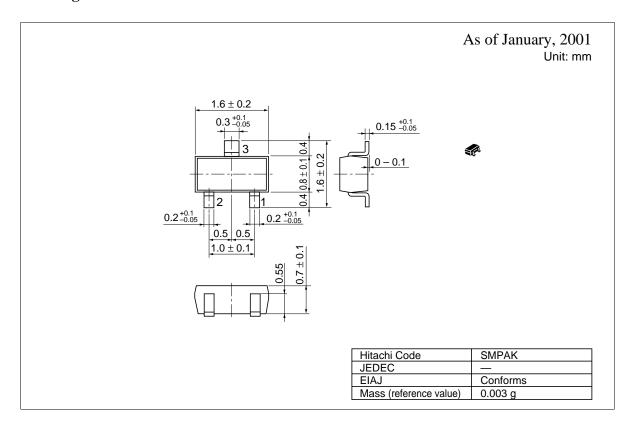
Condition: $V_{CE} = 5 \text{ V}$, $Z_{O} = 50 \Omega$ 100 to 1000 MHz (100 MHz step) \bigcirc (IC = 5 mA) $\underline{\hspace{1cm}}$ (I C = 10 mA)

S22 Parameter vs. Frequency



Condition: V_{CE} = 5 V , Zo = 50 Ω 100 to 1000 MHz (100 MHz step) ⊚——o (I_C = 5 mA) (IC = 10 mA)<u>A</u>-

Package Dimensions



Cautions

- 1. Hitachi neither warrants nor grants licenses of any rights of Hitachi's or any third party's patent, copyright, trademark, or other intellectual property rights for information contained in this document. Hitachi bears no responsibility for problems that may arise with third party's rights, including intellectual property rights, in connection with use of the information contained in this document.
- 2. Products and product specifications may be subject to change without notice. Confirm that you have received the latest product standards or specifications before final design, purchase or use.
- 3. Hitachi makes every attempt to ensure that its products are of high quality and reliability. However, contact Hitachi's sales office before using the product in an application that demands especially high quality and reliability or where its failure or malfunction may directly threaten human life or cause risk of bodily injury, such as aerospace, aeronautics, nuclear power, combustion control, transportation, traffic, safety equipment or medical equipment for life support.
- 4. Design your application so that the product is used within the ranges guaranteed by Hitachi particularly for maximum rating, operating supply voltage range, heat radiation characteristics, installation conditions and other characteristics. Hitachi bears no responsibility for failure or damage when used beyond the guaranteed ranges. Even within the guaranteed ranges, consider normally foreseeable failure rates or failure modes in semiconductor devices and employ systemic measures such as failsafes, so that the equipment incorporating Hitachi product does not cause bodily injury, fire or other consequential damage due to operation of the Hitachi product.
- 5. This product is not designed to be radiation resistant.
- 6. No one is permitted to reproduce or duplicate, in any form, the whole or part of this document without written approval from Hitachi.
- 7. Contact Hitachi's sales office for any questions regarding this document or Hitachi semiconductor products.

IITACE

Semiconductor & Integrated Circuits.

Nippon Bldg., 2-6-2, Ohte-machi, Chiyoda-ku, Tokyo 100-0004, Japan

Tel: Tokyo (03) 3270-2111 Fax: (03) 3270-5109

URL NorthAmerica : http://semiconductor.hitachi.com/ Europe http://www.hitachi-eu.com/hel/ecg Asia http://sicapac.hitachi-asia.com Japan http://www.hitachi.co.jp/Sicd/indx.htm

For further information write to:

Hitachi Semiconductor (America) Inc. 179 East Tasman Drive, San Jose,CA 95134 Tel: <1> (408) 433-1990 Germany

Hitachi Europe GmbH Electronic Components Group Dornacher Straße 3 D-85622 Feldkirchen, Munich Fax: <1>(408) 433-0223 Tel: <49> (89) 9 9180-0 Fax: <49> (89) 9 29 30 00

> Hitachi Europe Ltd. Electronic Components Group. Whitebrook Park Lower Cookham Road Maidenhead Tel: <44> (1628) 585000

Berkshire SL6 8YA, United Kingdom Tel: <886>-(2)-2718-3666 Fax: <44> (1628) 585160

Hitachi Asia Ltd. Hitachi Tower 16 Collyer Quay #20-00, Singapore 049318 Tel: <65>-538-6533/538-8577

Fax: <65>-538-6933/538-3877 URL: http://www.hitachi.com.sg

Hitachi Asia Ltd (Taipei Branch Office) 4/F, No. 167, Tun Hwa North Road, Hung-Kuo Building.

Taipei (105), Taiwan Fax: <886>-(2)-2718-8180 Telex: 23222 HAS-TP URL: http://www.hitachi.com.tw

Group III (Electronic Components) 7/F., North Tower, World Finance Centre, Harbour City, Canton Road Tsim Sha Tsui, Kowloon, Hong Kong Tel: <852>-(2)-735-9218

Hitachi Asia (Hong Kong) Ltd.

Fax: <852>-(2)-730-0281 URL: http://www.hitachi.com.hk

Copyright © Hitachi, Ltd., 2000. All rights reserved. Printed in Japan.

This datasheet has been download from:

www.datasheetcatalog.com

Datasheets for electronics components.