





TSic™-301

High-precision, fast response & Low-cost Temperature Sensor IC **Analog 0-1 Volt**

Product

Accuracy ±0.3℃

Analog 0-1 Volt signal output

Measurement range -50℃.. +150℃ Resolution 0.1℃

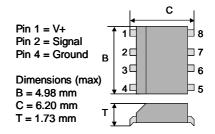
The temperature sensor family TSic™ from IST are fully tested and calibrated sensors to allow absolute measurement accuracy at delivery and eliminates further calibration efforts. The temperature measurement with the TSic[™] is very simple, can achieve outstanding accuracy combined with a long term stability.

Advantages

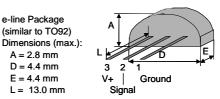
- Different accuracy classes with 100% upward compatibility
- No calibration by customer necessary any more, absolute calibration specified
- Simple to integrate, reducing cost and time for application-development
- Robust and elementary signal transmission requires only one singal line
- Optimum solution for temperature control, thanks to fast data measurement
- Packages for standard SMD, THT or application specific assembly
- Miniaturised solutions with Bare-chip (COB, COF, CSP) or e-line package
- Very fast response time with Bare-chip (COF Chip on Flex)
- Very small power consumption ideal for mobile and standard applications
- Field (re-)configuration or (re-)calibration available (option for high volume customers only)
- Outstanding long term stability

Packages

SOP8 Package (150mil, Standard SMT Technology, SOIC-8) based on IEC 191-2Q: Type 076E35 B



e-line (small THT package, TO-92 like)



Specification

See next pages "TSic™301 Temperature Sensor Device, Specification"





TEMPERATUR

TSic™-301

Temperature Sensor IC Specification

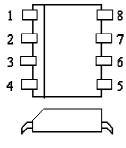


Features

- Analog 0-1 Volt signal output
- Accuracy: ±0.3°C over a span of 80℃
- Resolution: 0.1°C
- Wide range measurement:
 -50° to +150°C
- Signal update every 0.1 second (other update frequencies on request)
- Supply Voltage V+ = 3.0V to 5.5V, high accuracy operation in range V+ = 4.5V to 5.5V
- Precision temperature sensor at low cost
- Package: 8-pin SOIC or 3-pin e-line
- Low quiescent current of less than 80µA at 25℃ and 3.3V to minimize self-heating and power consumption
- System-on-a-chip based on advanced mixed signal technology incorporating: precision temperature sensing bandgap reference with PTAT output digital signal processor (DSP) core electrically erasable (EE) memory digital serial interface using single wire for signal output

Package Information

 TSic[™] 301 SOP8: 150mil, Standard SMT Package, SOIC, Based on IEC 191-2Q: Type 076E35 B



Pin No.	Name	Description
1	V+	supply voltage (3.0-5.5V)
2	Signal	Temperature output signal
4	Gnd	Ground
3, 5-8	TP/NC	Test Pin / NC Do not connect

 Other packages on customer's demand: TSic[™] 301 e-line: 3 Pin THT package

Description TSic[™] Series

The TSicTM series of temperature sensor ICs were specifically designed as a high-performance, cost-effective solution for temperature sensing in building automation, automotive, industrial, office automation, white goods and low power / mobile applications.

The TSic[™] employs high precision bandgap reference with proportional-to-absolute-temperature (PTAT) output; low-power precision ADC; and on-chip DSP core with electrically erasable (EE) memory to precisely calibrate the output temperature signal.

TSicTM series of temperature sensor ICs offers devices with two linear analog signal output options such as standard $0\sim1V_{out}$ signal (V+ = 3.0V to 5.5V) or ratiometric ($10\sim90\%$ V+ i.e. $0.5\sim4.5V_{out}$ @ V+=5V) or the digital serial output signal to interface with μP controllers.

Output Example of TSic[™] devices

		Temperature Measurement Range -50℃ to 150℃ or -58♥ to302♥ (wide range device)		
		TSic-301	TSic-303	TSic-306
Temp (°C)	Temp (°F)	Analog 0~1V	Analog ratiometric 10~90%	Digital
-50 ¹	-58	0.000	10% of V+	0x000
-10	14	0.200	26% of V+	0x199
0	32	0.250	30% of V+	0x200
25	77	0.375	40% of V+	0x2FF
60	140	0.550	54% of V+	0x465
125	257	0.875	80% of V+	0x6FE
150 ²	302	1.000	90% of V+	0x7FF

¹ LT = -50, ² HT = 150 as default values for the temperature calculation set points.

Formula for Temperature Signal [℃]:

- Analog output 0-1V:
 T = (Sig[Volt]*(HT-LT)+LT) [℃]
- Ratiometric 10%-90% output:
 T = ((Sig[V]/VDD[V])-0.1)/0.8 *(HT-LT)+LT
- Digital output:
 T= (Digital_signal/2047*(HT-LT)+LT) [℃]





TSic™-301

Temperature Sensor Device Specification





Absolute Maximum Ratings

PARAMETER	MIN	MAX	UNITS
Supply Voltage (V+)	-0.3	6.0	V
Voltages at analog I/O – Pins (V _{INA} , V _{OUTA})	-0.3	V _{DDA} +0.3	V
Storage Temperature Range (T _{stor})	-50	150	C

Operating Conditions

PARAMETER	MIN	TYP	MAX	UNITS
Supply ¹ Voltage to Gnd (V+)	3.0	5.0	5.5	V
Supply Current $(I_{V+})^2$ @ V+ = 3.3V, RT			200	μΑ
Ambient Temperature ³ Range (T _{amb})	-50		150	ပ
External Capacitance between V+ and Gnd ⁴ (C _{V+})	80	100	470	nF
Output Load Resistance between signal and Gnd (or V+)	47	100		kΩ

¹Best accuracy with supply voltage 4.5V – 5.5V. With supply voltage 3.5V – 4.5V accuracy reduced.

² Without load; typ. with load: $I_{V+} = 95+375/R_{load} [\mu A]$

³Output signal is limited to this ambient temperature ±3℃ (with regard to calibration, offs et and gain)

⁴Recomended as close to TSic V+ and Gnd-Pins as possible.

Temperature Accuracies 5

PARAMETER	MIN	TYP	MAX	UNITS
Wide Range Device for -50°to 150℃				
T1: +10 to 90 ℃	-0.3	±0.3	0.3	C
T2: -20 to 110 ℃	-0.3	+0.3	0.95	C
T3: -50 to 150 ℃	-0.3	+0.9	2.0	C

 5 Accuracy = specification plus quantization error of 1 bit (0.1℃). This device gets calibrated at 5V. F or applications where best accuracy at 3V is requested: ask for a customer specific 3V calibrated device. Accuracy for supply voltage within V+ = 4.5V to 5.5V, 2 φ value.

Other TSic products with customer specific calibration available on request: i.e. with special calibration where the $80\,\mathrm{C}$ span (bandgap) with the high precision temperature range of $\pm 0.3\,\mathrm{C}$ is shifted to another (lower or higher) temperature range.

Temperature range limits T1, T2: ±0.1℃; T3: ±3℃



