

UNISONIC TECHNOLOGIES CO.,LTD

1607 *cmos ic*

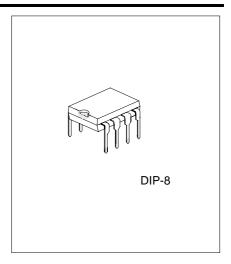
6 TONES SIREN/ALARM SOUND GENERATOR

■ DESCRIPTION

The **UTC 1607** is a CMOS IC and design for 6 different alarm sounds application. The sound of **UTC 1607** will be generated in cycling sequence.

■ FEATURES

- * Low operating voltage: 2V ~ 5V.
- * On-chip RC oscillator.
- * Low stand by current.
- * CMOS process.



*Pb-free plating product number: 1607L

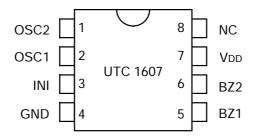
■ PIN CONFIGURATIONS

PIN NO.	PIN NAME	I/O	FUNCTION		
1	OSC2	1	Oscillator pin with		
2	OSC1	0	external resistor.		
3	INI	_	An internal pull-up resistor. Might disable BZ1, BZ2, when connected to GND.		
4	GND		Power supply pin (-)		
5	BZ1	0	Audio output pino		
6	BZ2	0	Audio output pins		
7	V_{DD}		Power supply pin (+)		
8	NC		No connecting		

■ ORDERING INFORMATION

Orderin	Package	Packing	
Normal	Normal Lead Free Plating		
1607-D08-T	1607L-D08-T	DIP-8	Tube

■ PIN CONFIGURATION



1607 cmos ic

■ ABSOLUTE MAXIMUM RATINGS

PARAMETER	SYMBOL	RATINGS	UNIT	
Supply Voltage	V _{CC}	-0.3 ~ 6	V	
Input Voltage	V_{IN}	-0.3 ~ V _{CC} +0.3	V	
Output Voltage	V _{OUT}	-0.3 ~ V _{CC} +0.3	V	
Operating Temperature	T _{OPR}	0 ~ +70		
Storage Temperature	T _{STG}	-40 ~ +150		

- Note 1. Absolute maximum ratings are those values beyond which the device could be permanently damaged. Absolute maximum ratings are stress ratings only and functional device operation is not implied.
 - Absolute maximum ratings are stress ratings only and functional device operation is not implied.

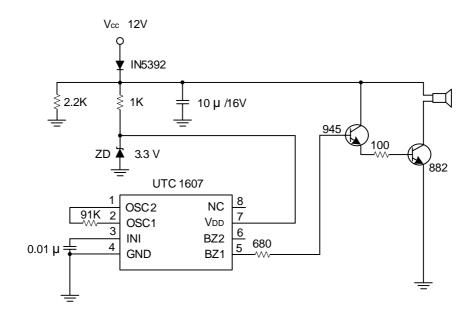
 2. The device is guaranteed to meet performance specification within 0 ~70 operating temperature range and assured by design from -20 ~85

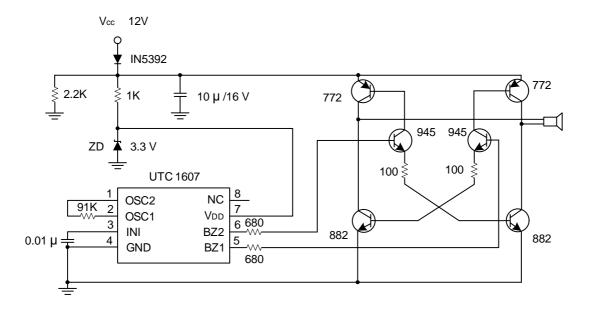
■ ELECTRICAL CHARACTERISTICS

PARAMETER		SYMBOL	MIN	TYP	MAX	UNIT
Operating Voltage	V _{CC}	2	3	5	V	
Operating Current		I _{OP}		300	500	uA
P71 P72 Driving Current	High	I _{OH}	1			mA
BZ1, BZ2 Driving Current	Low	I _{OL}	1			mA
Operating Frequency		F _{OP}	70	110	128	kHz

1607 cmos ic

■ APPLICATION CIRCUIT





UTC assumes no responsibility for equipment failures that result from using products at values that exceed, even momentarily, rated values (such as maximum ratings, operating condition ranges, or other parameters) listed in products specifications of any and all UTC products described or contained herein. UTC products are not designed for use in life support appliances, devices or systems where malfunction of these products can be reasonably expected to result in personal injury. Reproduction in whole or in part is prohibited without the prior written consent of the copyright owner. The information presented in this document does not form part of any quotation or contract, is believed to be accurate and reliable and may be changed without notice.