

DTD113Z

NPN SILICON TRANSISTOR

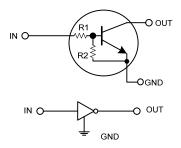
NPN DIGITAL TRANSISTOR (BUILT- IN BIAS RESISTORS)

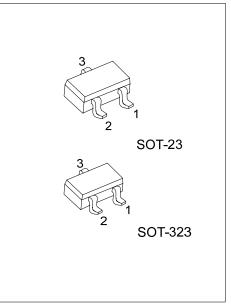
FEATURES

* Built-in bias resistors that implies easy ON/OFF applications.

* The bias resistors are thin-film resistors with complete isolation to allow negative input.

EQUIVALENT CIRCUIT

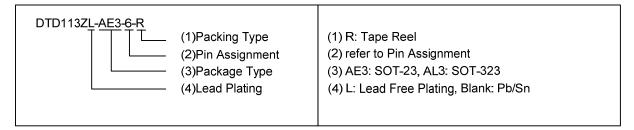




*Pb-free plating product number:DTD113ZL

ORDERING INFORMATION

Order Number		Deekege	Pin Assignment			Deaking	
Normal	Lead Free Plating	Package	1	2	3	Packing	
DTD113Z-AE3-6-R	DTD113ZL-AE3-6-R	SOT-23	G	I	0	Tape Reel	
DTD113Z-AL3-6-R	DTD113ZL-AL3-6-R	SOT-323	G	Ι	0	Tape Reel	



MARKING



■ ABSOLUTE MAXIMUM RATINGS (Ta=25°C)

PARAMETER	SYMBOL	RATINGS	UNIT
Supply Voltage	V _{CC}	50	V
Input Voltage	V _{IN}	-5 ~ +10	V
Output Current	Ι _{ουτ}	500	mA
Power Dissipation	Pc	200	mW
Junction Temperature	TJ	+150	°C
Storage Temperature	T _{STG}	-55 ~ +150	°C

Note Absolute maximum ratings are those values beyond which the device could be permanently damaged. Absolute maximum ratings are stress ratings only and functional device operation is not implied.

■ ELECTRICAL SPECIFICATIONS (Ta=25°C, unless others specified)

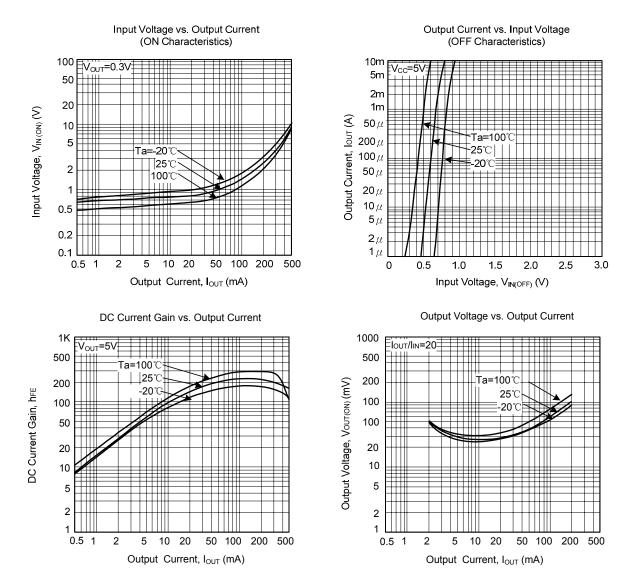
PARAMETER	SYMBOL	TEST CONDITIONS	MIN	TYP	MAX	UNIT
Input Voltage	-	V _{CC} =5V, I _{OUT} =100µA			0.3	
		V _{OUT} =0.3V, I _{OUT} =20mA	1.5			V
Output Voltage	V _{OUT(ON)}	I _{OUT} /I _{IN} =50mA/2.5mA		0.1	0.3	V
Input Current	I _{IN}	V _{IN} =5V			7.2	mA
Output Current	I _{OUT(OFF)}	V _{CC} =50V, V _{IN} =0V			0.5	μA
DC Current Gain	h _{FE}	V _{OUT} =5V, I _{OUT} =50mA	82			
Input Resistance	R ₁		0.7	1	1.3	KΩ
Resistor Ratio	R_2/R_1		8	10	12	
Transition Frequency	f⊤	V _{CE} =10V, I _E =–50mA, f=100MHz		200		MHz

Note: Transition frequency of the device



DTD113Z

TYPICAL CHARACTERISTICS



UTC assumes no responsibility for equipment failures that result from using products at values that exceed, even momentarily, rated values (such as maximum ratings, operating condition ranges, or other parameters) listed in products specifications of any and all UTC products described or contained herein. UTC products are not designed for use in life support appliances, devices or systems where malfunction of these products can be reasonably expected to result in personal injury. Reproduction in whole or in part is prohibited without the prior written consent of the copyright owner. The information presented in this document does not form part of any quotation or contract, is believed to be accurate and reliable and may be changed without notice.

