

# **Octal Serial Link Multiplexer**

## **FEATURES**

- Integrated analog/digital device that interfaces a high speed parallel bus to 8 bidirectional data streams.
- Each stream travels over a high speed Low Voltage Differential Signal (LVDS) serial link.
- Interfaces to 8 S/UNI<sup>®</sup>-DUPLEX devices (via the LVDS links) to create a point-to-multipoint serial backplane architecture.
- In the LVDS receive direction: accepts cell streams from the 8 LVDS links, multiplexing them into a single cell stream, which is presented to the system bus as a single UTOPIA L2 compatible PHY.
- In the LVDS transmit direction: receives cell streams from the bus master, and routes the cells to the appropriate serial link.
- Cell read/write to the 8 LVDS links is available via the microprocessor port.
- Provides optional hardware assisted CRC32 calculation across cells, which creates an embedded inter-processor communication channel across the LVDS links.

- Optionally routes the embedded control channels from the 8 links to/ from the system bus.
- Under software control, the 8 LVDS links can be individually marked active or standby. This is used by the far end S/UNI-DUPLEX to implement 1:1 protected systems.
- Error monitoring and cell counting on all links.
- · Requires no external memories.
- Low power 3.3V CMOS technology.
- Standard 5 pin P1149 JTAG port.
- 304 ball SBGA, 31mm x 31mm.

### PARALLEL BUS INTERFACE

- Both directions: 16 bit wide, 52 MHz max clock rate, bus slave.
- · Cells transferred to the bus:
  - UTOPIA L2 compatible with optional expanded cell length.
  - Appears as a single PHY, with a cell prepend identifying the source PHY ID of each cell.
  - Alternatively, UTOPIA L2 compliance is supported by placing PHY ID inside the UDF/HEC fields of a standard ATM cell.

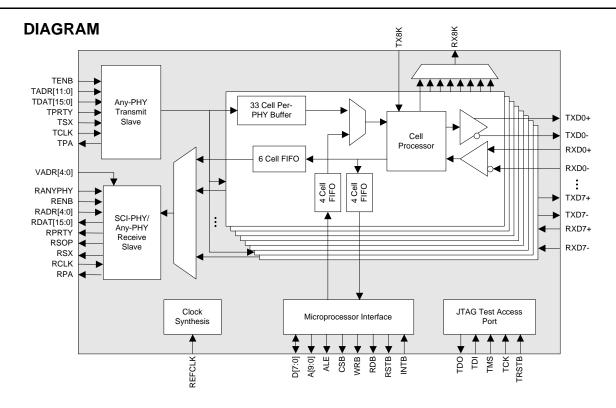
- · Cells received from the bus:
  - UTOPIA L2 with expanded cell length and addressing capabilities.
  - The S/UNI-VORTEX appears to the bus master as a 264 port multi-PHY device (8 links, each with 32 PHYs & one communication channel).

### LVDS INTERFACES

- 8 independent 4-wire LVDS serial transceivers, each operating at up to 200 Mb/s.
- Operates across PCB or backplane traces, or across up to 10 meters of 4-wire twisted pair cabling for inter-shelf communications.
- Fully integrated LVDS clock synthesis and recovery. No external analog components are required.
- Usable bandwidth (excludes system overhead) of 186 Mbit/s.

### LVDS RECEIVE DIRECTION

- Weighted round-robin multiplex of cell streams from the 8 LVDS links into a single cell stream, which is transferred to the parallel bus under control of the bus master.
- Back-pressure sent to far end to prevent overflow of receiver FIFO.



# **Octal Serial Link Multiplexer**

 LVDS link ID and S/UNI-VORTEX ID is added to each cell (along with the PHY ID already added by S/UNI-DUPLEX) for use by ATM layer to identify cell source.

### LVDS TRANSMIT DIRECTION

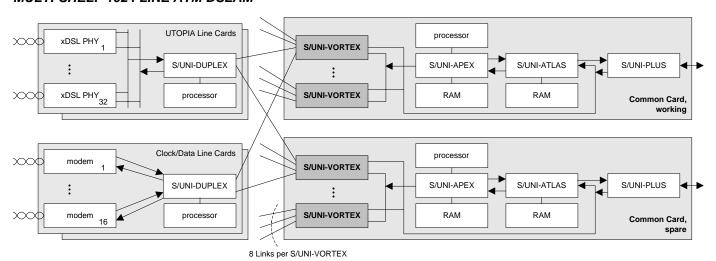
- Per PHY and microprocessor port back-pressure used on each of the 8 links to prevent overflow of downstream buffers.
- Device polling: provides UTOPIA-like TCA status for 264 PHYs based on back-pressure from LVDS links.
- Cell transfer: Bus master adds a PHY address to each cell via a 12 bit ID.
   S/UNI-VORTEX decodes and accepts cells for its links based on software configured base address.

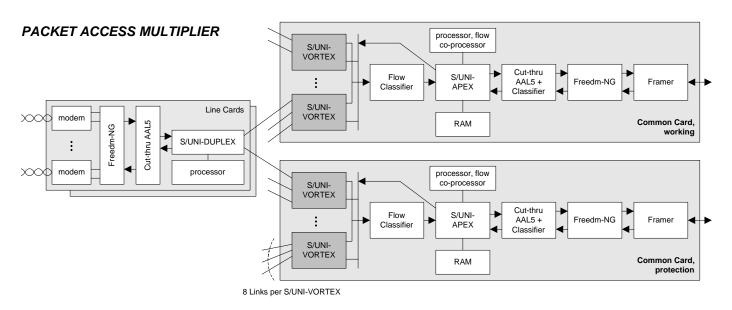
## **APPLICATIONS**

- Single shelf or multi-shelf Digital Subscriber Loop Access Multiplexer (DSLAM)
- · ATM, frame relay, IP switch
- Multi-service access multiplexer
- · UMTS wireless base stations
- UMTS wireless base station controllers
- Multi-shelf access concentrators

## TYPICAL APPLICATIONS

### **MULTI-SHELF 1024 LINE ATM DSLAM**





Head Office: PMC-Sierra, Inc. #105 - 8555 Baxter Place Burnaby, B.C. V5A 4V7 Canada Tel: 604.415.6000 Fax: 604.415.6200 To order documentation, send email to: document@pmc-sierra.com or contact the head office, Attn: Document Coordinator

All product documentation is available on our web site at: http://www.pmc-sierra.com
For corporate information, send email to: info@pmc-sierra.com

PMC-990148 (P2) © 1999 PMC-Sierra, Inc.