

VARIABLE CAPACITANCE DIODE

FEATURES

- Very Low Operating Voltage (1 to 4.5 V)
- **■** Excellent Linearity (CV Curve)
- Large Capacitance Ratio (A = 5.00 minimum)
- Two Diodes in a 3 Lead Through-Hole Discrete Package (TO92-3)
- Very Small Capacitance Deviation at Tape/Reel

DESCRIPTION

The KV1370NT variable capacitance diode was specially developed for use as tuning elements in car radios, radio cassettes, and other consumer radios. Single package construction includes an antenna and oscillating tuning element. A special process provides a very high capacitance ratio in low voltage operation.

The KV1370NT is available in a TO92-3 package.

CLASSIFICATION

(Unit: pF)

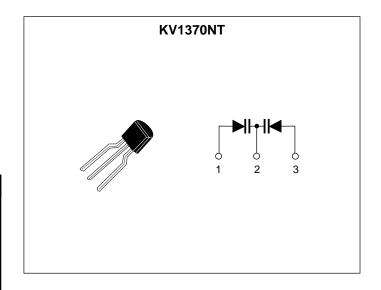
C	RANK	1	2	3
C ₁	MIN	65.80	68.27	70.74
	MAX	69.25	71.72	74.20

ORDERING INFORMATION
KV1370NT

Note: The KV1370NT is supplied on folded paper tape (25 pieces per fold), 1500 pcs per box.

APPLICATIONS ■ FM Radio

■ Voltage Controlled Oscillator



July 1999 TOKO, Inc. Page 1

ABSOLUTE MAXIMUM RATINGS

Reverse Voltage 18 V	Storage Temperature Range55 to +150 °C
Forward Current 50 mA	Operating Temperature Range55 to +85 °C
Power Dissipation 100 mW	Lead Soldering Temperature (10 s)235 °C

ELECTRICAL CHARACTERISTICS

Test conditions: $T_A = 25$ °C

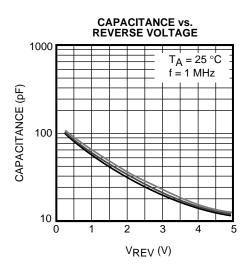
SYMBOL	PARAMETER	TEST CONDITIONS	MIN	TYP	MAX	UNITS
V_{REV}	Reverse Voltage	$I_{REV} = 10 \mu A$	16			V
I _{REV}	Reverse Current	V _{REV} = 10.0 V			50	nA
C ₁	Diode Capacitance 1	Vrev = 1.0 V, f = 1 MHz	65.80	70.00	74.20	pF
C _{4.5}	Diode Capacitance 4.5	V _{REV} = 4.5 V, f = 1 MHz	12.00	13.50	14.80	pF
Rs	Series Resistance	Vrev = 1.5 V, f = 100 MHz		0.43	0.5	Ω
А	Capacitance Ratio	C ₁ / C ₅	5.00			

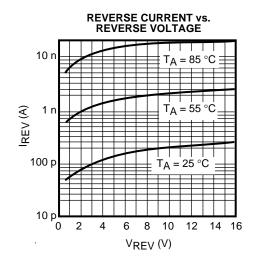
Note 1: Diode Capacitance measured with HP 4279A or equivalent instruments (at OSC level 20 mVrms, \pm 5 mVrms).

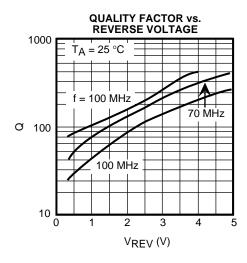
Page 2 July 1999 TOKO, Inc.

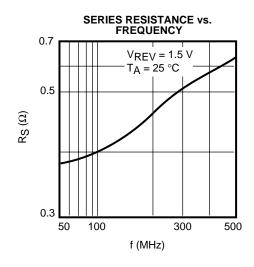
Note 2: Series Resistance measured with HP 4191A or equivalent instruments.

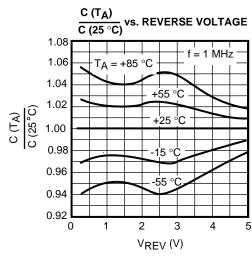
TYPICAL PERFORMANCE CHARACTERISTICS

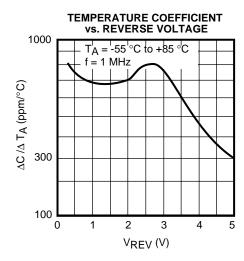






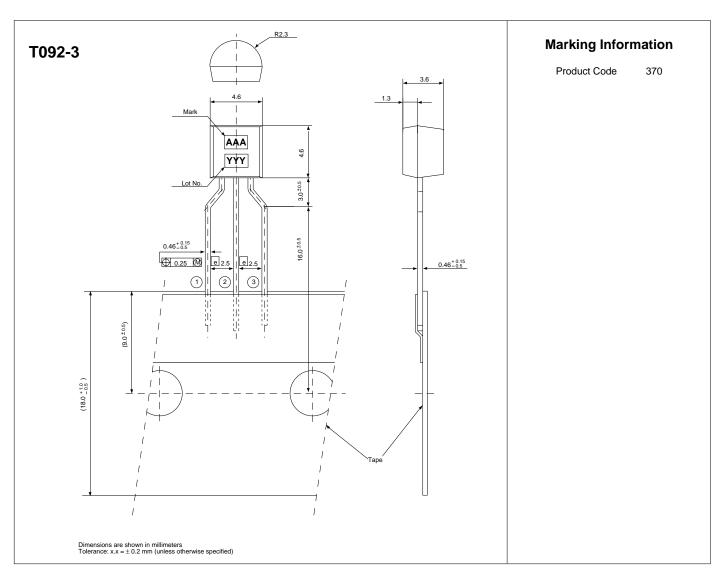






July 1999 TOKO, Inc. Page 3

PACKAGE OUTLINE





Toko America, Inc. Headquarters 1250 Feehanville Drive, Mount Prospect, Illinois 60056 Tel: (847) 297-0070 Fax: (847) 699-7864

TOKO AMERICA REGIONAL OFFICES

Midwest Regional Office Toko America, Inc. 1250 Feehanville Drive Mount Prospect, IL 60056 Tel: (847) 297-0070 Fax: (847) 699-7864 Western Regional Office Toko America, Inc. 2480 North First Street, Suite 260 San Jose, CA 95131 Tel: (408) 432-8281 Fax: (408) 943-9790 Eastern Regional Office Toko America, Inc. 107 Mill Plain Road Danbury, CT 06811 Tel: (203) 748-6871 Fax: (203) 797-1223 Semiconductor Technical Support Toko Design Center 4755 Forge Road Colorado Springs, CO 80907 Tel: (719) 528-2200 Fax: (719) 528-2375

Visit our Internet site at http://www.tokoam.com

The information furnished by TOKO, Inc. is believed to be accurate and reliable. However, TOKO reserves the right to make changes or improvements in the design, specification or manufacture of its products without further notice. TOKO does not assume any liability arising from the application or use of any product or circuit described herein, nor for any infringements of patents or other rights of third parties which may result from the use of its products. No license is granted by implication or otherwise under any patent or patent rights of TOKO, Inc.