

Electronics

Digital Attenuator, 30 dB, 4-Bit DC - 2.0 GHz

Features

- Attenuation 2-dB Steps to 30 dB
- High Accuracy
- Low Intermodulation Product: +50 dBm IP3
- Low DC Power Consumption: 50 μW
- Temperature Stability +/-0.15 dB: -40°C to +85°C
- Lead-Free SOIC-16 Plastic Package
- 100% Matte Tin Plating over Copper
- Halogen-Free "Green" Mold Compound
- 260°C Reflow Compatible
- RoHS* Compliant Version of AT-220

Description

M/A-COM's MAADSS0009 is a 4-bit, 2-dB step GaAs MMIC digital attenuator in a lead-free SOIC 16-lead surface mount plastic package. The MAADSS0009 is ideally suited for use where high accuracy, fast switching, very low power consumption and low intermodulation products are required. Typical applications include radio and cellular equipment, wireless LANs, GPS equipment and other Gain/Level Control circuits.

The MAADSS0009 is fabricated with a monolithic GaAs MMIC using a mature 1-micron process. The process features full chip passivation for increased performance and reliability.

Ordering Information¹

Part Number	Package		
MAADSS0009	Lead-Free SOIC 16-Lead		
MAADSS0009TR-3000	3000 piece reel		

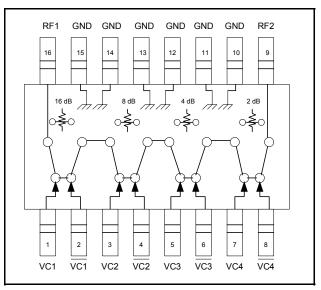
1. Reference Application Note M513 for reel size information.





MAADSS0009 V1

Functional Schematic



Pin Configuration

Pin No.	Function	Pin No.	Function	
1	VC1 9		RF2	
2	VC1	10	GND	
3	VC2	11	GND	
4	VC2	12	GND	
5	VC3	13	GND	
6	VC3	14	GND	
7	VC4	15	GND	
8	VC4	16	RF1	

Absolute Maximum Ratings ^{2,3}

Parameter	Absolute Maximum			
Input Power 50 MHz 500-2000 MHz	+27 dBm +34 dBm			
Control Voltage	-8.5 V \leq V_C \leq 5V			
Operating Temperature	-40°C to +85°C			
Storage Temperature	-65°C to +150°C			

2. Exceeding any one or combination of these limits may cause permanent damage to this device.

 M/A-COM does not recommend sustained operation near these survivability limits.

* Restrictions on Hazardous Substances, European Union Directive 2002/95/EC.

1

M/A-COM Inc. and its affiliates reserve the right to make changes to the product(s) or information contained herein without notice. M/A-COM makes no warranty, representation or guarantee regarding the suitability of its products for any particular purpose, nor does M/A-COM assume any liability whatsoever arising out of the use or application of any product(s) or information.

- North America Tel: 800.366.2266 / Fax: 978.366.2266
- Europe Tel: 44.1908.574.200 / Fax: 44.1908.574.300
- Asia/Pacific Tel: 81.44.844.8296 / Fax: 81.44.844.8298

Visit www.macom.com for additional data sheets and product information.



RoHS Compliant



Digital Attenuator, 30 dB, 4-Bit DC - 2.0 GHz

MAADSS0009 V1

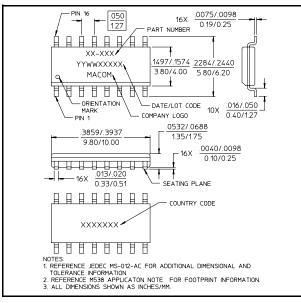
Electrical Specifications: $T_A = 25^{\circ}C$, $V_C = 0 V / -5 V$, $Z_0 = 50 \Omega$

Parameter	Test Conditions	Units	Min.	Тур.	Max.	
Insertion Loss (reference state)	DC - 0.5 GHz DC - 1.0 GHz DC - 2.0 GHz	DC - 1.0 GHz dB —				
Attenuation Accuracy ⁴	DC - 1.0 GHz DC - 2.0 GHz	± (0.15 c ± (0.30 c	± (0.15 dB + 3% of Atten Setting in dB) dB ± (0.30 dB + 4% of Atten Setting in dB) dB			
VSWR		Ratio	—	1.2:1	—	
Trise, Tfall	Trise, Tfall 10% to 90% RF, 90% to 10% RF				_	
Ton, Toff	Toff 50% Control to 90% RF, r 50% Control to 10% RF			18	_	
Transients	In-Band	mV	—	25	—	
1 dB Compression	pression Input Power, 0.05 GHz Input Power, 0.5 - 2.0 GHz		_	20 28	_	
IP ₂	Measured Relative to Input Power (For two-tone input power up to +5 dBm) 0.05 GHz 0.5 - 2.0 GHz	dBm dBm	_	45 68	_	
IP ₃	IP ₃ Measured Relative to Input Power (For two-tone input power up to +5 dBm) 0.05 GHz dBm 0.5 - 2.0 GHz dBm		_	40 50	_	
Control Current	V _c = 5 V	μA	_		100	

4. Attenuation accuracy specifications apply with negative bias control and low inductance grounding.

Lead-Free SOIC-16[†]

2



[†] Reference Application Note M538 for lead-free solder reflow recommendations.

M/A-COM Inc. and its affiliates reserve the right to make changes to the product(s) or information contained herein without notice. M/A-COM makes no warranty, representation or guarantee regarding the suitability of its products for any particular purpose, nor does M/A-COM assume any liability whatsoever arising out of the use or application of any product(s) or information.

Truth Table ⁵

	Control Inputs							
VC4	VC4	VC3	VC3	VC2	VC2	VC1	VC1	Attenuation (dB)
1	0	1	0	1	0	1	0	Reference State
0	1	1	0	1	0	1	0	2 dB
1	0	0	1	1	0	1	0	4 dB
1	0	1	0	0	1	1	0	8 dB
1	0	1	0	1	0	0	1	16 dB
0	1	0	1	0	1	0	1	30 dB

5. 0 = -0.2 V to 0 V, 1 = -8 V to -5 V.

North America Tel: 800.366.2266 / Fax: 978.366.2266

• Europe Tel: 44.1908.574.200 / Fax: 44.1908.574.300

• Asia/Pacific Tel: 81.44.844.8296 / Fax: 81.44.844.8298

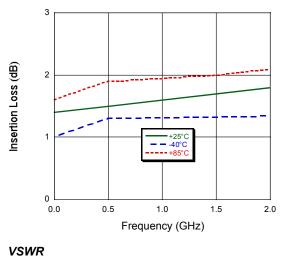
Visit www.macom.com for additional data sheets and product information.

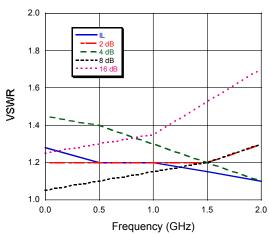


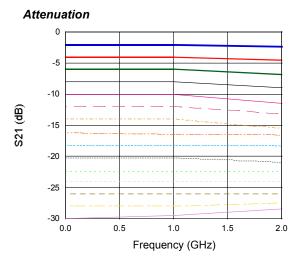
Digital Attenuator, 30 dB, 4-Bit DC - 2.0 GHz

Typical Performance Curves

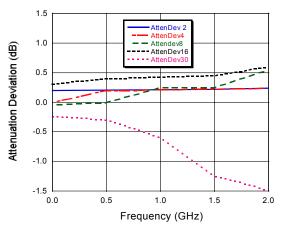
Insertion Loss











M/A-COM Inc. and its affiliates reserve the right to make changes to the product(s) or information contained herein without notice. M/A-COM makes no warranty, representation or guarantee regarding the suitability of its products for any particular purpose, nor does M/A-COM assume any liability whatsoever arising out of the use or application of any product(s) or information.

3

- North America Tel: 800.366.2266 / Fax: 978.366.2266
- Europe Tel: 44.1908.574.200 / Fax: 44.1908.574.300
- Asia/Pacific Tel: 81.44.844.8296 / Fax: 81.44.844.8298

Visit www.macom.com for additional data sheets and product information.

RoHS Compliant



MAADSS0009

V1