

Amplifier, Power, 1.2W 4.0-8.5 GHz

### Features

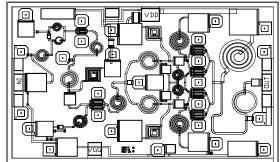
- 1.2 Watt Saturated Output Power Level
- Variable Drain Voltage (6-10V) Operation
- ♦ MSAG<sup>®</sup> Process

### Description

The MAAPGM0073-DIE is a 3-stage 1.2 W power amplifier with on-chip bias networks. This product is fully matched to 50 ohms on both the input and output. It can be used as a power amplifier stage or as a driver stage in high power applications.

Fabricated using M/A-COM's repeatable, high performance and highly reliable GaAs Multifunction Self-Aligned Gate (MSAG<sup>™</sup>)Process, each device is 100% RF tested on wafer to ensure performance compliance.

M/A-COM's MSAG<sup>™</sup> process features robust silicon-like manufacturing processes, planar processing of ion implanted transistors, multiple implant capability enabling power, low-noise, switch and digital FETs on a single chip, and polyimide scratch protection for ease of use with automated manufacturing processes. The use of refractory metals and the absence of platinum in the gate metal formulation prevents hydrogen poisoning when employed in hermetic packaging.



### **Primary Applications**

 Point-to-Point Radio
5, 6, 7, and 8 GHz Bands

Parameter	Symbol	Typical	Units	
Bandwidth	f	4.0-8.5	GHz	
Output Power	P <sub>OUT</sub>	31	dBm	
1-dB Compression Point	P1dB	30	dBm	
Small Signal Gain	G	25	dB	
Input VSWR	VSWR	1.3:1		
Output VSWR	VSWR	2.0:1		
Gate Current	I <sub>GG</sub>	5.0	mA	
Drain Current	I <sub>DD</sub>	440	mA	
Output Third Order Intercept	ΟΤΟΙ	40.5	dBm	
3 <sup>rd</sup> Order Intermodulation Distortion, Single Carrier Level = 19 dBm	IM3	42	dBc	

### Electrical Characteristics: $T_B = 40^{\circ}C^1$ , $Z_0 = 50 \Omega$ , $V_{DD} = 8V$ , $I_{DQ} = 320 \text{ mA}^2$ , $P_{in} = 6 \text{ dBm}$ , $R_G = 150 \Omega$

1. T<sub>B</sub> = MMIC Base Temperature

2. Adjust  $V_{GG}$  between –2.5 and –1.2V to achieve specified Idq.

• Europe Tel: 44.1908.574.200 / Fax: 44.1908.574.300

• Asia/Pacific Tel: 81.44.844.8296 / Fax: 81.44.844.8298

Visit www.macom.com for additional data sheets and product information.



MAAPGM0073-DIE

**Preliminary Datasheet** 

903275 A

<sup>1</sup> 

M/A-COM Inc. and its affiliates reserve the right to make changes to the product(s) or information contained herein without notice. M/A-COM makes no warranty, representation or guarantee regarding the suitability of its products for any particular purpose, nor does M/A-COM assume any liability whatsoever arising out of the use or application of any product(s) or information.

North America Tel: 800.366.2266 / Fax: 978.366.2266



# Amplifier, Power, 1.2W 4.0-8.5 GHz



#### MAAPGM0073-DIE 903275 A Preliminary Datasheet

# Maximum Ratings <sup>3</sup>

Parameter	Symbol	Absolute Maximum	Units
Input Power	P <sub>IN</sub>	11.0	dBm
Drain Supply Voltage	V <sub>DD</sub>	12.0	V
Gate Supply Voltage	V <sub>GG</sub>	-3.0	V
Quiescent Drain Current (No RF)	I <sub>DQ</sub>	520	mA
Quiescent DC Power Dissipated (No RF)	P <sub>DISS</sub>	2.8	W
Junction Temperature	TJ	170	°C
Storage Temperature	T <sub>STG</sub>	-55 to +150	°C

3. Operation beyond these limits may result in permanent damage to the part.

## **Recommended Operating Conditions<sup>4</sup>**

Characteristic	Symbol	Min	Тур	Мах	Unit
Drain Voltage	V <sub>DD</sub>	6.0	8.0	10.0	V
Gate Voltage	$V_{GG}$	-2.5	-2.0	-1.2	V
Input Power	P <sub>IN</sub>		6.0	8.0	dBm
Thermal Resistance	Θ <sub>JC</sub>		28.0		°C/W
MMIC Base Temperature	Τ <sub>Β</sub>			Note 4	°C

4. MMIC Base Temperature =  $170^{\circ}C - \Theta_{JC} V_{DD} * I_{DQ}$ 

5. Operation outside of these ranges may reduce product reliability.

## **Operating Instructions**

This device is static sensitive. Please handle with care. To operate the device, follow these steps.

- 1. Apply  $V_{GG}$  = -2.7 V,  $V_{DD}$ = 0 V.
- 2. Ramp V<sub>DD</sub> to desired voltage, typically 8.0 V.
- 3. Adjust  $V_{GG}$  to set  $I_{DQ}$ , (approximately @ -2 V).
- 4. Set RF input.
- 5. Power down sequence in reverse. Turn  $V_{\text{GG}}$  off last.



- Europe Tel: 44.1908.574.200 / Fax: 44.1908.574.300
- Asia/Pacific Tel: 81.44.844.8296 / Fax: 81.44.844.8298

M/A-COM Inc. and its affiliates reserve the right to make changes to the product(s) or information contained herein without notice. M/A-COM makes no warranty, representation or guarantee regarding the suitability of its products for any particular purpose, nor does M/A-COM assume any liability whatsoever arising out of the use or application of any product(s) or information.

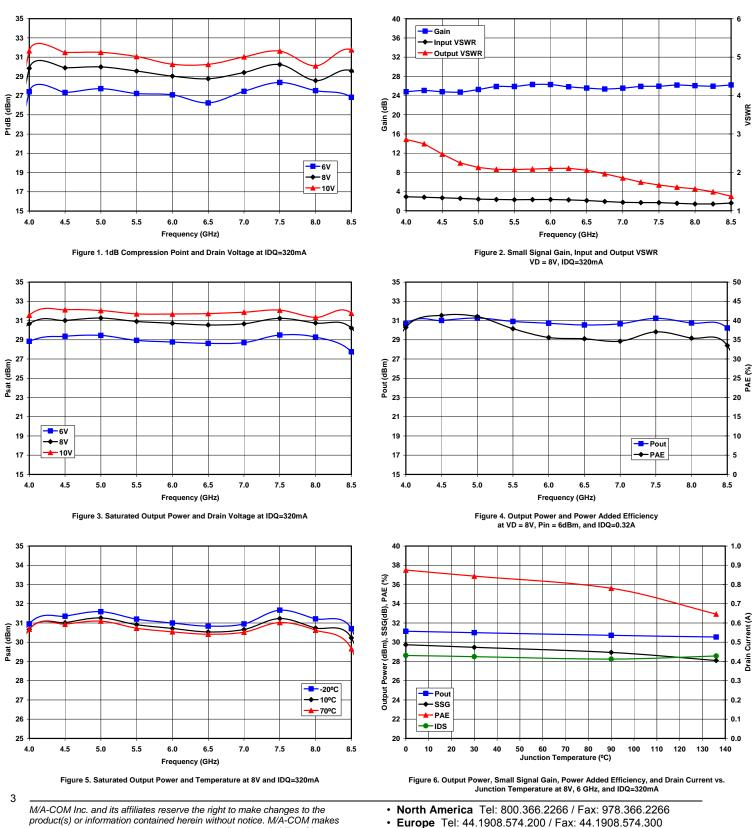
<sup>•</sup> North America Tel: 800.366.2266 / Fax: 978.366.2266





# Amplifier, Power, 1.2W 4.0-8.5 GHz

#### MAAPGM0073-DIE 903275 A Preliminary Datasheet



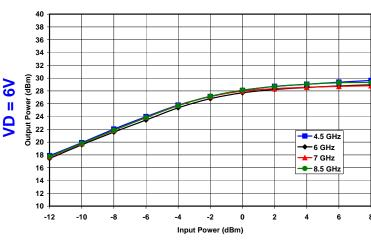
product(s) or information contained herein without notice. M/A-COM makes no warranty, representation or guarantee regarding the suitability of its products for any particular purpose, nor does M/A-COM assume any liability whatsoever arising out of the use or application of any product(s) or information.

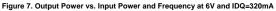


# Amplifier, Power, 1.2W 4.0-8.5 GHz



#### MAAPGM0073-DIE 903275 A Preliminary Datasheet





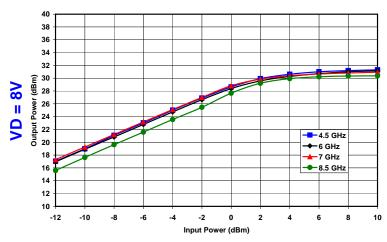


Figure 9. Output Power vs. Input Power and Frequency at 8V and IDQ=320mA

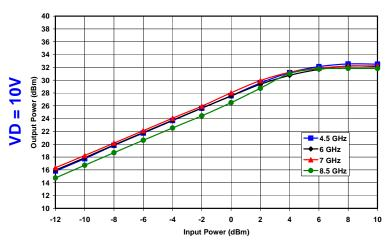


Figure 11. Output Power vs. Input Power and Frequency at 10V and IDQ=320mA

M/A-COM Inc. and its affiliates reserve the right to make changes to the product(s) or information contained herein without notice. M/A-COM makes no warranty, representation or guarantee regarding the suitability of its products for any particular purpose, nor does M/A-COM assume any liability whatsoever arising out of the use or application of any product(s) or information.

4

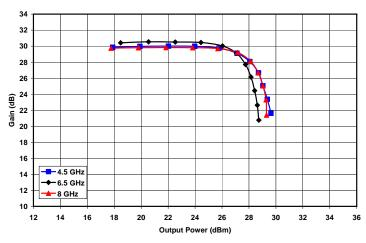


Figure 8. Gain vs. Output Power and Frequency at 6V and IDQ=320mA

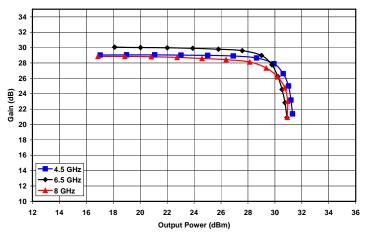
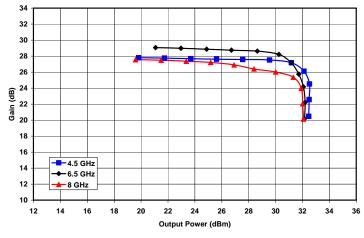


Figure 10. Gain vs. Output Power and Frequency at 8V and IDQ=320mA





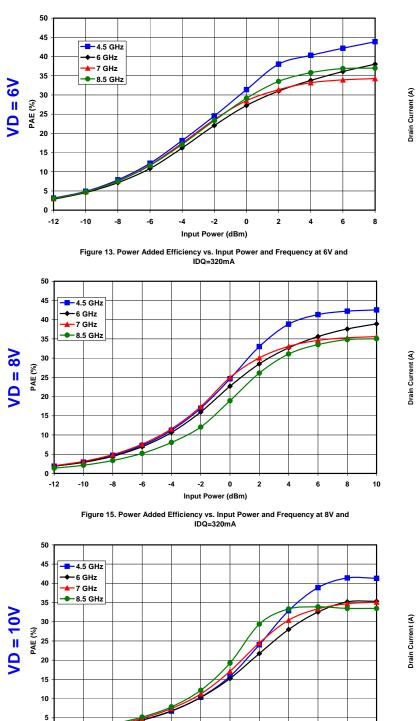
- North America Tel: 800.366.2266 / Fax: 978.366.2266
- Europe Tel: 44.1908.574.200 / Fax: 44.1908.574.300
- Asia/Pacific Tel: 81.44.844.8296 / Fax: 81.44.844.8298



## Amplifier, Power, 1.2W 4.0-8.5 GHz



#### MAAPGM0073-DIE 903275 A **Preliminary Datasheet**



0 -12 -10 -8 -6 -2 0 2 4 6 8 10 -4 Input Power (dBm)

Figure 17. Power Added Efficiency vs. Input Power and Frequency at 10V and IDQ=320mA

5

M/A-COM Inc. and its affiliates reserve the right to make changes to the product(s) or information contained herein without notice. M/A-COM makes no warranty, representation or guarantee regarding the suitability of its products for any particular purpose, nor does M/A-COM assume any liability whatsoever arising out of the use or application of any product(s) or information.

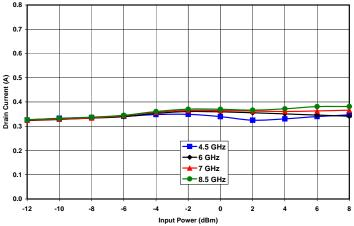
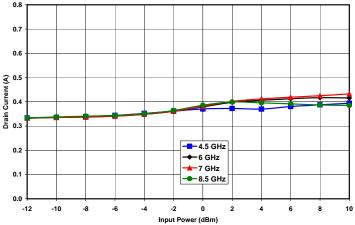


Figure 14. Drain Current vs. Input Power and Frequency at 6V and IDQ=320mA





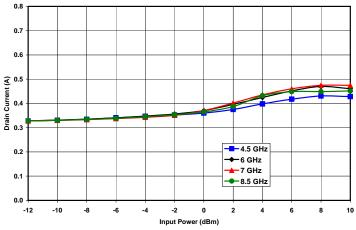


Figure 18. Drain Current vs. Input Power and Frequency at 10V and IDQ=320mA

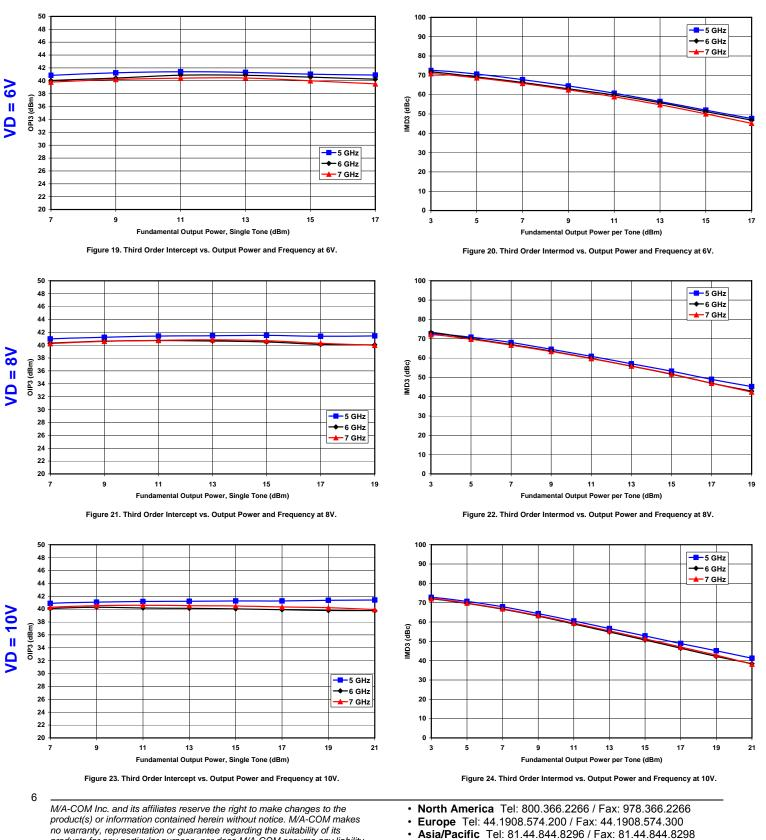
- North America Tel: 800.366.2266 / Fax: 978.366.2266
- Europe Tel: 44.1908.574.200 / Fax: 44.1908.574.300 •
- Asia/Pacific Tel: 81.44.844.8296 / Fax: 81.44.844.8298



# Amplifier, Power, 1.2W 4.0-8.5 GHz



#### MAAPGM0073-DIE 903275 A Preliminary Datasheet



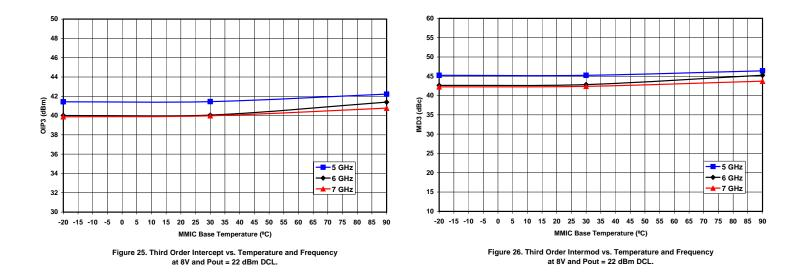
products for any particular purpose, nor does M/A-COM assume any liability whatsoever arising out of the use or application of any product(s) or vis



# Amplifier, Power, 1.2W 4.0-8.5 GHz

MACOM

MAAPGM0073-DIE 903275 A Preliminary Datasheet



M/A-COM Inc. and its affiliates reserve the right to make changes to the product(s) or information contained herein without notice. M/A-COM makes no warranty, representation or guarantee regarding the suitability of its products for any particular purpose, nor does M/A-COM assume any liability whatsoever arising out of the use or application of any product(s) or information.

7

• North America Tel: 800.366.2266 / Fax: 978.366.2266

- Europe Tel: 44.1908.574.200 / Fax: 44.1908.574.300
- Asia/Pacific Tel: 81.44.844.8296 / Fax: 81.44.844.8298

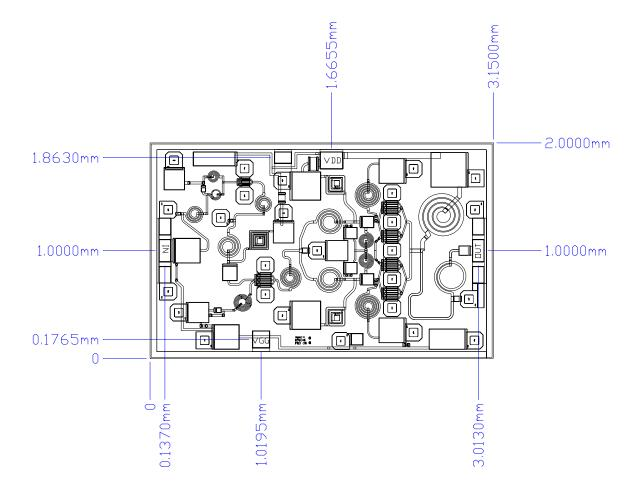


MACOM

Amplifier, Power, 1.2W 4.0-8.5 GHz

## **Mechanical Information**

Chip Size: 2.000 x 3.150 x 0.075 mm (78 x 124 x 3 mils)



Chip edge to bond pad dimensions are shown to the center of the bond pad.

#### Figure 27. Die Layout

## **Bond Pad Dimensions**

Pad	Size (μm)	Size (mils)
RF In and Out	100 x 200	4 x 8
DC Drain Supply Voltage VDD	200 x 150	8 x 6
DC Gate Supply Voltage VGG	150 x 150	6 x 6

M/A-COM Inc. and its affiliates reserve the right to make changes to the product(s) or information contained herein without notice. M/A-COM makes no warranty, representation or guarantee regarding the suitability of its products for any particular purpose, nor does M/A-COM assume any liability whatsoever arising out of the use or application of any product(s) or information. • North America Tel: 800.366.2266 / Fax: 978.366.2266

• Europe Tel: 44.1908.574.200 / Fax: 44.1908.574.300

• Asia/Pacific Tel: 81.44.844.8296 / Fax: 81.44.844.8298

Visit www.macom.com for additional data sheets and product information.

MAAPGM0073-DIE 903275 A Preliminary Datasheet

<sup>8</sup> 

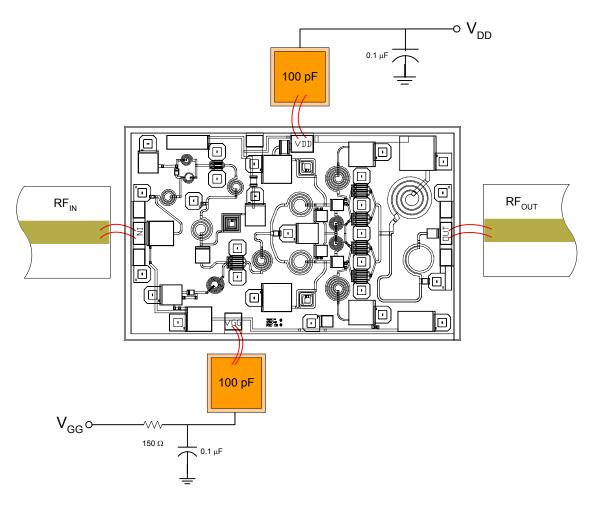
tyco

Electronics

MACOM

Amplifier, Power, 1.2W 4.0-8.5 GHz MAAPGM0073-DIE 903275 A Preliminary Datasheet

# Assembly and Bonding Diagram



#### Figure 28. Recommended operational configuration. Wire bond as

### **Assembly Instructions:**

Die attach: Use AuSn (80/20) 1 mil. preform solder. Limit time @ 300 °C to less than 5 minutes.

**Wirebonding:** Bond @ 160 °C using standard ball or thermal compression wedge bond techniques. For DC pad connections, use either ball or wedge bonds. For best RF performance, use wedge bonds of shortest length, although ball bonds are also acceptable.

Biasing Note: Must apply negative bias to  $V_{\text{GG}}$  before applying positive bias to  $V_{\text{DD}}$  to prevent damage to amplifier.

9

M/A-COM Inc. and its affiliates reserve the right to make changes to the product(s) or information contained herein without notice. M/A-COM makes no warranty, representation or guarantee regarding the suitability of its products for any particular purpose, nor does M/A-COM assume any liability whatsoever arising out of the use or application of any product(s) or information.

<sup>•</sup> North America Tel: 800.366.2266 / Fax: 978.366.2266

<sup>•</sup> Europe Tel: 44.1908.574.200 / Fax: 44.1908.574.300

<sup>•</sup> Asia/Pacific Tel: 81.44.844.8296 / Fax: 81.44.844.8298