

RoHS Compliant



MASWSS0136 V2

GaAs SPDT Switch DC - 3.0 GHz

Features

- Low Insertion Loss: 0.4 dB @ 2.4 GHz
 Moderate Isolation: 27 dB @ 2.4 GHz
- Low Power Consumption: 5 μA @ +3.0 V
- Lead-Free SC-70 (SOT-363) Package
- 100% Matte Tin Plating over Copper
- Halogen-Free "Green" Mold Compound
- RoHS* Compliant and 260°C Reflow Compatible

Description

M/A-COM's MASWSS0136 is a GaAs PHEMT MMIC SPDT switch in a lead-free SC-70 (SOT-363) surface mount plastic package. The MASWSS0136 is ideally suited for applications where very small size and low cost are required.

Typical applications are transmit / receive (Tx / Rx) switching in linear systems such as WLAN 802.11b/g. Other applications include 1.9 GHz and 2.4 GHz DECT and linear systems operating up to 3.0 GHz.

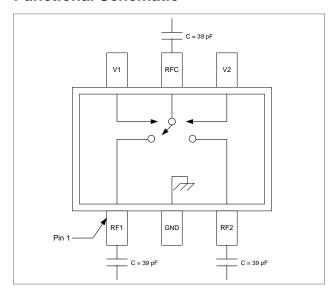
The MASWSS0136 is fabricated using a 0.5 micron gate length GaAs PHEMT process. The process features full passivation for performance and reliability.

Ordering Information¹

Part Number	Package	
MASWSS0136	Bulk packaging	
MASWSS0136TR-3000	3000 piece reel	
MASWSS0136SMB	Sample Board	

1. Reference Application Note M513 for reel size information.

Functional Schematic



Pin Configuration

Pin No.	Pin Name	Description	
1	RF1	RF Port 1	
2	GND	Ground	
3	RF2	RF Port 2	
4	V2	Control 2	
5	RFC	RF Input	
6	V1	Control 1	

Absolute Maximum Ratings ^{2,3}

Parameter	Absolute Maximum	
Input Power (0.5 - 3.0 GHz) 3 V Control	+30 dBm	
Voltage	-8.5 V <u><</u> Vc <u><</u> +8.5 V	
Operating Temperature	-40°C to +85°C	
Storage Temperature	-65°C to +150°C	

- 2. Exceeding any one or combination of these limits may cause permanent damage to this device.
- M/A-COM does not recommend sustained operation near these survivability limits.

^{*} Restrictions on Hazardous Substances, European Union Directive 2002/95/EC.

North America Tel: 800.366.2266 / Fax: 978.366.2266

[•] Europe Tel: 44.1908.574.200 / Fax: 44.1908.574.300

Asia/Pacific Tel: 81.44.844.8296 / Fax: 81.44.844.8298



RoHS Compliant



MASWSS0136 V2

GaAs SPDT Switch DC - 3.0 GHz

Electrical Specifications: $T_A = 25$ °C, $V_C = 0$ V / 3 V, $Z_0 = 50$ Ω

Parameter	Test Conditions	Units	Min.	Тур.	Max.
Insertion Loss ⁵	1.0 GHz 2.4 GHz	dB dB	_	0.3 0.4	— 0.5
Isolation	1.0 GHz 2.4 GHz	dB dB	 25	24 27	_
VSWR	0.05 - 3.0 GHz	Ratio	_	1.2:1	_
IP2	Two Tone, +5 dBm / Tone, 5 MHz Spacing 2.4 GHz		_	80	_
IP3	Two Tone, +5 dBm / Tone, 5 MHz Spacing 2.4 GHz dBm		_	48	_
Linear Pout	2.5 GHz, OFDM, QAM-64,54Mbps, EVM=2.5% 3.0 V 3.3 V 5.0 V	dBm dBm dBm		22.5 24.0 28.5	
P1dB	_	dBm	_	28	_
Trise, Tfall	10% to 90% RF and 90% to 10% RF	nS	_	35	_
Ton, Toff	50% control to 90% RF, 50% control to 10% RF	nS	_	40	_
Transients	_	mV	_	10	_
Current	V _C = 3.0 V	μA	_	5	10

^{4.} For positive voltage control, external DC blocking capacitors are required on all RF ports.

Truth Table 6,7

Control V1	Control V2	RFC-RF1	RFC-RF2
0	1	On	Off
1	0	Off	On

Differential voltage, V (state 1) - V (state 0), must be +2.3 V minimum and must not exceed 8.5 V.

Qualification

Qualified to M/A-COM specification REL-201, Process Flow –2.

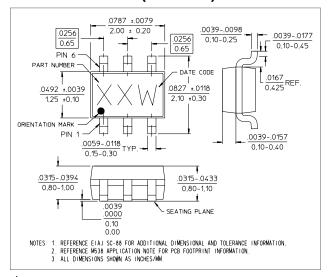
Handling Procedures

The following precautions should be observed to avoid damage:

Static Sensitivity

Gallium Arsenide Integrated Circuits are sensitive to electrostatic discharge (ESD) and can be damaged by static electricity. Proper ESD control techniques should be used when handling these devices.

Lead-Free SC-70 (SOT-363)[†]



[†] Reference Application Note M538 for lead-free solder reflow recommendations.

Meets JEDEC moisture sensitivity level 1 requirements.

^{5.} Insertion Loss can be optimized by varying the DC blocking capacitor value, e.g. 1000 pF for 100 MHz - 1.0 GHz, 39 pF for 0.5 - 3.0 GHz.

^{7.} $0 = 0 \text{ V} \pm 0.2 \text{ V}$, 1 = +2.5 V to 5.0 V

COM makes
• Europe Tel:
ity of its
• Asia/Pacific

[•] North America Tel: 800.366.2266 / Fax: 978.366.2266

[•] Europe Tel: 44.1908.574.200 / Fax: 44.1908.574.300

Asia/Pacific Tel: 81.44.844.8296 / Fax: 81.44.844.8298



RoHS Compliant

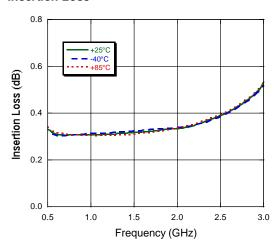


MASWSS0136 V2

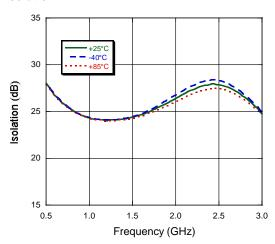
GaAs SPDT Switch DC - 3.0 GHz

Typical Performance Curves

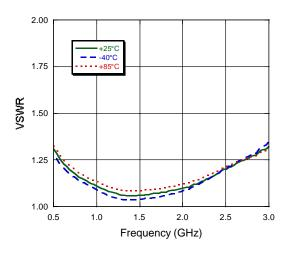
Insertion Loss



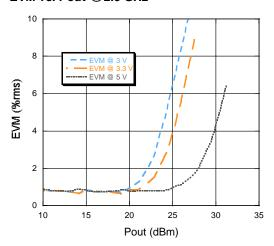
Isolation



VSWR



EVM vs. Pout @ 2.5 GHz



[•] Europe Tel: 44.1908.574.200 / Fax: 44.1908.574.300

Asia/Pacific Tel: 81.44.844.8296 / Fax: 81.44.844.8298