



## 1.5A SINGLE-PHASE BRIDGE RECTIFIER

#### **Features**

- **Diffused Junction**
- Low Forward Voltage Drop
- **High Current Capability**
- High Reliability
- High Surge Current Capability
- Ideal for Printed Circuit Boards
- Recognized File # E157705

# **Mechanical Data**

Case: WOB, Molded Plastic

Terminals: Plated Leads Solderable per

MIL-STD-202, Method 208

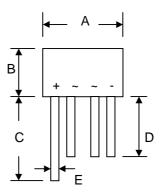
Polarity: As Marked on Body

Weight: 1.1 grams (approx.)

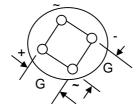
Mounting Position: Any

Marking: Type Number

Lead Free: For RoHS / Lead Free Version, Add "-LF" Suffix to Part Number, See Page 4



WOB					
Dim	Min	Max			
Α	8.60	9.10			
В	5.0	5.50			
С	27.9	_			
D	25.4	_			
E	0.71	0.81			
G	4.60	5.60			
All Dimensions in mm					

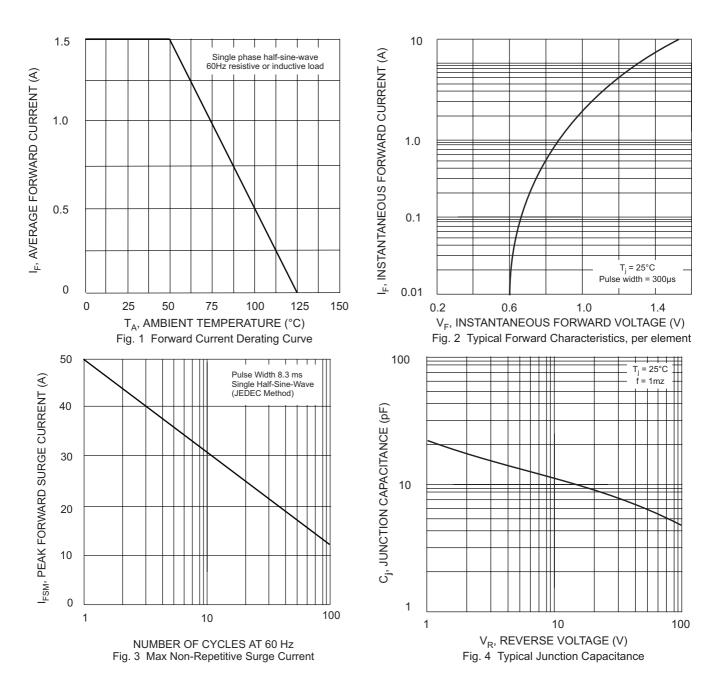


<b>Maximum Ratings and Electrical Characteristics</b>	@T <sub>A</sub> =25°C unless otherwise specified
---	--

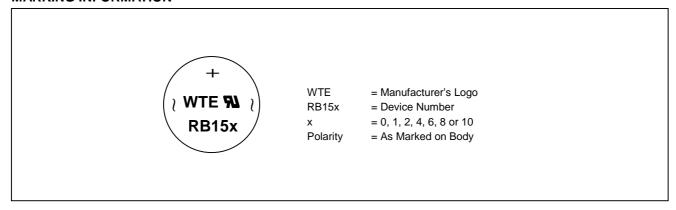
Single Phase, half wave, 60Hz, resistive or inductive load. For capacitive load, derate current by 20%.

Characteristic	Symbol	RB150	RB151	RB152	RB154	RB156	RB158	RB1510	Unit
Peak Repetitive Reverse Voltage Working Peak Reverse Voltage DC Blocking Voltage	Vrrm Vrwm Vr	50	100	200	400	600	800	1000	V
RMS Reverse Voltage	VR(RMS)	35	70	140	280	420	560	700	<b>V</b>
Average Rectified Output Current @T <sub>A</sub> = 50°C (Note 1)	lo	1.5				Α			
Non-Repetitive Peak Forward Surge Current 8.3ms Single half sine-wave superimposed on rated load (JEDEC Method)	IFSM	50					Α		
Forward Voltage (per element) @I <sub>F</sub> = 1.5A					1.0				V
Peak Reverse Current $@T_A = 25^{\circ}C$ At Rated DC Blocking Voltage $@T_A = 100^{\circ}C$	IRM	5.0 500			μΑ				
Operating Temperature Range		-55 to +125					°C		
Storage Temperature Range	Тѕтс	-55 to +150					°C		

Note: 1. Leads maintained at ambient temperature at a distance of 9.5mm from the case.



## **MARKING INFORMATION**



## **PACKAGING INFORMATION**

### **BULK**

	Inner Box Size L x W x H (mm)	Quantity (PCS)	Carton Size L x W x H (mm)	Quantity (PCS)	Approx. Gross Weight (KG)
Ī	260 x 190 x 80	1,000	400 x 273 x 415	10,000	14.0

Note: 1. Paper box, white or brown color.

#### **ORDERING INFORMATION**

Product No.	Package Type	Shipping Quantity
RB150	Round Bridge	1000 Units/Box
RB151	Round Bridge	1000 Units/Box
RB152	Round Bridge	1000 Units/Box
RB154	Round Bridge	1000 Units/Box
RB156	Round Bridge	1000 Units/Box
RB158	Round Bridge	1000 Units/Box
RB1510	Round Bridge	1000 Units/Box

- Shipping quantity given is for minimum packing quantity only. For minimum order quantity, please consult the Sales Department.
- To order Lead Free version (with Lead Free finish), add "-LF" suffix to part number above. For example, RB150-LF.

Won-Top Electronics Co., Ltd (WTE) has checked all information carefully and believes it to be correct and accurate. However, WTE cannot assume any responsibility for inaccuracies. Furthermore, this information does not give the purchaser of semiconductor devices any license under patent rights to manufacturer. WTE reserves the right to change any or all information herein without further notice.

**WARNING**: DO NOT USE IN LIFE SUPPORT EQUIPMENT. WTE power semiconductor products are not authorized for use as critical components in life support devices or systems without the express written approval.

Won-Top Electronics Co., Ltd.

No. 44 Yu Kang North 3rd Road, Chine Chen Dist., Kaohsiung, Taiwan

**Phone:** 886-7-822-5408 or 886-7-822-5410

Fax: 886-7-822-5417 Email: sales@wontop.com Internet: http://www.wontop.com

We power your everyday.