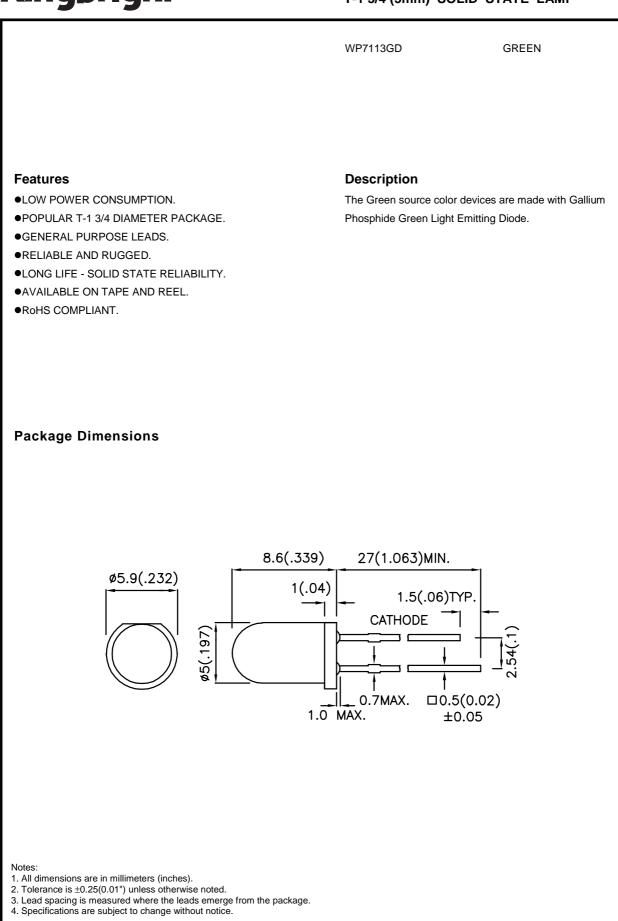
#### T-1 3/4 (5mm) SOLID STATE LAMP



REV NO: V.2 CHECKED: Allen Liu DATE: APR/19/2005 DRAWN: Y.W.WANG PAGE: 1 OF 4 ERP:1101005001

Selection Guide							
Part No.	Dice	Lens Type	lv (mcd) @ 10mA		Viewing Angle		
			Min.	Тур.	201/2		
WP7113GD	GREEN (InGaAIP)	GREEN DIFFUSED	5	20	30°		

Note:

1.  $\theta$ 1/2 is the angle from optical centerline where the luminous intensity is 1/2 the optical centerline value.

#### Electrical / Optical Characteristics at TA=25°C

Symbol	Parameter	Device	Тур.	Max.	Units	Test Conditions
λpeak	Peak Wavelength	Green	565		nm	IF=20mA
λD	Dominant Wavelength	Green	568		nm	IF=20mA
Δλ1/2	Spectral Line Half-width	Green	30		nm	IF=20mA
С	Capacitance	Green	15		pF	VF=0V;f=1MHz
Vf	Forward Voltage	Green	2.2	2.5	V	IF=20mA
IR	Reverse Current	Green		10	uA	VR = 5V

#### Absolute Maximum Ratings at TA=25°C

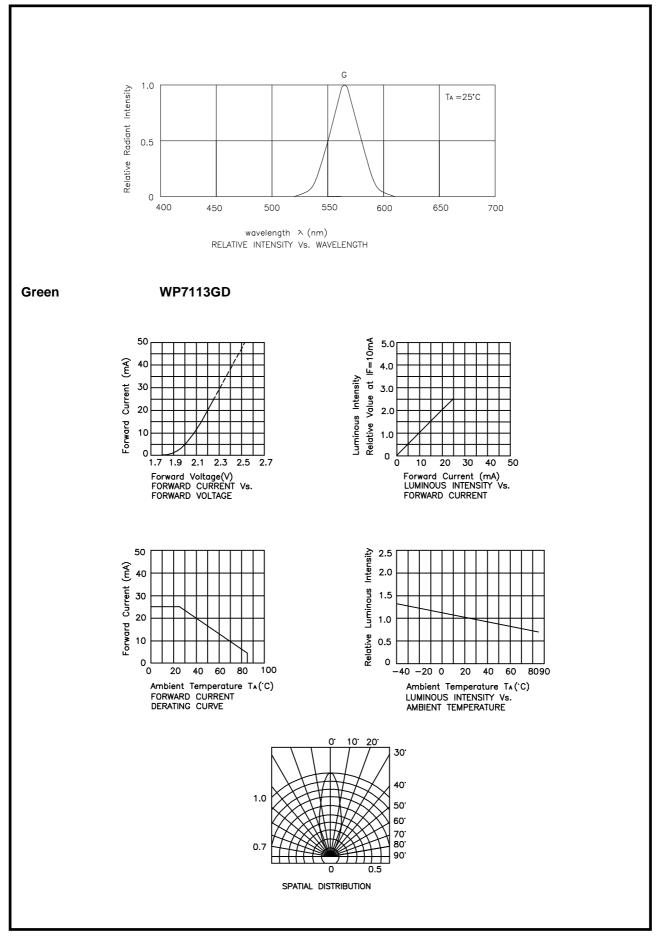
Parameter	Green	Units	
Power dissipation	105	mW	
DC Forward Current	25	mA	
Peak Forward Current [1]	140	mA	
Reverse Voltage	5	V	
Operating/Storage Temperature	rature -40°C To +85°C		
Lead Solder Temperature [2]	260°C For 3 Seconds		
Lead Solder Temperature [3]	260°C For 5 Seconds		

Notes:

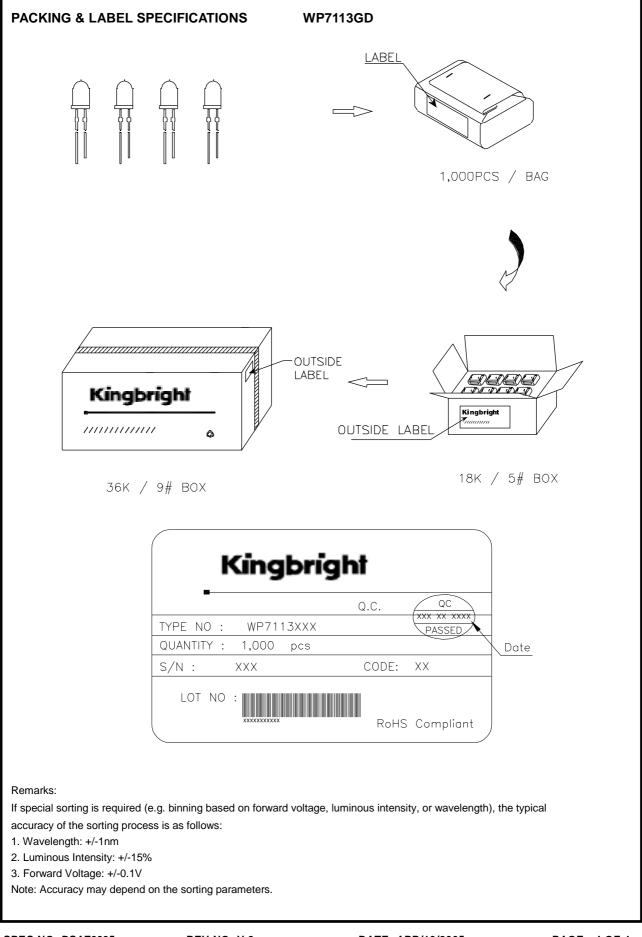
1. 1/10 Duty Cycle, 0.1ms Pulse Width.

2. 2mm below package base.

3. 5mm below package base.



SPEC NO: DSAE9335 APPROVED: J. Lu REV NO: V.2 CHECKED: Allen Liu DATE: APR/19/2005 DRAWN: Y.W.WANG PAGE: 3 OF 4 ERP:1101005001



REV NO: V.2 CHECKED: Allen Liu DATE: APR/19/2005 DRAWN: Y.W.WANG PAGE: 4 OF 4 ERP:1101005001