SPECIFICATIONS FOR NICHIA CHIP TYPE **RED** LED

$\mathsf{MODEL}: NESR505DT$

NICHIA CORPORATION

1.SPECIFICATIONS

(1) Absolute Maximum Ratings

1) Absolute Maximum Ratings			(Ta=25°C)
Item	Symbol	Absolute Maximum Rating	Unit
Forward Current	IF	40	mA
Pulse Forward Current	IFP	160	mA
Allowable Reverse Current	Ir	85	mA
Power Dissipation	PD	100	mW
Operating Temperature	Topr	-40 ~ +100	°C
Storage Temperature	Tstg	-40 ~ +100	°C
Soldering Temperature	Tsld	Reflow Soldering : 260°C	for 10sec.
		Hand Soldering : 350°C	for 3sec.

IFP Conditions : Pulse Width ≤ 10 msec. and Duty $\leq 1/10$

(2	(2) Initial Electrical/Optical Characteristics (Ta=25°C)								
	Item	Symbol	Condition	Тур.	Max.	Unit			
	Forward Voltage		VF	IF=20[mA]	(2.1)	2.5	V		
	Luminous Intensity		Iv	IF=20[mA]	(170)	-	mcd		
	Chromaticity Coordinate *		-	IF=20[mA]	0.704	-	-		
			-	IF=20[mA]	0.295	-	-		

* Please refer to CIE 1931 chromaticity diagram.

(3	(3) Ranking $(Ta=25^{\circ}C)$								
	Item		Symbol	Condition	Min.	Max.	Unit		
		Rank Q	Iv	IF=20[mA]	180	250	mcd		
	Luminous Intensity	Rank P	Iv	IF=20[mA]	125	180	mcd		
		Rank O	Iv	IF=20[mA]	90	125	mcd		

* Luminous Intensity Measurement allowance is $\pm 10\%$

Color Rank			(IF=20mA,Ta=25°C)		
		Rank R			
	Х	0.67	0.67	0.73	0.73
	у	0.27	0.33	0.33	0.27

* Color Coordinates Measurement allowance is ± 0.01 .

* Basically, a shipment shall consist of the LEDs of a combination of the above ranks. The percentage of each rank in the shipment shall be determined by Nichia.

2. INITIAL OPTICAL/ELECTRICAL CHARACTERISTICS Please refer to "CHARACTERISTICS" on the following pages.

3.OUTLINE DIMENSIONS AND MATERIALS

Please refer to "OUTLINE DIMENSIONS" on the following page.

Material as follows ;	Package	:	Heat-Resistant Polymer
	Encapsulating Resin	:	Silicone Resin (with Diffused)
	Electrodes	:	Ag Plating Copper Alloy

4.PACKAGING

 \cdot The LEDs are packed in cardboard boxes after taping.

Please refer to "TAPING DIMENSIONS" and "PACKING "on the following pages.

The label on the minimum packing unit shows ; Part Number, Lot Number, Ranking, Quantity

 \cdot In order to protect the LEDs from mechanical shock, we pack them in cardboard boxes for transportation.

- The LEDs may be damaged if the boxes are dropped or receive a strong impact against them, so precautions must be taken to prevent any damage.
- \cdot The boxes are not water resistant and therefore must be kept away from water and moisture.
- · When the LEDs are transported, we recommend that you use the same packing method as Nichia.

5.LOT NUMBER

The first six digits number shows lot number.

The lot number is composed of the following characters;

 $\blacksquare \land \cdot \times \times \times \times \square \bigcirc$

- - Year (7 for 2007, 8 for 2008)
- \Box Month (1 for Jan., 9 for Sep., A for Oct., B for Nov.)

 $\times \times \times \times$ - Nichia's Product Number

- \triangle Ranking by Color Coordinates
- Ranking by Luminous Intensity

6.RELIABILITY (1) TEST ITEMS AND RESULTS

, 	Standard			Number of
Test Item	Test Method	Test Conditions	Note	Damaged
Resistance to	JEITA ED-4701	Tsld=260°C, 10sec.	2 times	0/22
Soldering Heat	300 301	(Pre treatment 30°C,70%,168hrs.)		
(Reflow Soldering)				
Solderability	JEITA ED-4701	Tsld= $215 \pm 5^{\circ}$ C, 3sec.	1 time	0/22
(Reflow Soldering)	300 303	(using flux, Lead Solder)	over 95%	
Thermal Shock	JEITA ED-4701	-40°C ~ 100°C	100 cycles	0/100
	300 307	1min. (10sec.) 1min. (Pre treatment 30°C,70%,168hrs.)		
Temperature Cycle	JEITA ED-4701	$-40^{\circ}\text{C} \sim 25^{\circ}\text{C} \sim 100^{\circ}\text{C} \sim 25^{\circ}\text{C}$	100 cycles	0/100
	100 105	30min. 5min. 30min. 5min.		
Moisture Resistance Cyclic	JEITA ED-4701	25°C ~ 65°C ~ -10°C	10 cycles	0/100
-	200 203	90%RH 24hrs./1cycle		
High Temperature Storage	JEITA ED-4701	Ta=100°C	1000 hrs.	0/100
	200 201			
Temperature Humidity	JEITA ED-4701	Ta=60°C, RH=90%	1000 hrs.	0/100
Storage	100 103			
Low Temperature Storage	JEITA ED-4701	Ta=-40°C	1000 hrs.	0/100
	200 202			
Steady State Operating Life ★★		Ta=25°C, IF=40mA	1000 hrs.	0/100
Steady State Operating Life of High Temperature **		Ta=85°C, IF=30mA	1000 hrs.	0/100
Steady State Operating Life		60°C, RH=90%, IF=20mA	1000 hrs.	0/100
of High Humidity Heat **				
Steady State Operating Life		Ta=-40°C, IF=20mA	1000 hrs.	0/100
of Low Temperature **				
Permanence of Marking	JEITA ED-4701	Solvent : Isopropyl Alcohol	1 time	0/22
	500 501	Solvent Temperature : 20 ~ 25°C		
		Dipping Time : 5 min.		
Vibration	JEITA ED-4701	100 ~ 2000 ~ 100Hz Sweep 4min.	48min.	0/10
	400 403	200m/s ²		
		3directions, 4cycles		
Drop		75cm	3 times	0/10
Electrostatic Discharge	JEITA ED-4701	R=1.5kΩ, C=100pF	3 times	0/22
	300 304	Test Voltage=2kV	Negative/Positive	

(2) CRITERIA FOR JUDGING DAMAGE

			Criteria for Judgement	
Item	Symbol	Test Conditions	Min.	Max.
Forward Voltage	VF	IF=20mA	-	U.S.L.*)× 1.1
Luminous Intensity Condition 1	Iv	IF=20mA	L.S.L.**)× 0.7	-
Luminous Intensity Condition 2 **	Iv	IF=20mA	L.S.L.**)× 0.5	-

** These test items are judged by the criteria of Luminous Intensity Condition 2.

7.CAUTIONS

(1) Moisture Proof Package

• When moisture is absorbed into the SMT package it may vaporize and expand during soldering. There is a possibility that this can cause exfoliation of the contacts and damage to the optical characteristics of the LEDs. For this reason, the moisture proof package is used to keep moisture to a minimum in the package.

• The moisture proof package is made of an aluminum moisture proof bag. A package of a moisture absorbent material (silica gel) is inserted into the aluminum moisture proof bag. The silica gel changes its color from blue to pink as it absorbs moisture.

(2) Storage

· Storage Conditions

Before opening the package :

The LEDs should be kept at 30°C or less and 90%RH or less. The LEDs should be used within a year. When storing the LEDs, moisture proof packaging with absorbent material (silica gel) is recommended.

After opening the package :

The LEDs should be kept at 30°C or less and 70%RH or less. The LEDs should be soldered within 168 hours (7days) after opening the package. If unused LEDs remain, they should be stored in moisture proof packages, such as sealed containers with packages of moisture absorbent material (silica gel). It is also recommended to return the LEDs to the original moisture proof bag again.

• If the moisture absorbent material (silica gel) has faded away or the LEDs have exceeded the storage time, baking treatment should be performed using the following conditions.

Baking treatment : more than 24 hours at $65 \pm 5^{\circ}C$

- This product has silver plated metal parts that are inside and/or outside the package body. The silver plating becomes tarnished when being exposed to an environment which contains corrosive gases. Any LED with tarnished leads may lead to poor solderability and deterioration of optical characteristics. Please do not expose the LEDs to corrosive atmosphere during storage.
- After assembly and during use, silver plating can be affected by the corrosive gases emitted by components and materials in close proximity of the LEDs within an end product, and the gases entering into the product from the external atmosphere. The above should be taken into consideration when designing.
- Please avoid rapid transitions in ambient temperature, especially in high humidity environments where condensation can occur.

(3) Heat Generation

- Thermal design of the end product is of paramount importance. Please consider the heat generation of the LED when making the system design. The coefficient of temperature increase per input electric power is affected by the thermal resistance of the circuit board and density of LED placement on the board, as well as other components. It is necessary to avoid intense heat generation and operate within the maximum ratings given in this specification.
- The operating current should be decided after considering the ambient maximum temperature of LEDs.

(4) Soldering Conditions

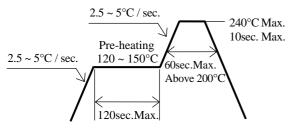
The LEDs can be soldered in place using the reflow soldering method. Nichia cannot make a guarantee on the LEDs after they have been assembled using the dip soldering method.
Recommended soldering conditions

	Reflow Solderin	Hand Soldering			
	Lead Solder	Lead-free Solder			
Pre-heat	120 ~ 150°C	180 ~ 200°C	Temperature	350°C Max.	
Pre-heat time	120 sec. Max.	120 sec. Max.	Soldering time	3 sec. Max.	
Peak	240°C Max.	260°C Max.		(one time only)	
temperature					
Soldering time	10 sec. Max.	10 sec. Max.			
Condition	refer to	refer to			
	Temperature - profile ①.	Temperature - profile 2.			
		$(N_2 reflow is recommended.)$			

* Although the recommended soldering conditions are specified in the above table, reflow or hand soldering at the lowest possible temperature is desirable for the LEDs.

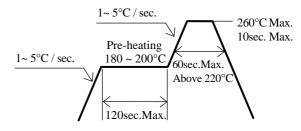
* A rapid-rate process is not recommended for cooling the LEDs down from the peak temperature.

[Temperature-profile (Surface of circuit board)] <① : Lead Solder>

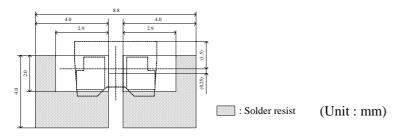


[Recommended soldering pad design]

Use the conditions shown to the under figure. <© : Lead-free Solder>



Use the following conditions shown in the figure.



• Occasionally there is a brightness decrease caused by the influence of heat or ambient atmosphere during air reflow. It is recommended that the User use the nitrogen reflow method.

- Repairing should not be done after the LEDs have been soldered. When repairing is unavoidable, a double-head soldering iron should be used. It should be confirmed beforehand whether the characteristics of the LEDs will or will not be damaged by repairing.
- \cdot Reflow soldering should not be done more than two times.
- \cdot When soldering, do not put stress on the LEDs during heating.
- \cdot After soldering, do not warp the circuit board.

(5) Cleaning

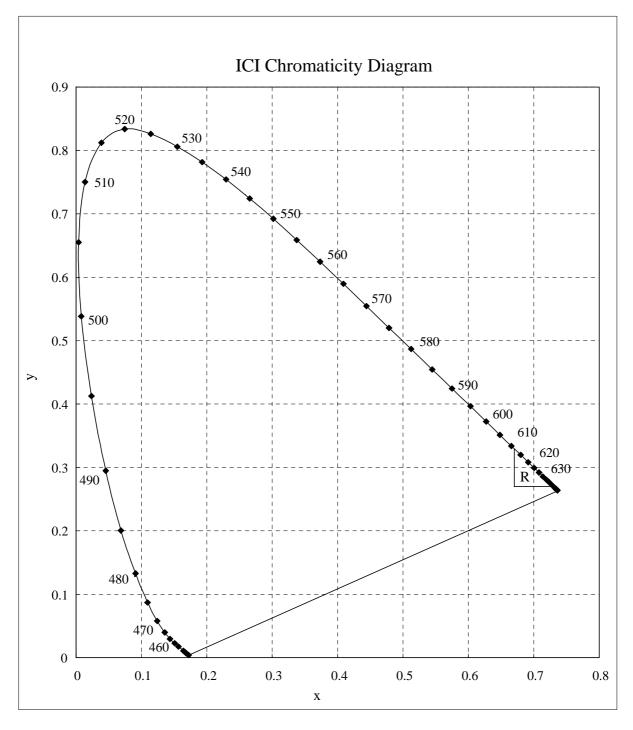
- It is recommended that isopropyl alcohol be used as a solvent for cleaning the LEDs. When using other solvents, it should be confirmed beforehand whether the solvents will dissolve the package and the resin or not. Freon solvents should not be used to clean the LEDs because of worldwide regulations.
- Do not clean the LEDs by the ultrasonic. When it is absolutely necessary, the influence of ultrasonic cleaning on the LEDs depends on factors such as ultrasonic power and the assembled condition. Before cleaning, a pre-test should be done to confirm whether any damage to the LEDs will occur.

(6) Static Electricity

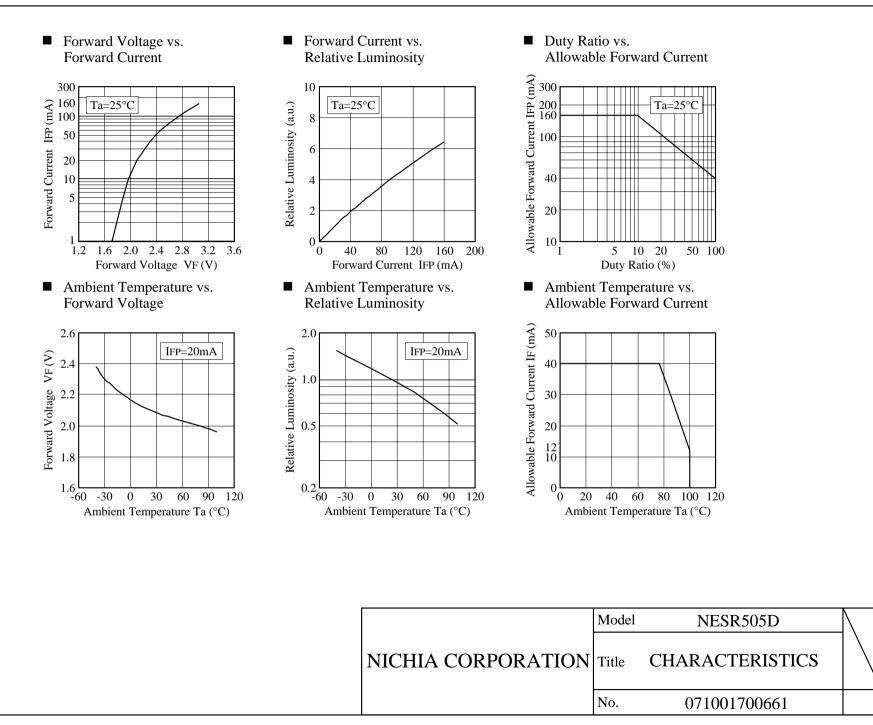
- \cdot Static electricity or surge voltage damages the LEDs.
- It is recommended that a wrist band or an anti-electrostatic glove be used when handling the LEDs.
- All devices, equipment and machinery must be properly grounded. It is recommended that precautions be taken against surge voltage to the equipment that mounts the LEDs.

(7) Others

- \cdot NESR505D complies with RoHS Directive.
- \cdot The LED light output is strong enough to injure human eyes. Precautions must be taken to prevent looking directly at the LEDs with unaided eyes for more than a few seconds.
- Flashing lights have been known to cause discomfort in people; you can prevent this by taking precautions during use. Also, people should be cautious when using equipment that has had LEDs incorporated into it.
- The LEDs described in this brochure are intended to be used for ordinary electronic equipment (such as office equipment, communications equipment, measurement instruments and household appliances). Consult Nichia's sales staff in advance for information on the applications in which exceptional quality and reliability are required, particularly when the failure or malfunction of the LEDs may directly jeopardize life or health (such as for airplanes, aerospace, submersible repeaters, nuclear reactor control systems, automobiles, traffic control equipment, life support systems and safety devices).
- User shall not reverse engineer by disassembling or analysis of the LEDs without having prior written consent from Nichia. When defective LEDs are found, the User shall inform Nichia directly before disassembling or analysis.
- \cdot The formal specifications must be exchanged and signed by both parties before large volume purchase begins.
- The appearance and specifications of the product may be modified for improvement without notice.



* Color Coordinates Measurement allowance is ± 0.01 .

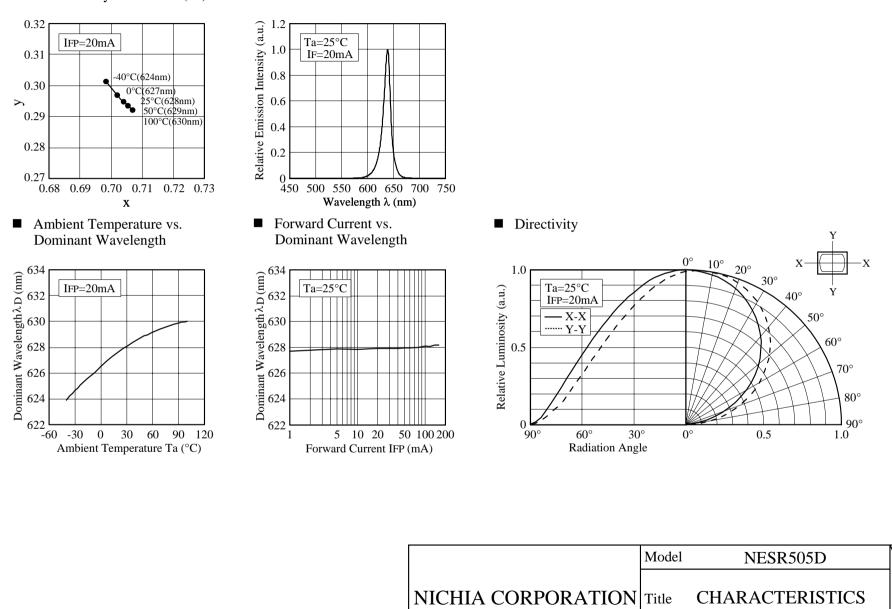


Nichia STS-DA1-0073 <Cat.No.071226>

-9-

Ambient Temperature vs.
 Chromaticity Coordinate (λD)

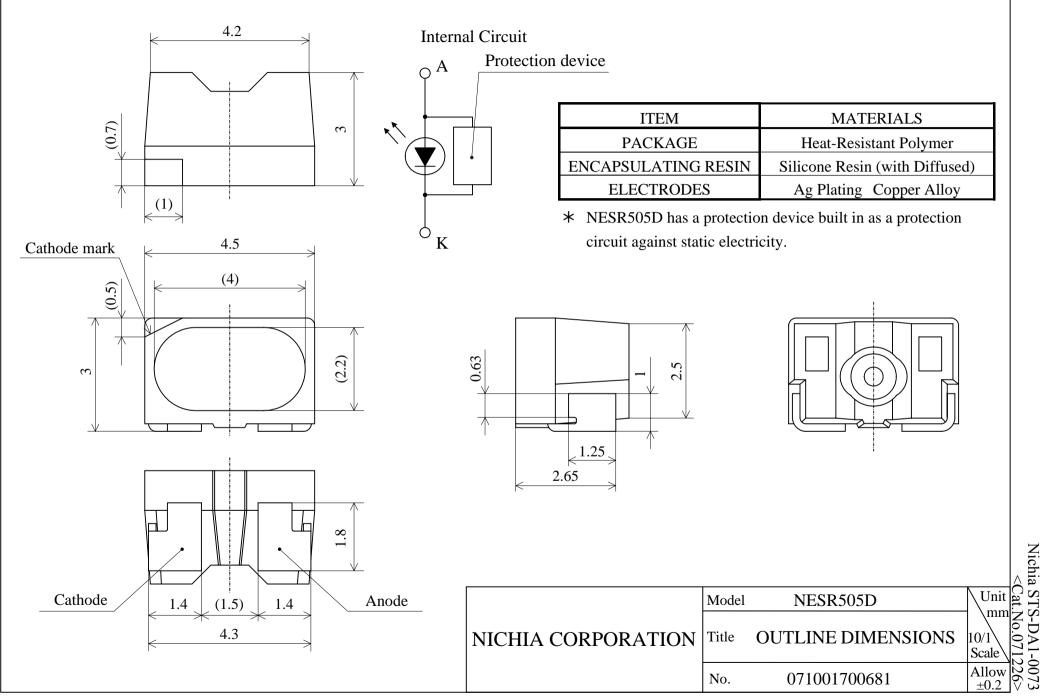
■ Spectrum

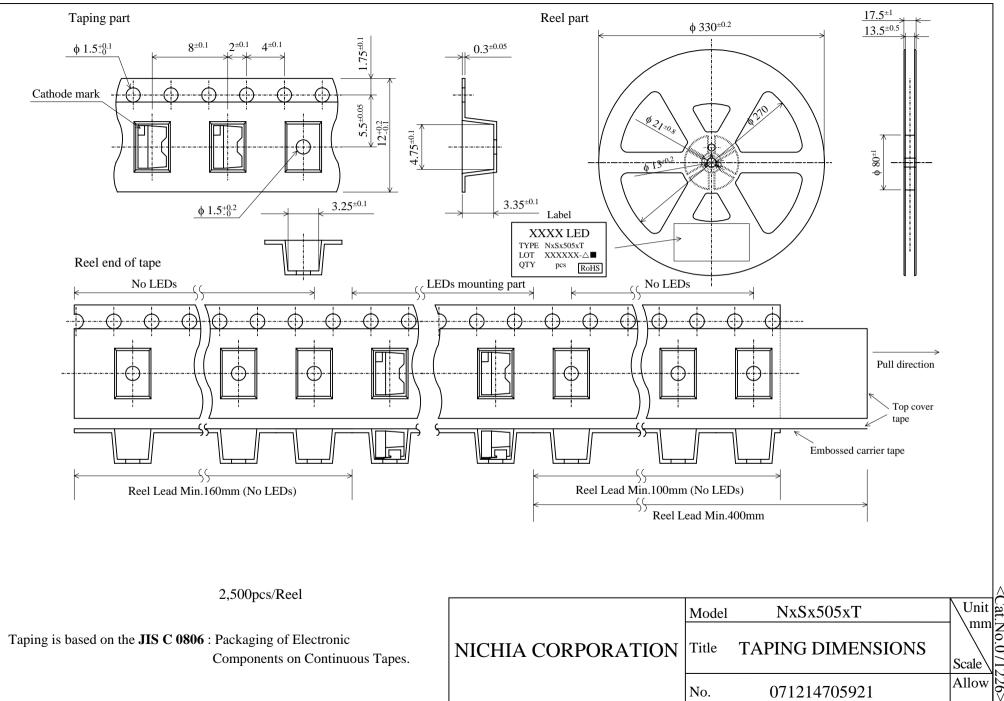


Nichia STS-DA1-0073 <Cat.No.071226>

071219706511

No.





Nichia STS-DA1-0073 <Cat.No.071226>

