



Full Size Clock Oscillators TTL Compatible



The XO-53 series oscillator is TTL compatible and features fast rise/fall times with high reliability at low cost. The metal package with pin#7 case ground acts as shielding to minimize EMI radiation.

FEATURES

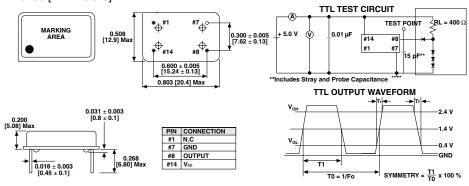
- 10TTL output load
- 14 pin fill size
- Industry standard
- Wide frequency range
- · Low cost
- · Resistance weld package
- Lead (Pb)-free terminations and RoHS compliant

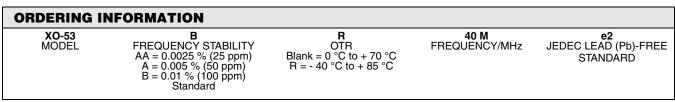
(Pb)
RoHS
COMPLIANT

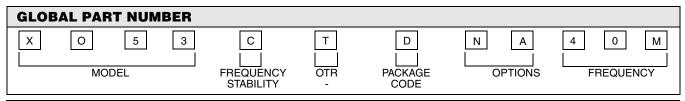
PARAMETER	SYMBOL	CONDITION	XO-53		
Frequency Range	Fo		1.0 MHz ~ 100.00 MHz		
Frequency Stability*		All Condition*	± 25 ppm, ± 50 ppm, ± 100 ppm		
Operating Temperature Range	T _{OPR}		0 °C ~ 70 °C (- 40 °C ~ + 85 °C option)		
Storage Temperature Range	T _{STG}		- 55 °C ~ + 125 °C		
Power Supply Voltage	V_{DD}		5.0 V ± 10 %		
Aging (First Year)		25 °C ± 3 °C	± 5 ppm		
Supply Current	I _{DD}	1.0 MHz to 23.999 MHz	15 mA Max		
		24.000 MHz to 69.999 MHz	30 mA Max		
		70.000 MHz to 100.000 MHz	60 mA Max		
Output Symmetry	Sym	At 1.4 V	40/60 % (45/55 % Option)		
Rise Time	T _r	0.4 V ~ 2.4 V	5 ns Max		
Fall Time	T _f	2.4 V ~ 0.4 V	5 ns Max		
Output Voltage	V _{OH}		2.4 V Min		
	V _{OL}		0.4 V Max		
Output Load	TTL Load		1 ~ 10 TTL		
Start-up Time		Ts	10 ms Max		

^{*} Include: 25 °C tolerance, operating temperature range, input voltage change, aging, load change, shock and vibration.

DIMENSIONS in inches [millimeters]







Vishay Dale

Full Size Clock Oscillators TTL Compatible



GLOBAL PART NUMBERING									
X O 5 2	C	T	E	L H	N A	4 0 M			
MODEL NUMBER	FREQUENCY STABILITY	OPERATING TEMPERATURE (OTR)	ENABLE/ DISABLE	PACKAGE CODE	OPTIONS	FREQUENCY			
XO53 = XO-53 XO54 = XO-54 XO34 = XO-543 XO52 = XO-52 XO32 = XO-523 XO56 = XO-56 XOVC = XOVC-23 XO5M = XOSM-52 XO63 = XOSM-533 XO62 = XOSM-532 XO61 = XOSM-531 XO57 = XOSM-57 XO37 = XOSM-57 XO37 = XOSM-573 XO27 = XOSM-572 XO17 = XOSM-571 XO55 = XOSM-55 XO35 = XOSM-553	C = 0.01 % (100 ppm) D = 0.005 % (50 ppm) E = 0.0025 % (25 ppm)	T = 0 °C to + 70 °C R=-40 °C to + 85 °C	F = Pin 1 Open E = Disable to Tristate	TAPE AND REEL H = RF7 BULK A = B04 (XO63, XO62, XO61) C = D06 (XO57, XO37, XO27, XO17) D = D07 (XO53, XO54, XO34, XO56, XOVC, XO55, XO35) L = D08 (XO52, XO32,	NA = No Additional Options 60 = 45/55 Symmetry Contact factory for all other options	4M = 4 MHz 40M = 40 MHz 100M = 100 MHz 12M288 = 12.288 MHz M is used as decimal place holder in frequency			
Example: XO52CTELNA	40M			XO5M)					

Document Number: 35023 Revision: 05-Mar-07



Vishay

Disclaimer

All product specifications and data are subject to change without notice.

Vishay Intertechnology, Inc., its affiliates, agents, and employees, and all persons acting on its or their behalf (collectively, "Vishay"), disclaim any and all liability for any errors, inaccuracies or incompleteness contained herein or in any other disclosure relating to any product.

Vishay disclaims any and all liability arising out of the use or application of any product described herein or of any information provided herein to the maximum extent permitted by law. The product specifications do not expand or otherwise modify Vishay's terms and conditions of purchase, including but not limited to the warranty expressed therein, which apply to these products.

No license, express or implied, by estoppel or otherwise, to any intellectual property rights is granted by this document or by any conduct of Vishay.

The products shown herein are not designed for use in medical, life-saving, or life-sustaining applications unless otherwise expressly indicated. Customers using or selling Vishay products not expressly indicated for use in such applications do so entirely at their own risk and agree to fully indemnify Vishay for any damages arising or resulting from such use or sale. Please contact authorized Vishay personnel to obtain written terms and conditions regarding products designed for such applications.

Product names and markings noted herein may be trademarks of their respective owners.

Revision: 18-Jul-08

Document Number: 91000 www.vishay.com