Regarding the change of names mentioned in the document, such as Mitsubishi Electric and Mitsubishi XX, to Renesas Technology Corp.

The semiconductor operations of Hitachi and Mitsubishi Electric were transferred to Renesas Technology Corporation on April 1st 2003. These operations include microcomputer, logic, analog and discrete devices, and memory chips other than DRAMs (flash memory, SRAMs etc.) Accordingly, although Mitsubishi Electric, Mitsubishi Electric Corporation, Mitsubishi Semiconductors, and other Mitsubishi brand names are mentioned in the document, these names have in fact all been changed to Renesas Technology Corp. Thank you for your understanding. Except for our corporate trademark, logo and corporate statement, no changes whatsoever have been made to the contents of the document, and these changes do not constitute any alteration to the contents of the document itself.

Note : Mitsubishi Electric will continue the business operations of high frequency & optical devices and power devices.

Renesas Technology Corp. Customer Support Dept. April 1, 2003

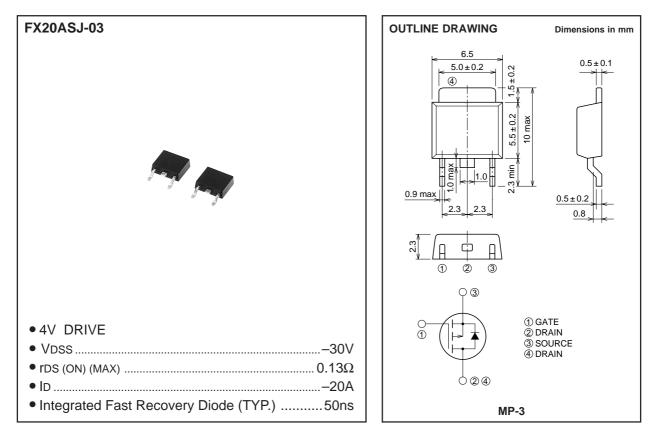




MITSUBISHI Pch POWER MOSFET

FX20ASJ-03

HIGH-SPEED SWITCHING USE



APPLICATION

Motor control, Lamp control, Solenoid control DC-DC converter, etc.

MAXIMUM RATINGS (Tc = 25°C)

Symbol	Parameter	Conditions	Ratings	Unit
VDSS	Drain-source voltage	VGS = 0V	-30	V
Vgss	Gate-source voltage	VDS = 0V	±20	V
ID	Drain current		-20	A
IDM	Drain current (Pulsed)		-80	A
IDA	Avalanche drain current (Pulsed)	$L = 10\mu H$	-20	A
Is	Source current		-20	A
ISM	Source current (Pulsed)		-80	A
PD	Maximum power dissipation		30	W
Tch	Channel temperature		-55 ~ +150	°C
Tstg	Storage temperature		-55 ~ +150	°C
_	Weight	Typical value	0.26	g



Jan.1999



MITSUBISHI Pch POWER MOSFET

FX20ASJ-03

HIGH-SPEED SWITCHING USE

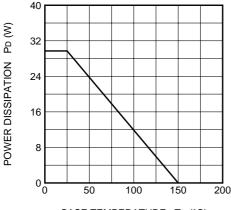
ELECTRICAL CHARACTERISTICS (Tch = 25°C)

Symbol	Parameter	Test conditions	Limits			Linit
			Min.	Тур.	Max.	Unit
V (BR) DSS	Drain-source breakdown voltage	ID = -1mA, $VDS = 0V$	-30	_	_	V
IGSS	Gate-source leakage current	$VGS = \pm 20V, VDS = 0V$	_	_	±0.1	μΑ
IDSS	Drain-source leakage current	VDS = -30V, VGS = 0V	_	_	-0.1	mA
VGS (th)	Gate-source threshold voltage	ID = -1mA, $VDS = -10V$	-1.3	-1.8	-2.3	V
rds (ON)	Drain-source on-state resistance	ID = -10A, VGS = -10V	_	0.11	0.13	Ω
rds (ON)	Drain-source on-state resistance	ID = -2A, $VGS = -4V$	_	0.21	0.29	Ω
VDS (ON)	Drain-source on-state voltage	ID = -10A, $VGS = -10V$	_	-1.1	-1.3	V
yfs	Forward transfer admittance	ID = -10A, $VDS = -5V$	_	5.8	_	S
Ciss	Input capacitance	VDS = -10V, VGS = 0V, f = 1MHz	_	1130	_	pF
Coss	Output capacitance		_	232	_	pF
Crss	Reverse transfer capacitance		_	83	_	pF
td (on)	Turn-on delay time	VDD = -15V, ID = -10A, VGS = -10V, RGEN = RGS = 50Ω	_	15	_	ns
tr	Rise time		_	33	_	ns
td (off)	Turn-off delay time		_	49	_	ns
tf	Fall time		_	26	_	ns
Vsd	Source-drain voltage	IS = -10A, $VGS = 0V$	_	-1.0	-1.5	V
Rth (ch-c)	Thermal resistance	Channel to case	_	_	4.17	°C/W
trr	Reverse recovery time	Is = $-10A$, dis/dt = $50A/\mu s$	_	50	_	ns

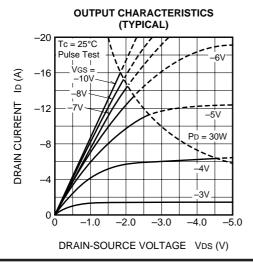
Renesas Technology Corp.

PERFORMANCE CURVES

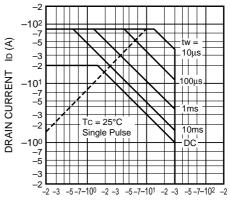




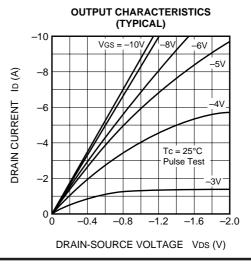
CASE TEMPERATURE Tc (°C)



MAXIMUM SAFE OPERATING AREA



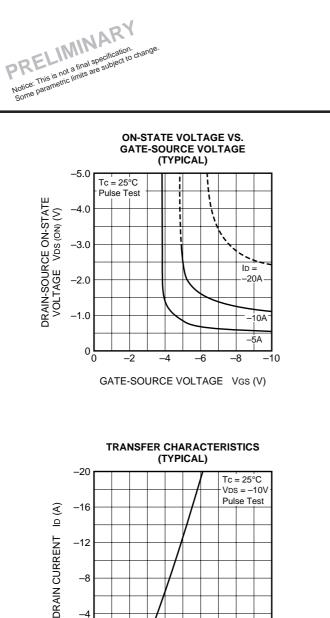
DRAIN-SOURCE VOLTAGE VDS (V)

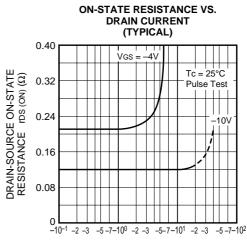


Jan.1999

FX20ASJ-03

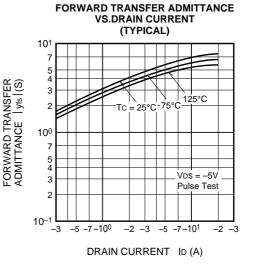
HIGH-SPEED SWITCHING USE

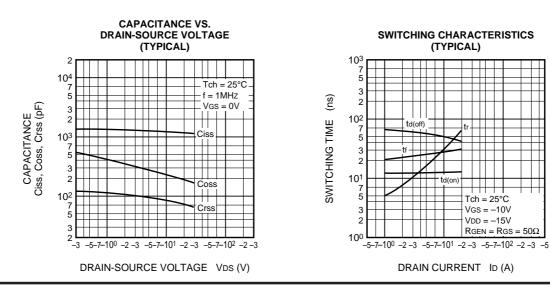




DRAIN CURRENT ID (A)

-8 0⊾ 0 -6 -8 -2 _4 -10GATE-SOURCE VOLTAGE VGs (V)



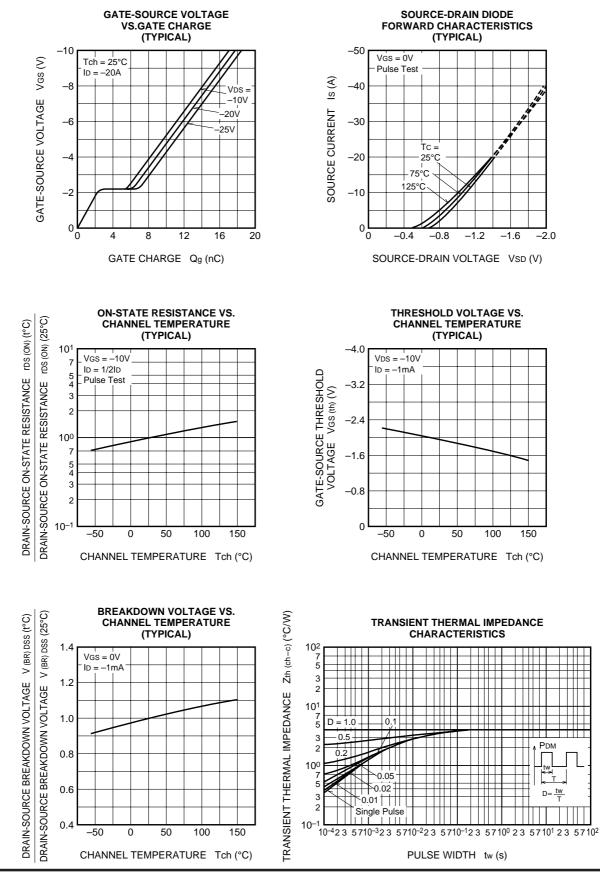


Jan.1999

ICENESAS RenesasTechnologyCorp.

FX20ASJ-03

HIGH-SPEED SWITCHING USE



PRELIMINARY Notice: This is not a final epecification. Some parametric limits are subject to change

