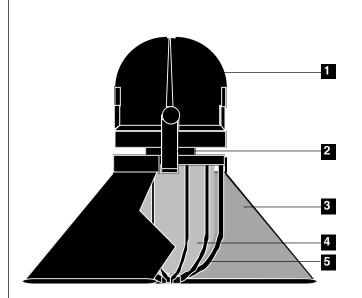
LUMÍNÍS



SCIROCCO

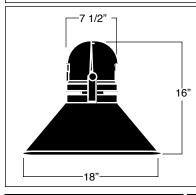
All exposed cast aluminum components are made of non corrosive pure aluminum copper free (Aluminum is less than .1% copper content. #356 allov

Finish: Áll polyester powder baked coatings preceded with a 5 baths preparation process. Meets military grade MIL-C781706 with a 2000 hours salt spray test.

- Pulse rated porcelain socket or 75W/600V thermoplastic compact fluorescent socket.
- One-piece molded silicone gasket with memory retention.
- High power factor CWA ballast. Or 98% P.F.electronic smart ballast with end of life detection for compact fluorescent. - All stainless steel hardware.
- All Moving and removable parts are sealed with a
- memory retention silicone gasket.

Specification

- Cast aluminum ballast housing, with built-in hinge mechanism.
 Set of two cast aluminum clamp retainers.
- 3- Hard aluminum shade assembly.
- 4- Thermal shock and heat resistant borosilicate frosted
- heavy glass diffuser, with a prismatic linear inner glass structure. 5- One piece cast aluminum star ribbed cage



Mounting

ACW3

🗆 s

🗆 т

 \square w

Certification

E.T.L Wet location

Model#

□ SR200

Note:

Weight & EPA

E.P.A: 1.1 sq./ft

🗆 F132

F142

□ F157

F226

F232

G F242

CF (Gx24q)

Single lamp

CF (Gx24q)

Two lamp

Light source selection

MH (ED17)

M50

M70

□ M100

□ M150

□ M175

H50

□ H70

□ H100

H150

HPS (ED17)

SR200 series is a modular luminaire offered with an array of standard or optional attachments, to meet multiple installation requirements. Please specify desired mounting accessory with model number. (See pages 101/102)

Max. weight: 16 lbs..

is specified)

H.I.D.

🗌 208 V

□ 240 V

🗌 277 V

🗆 347 V

Voltage

120 V Standard factory

prewired (If no voltage

Note

with

only.

Compact fluorescent smart ballast 120/277

347 V (To specify)

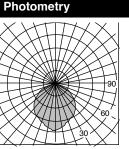
50W.HPS

120/277V

is available

For other voltages,

please specify with catalog number.



DGT: Gun metal

CHT: Champagne

MST: Matte silver

GNT: Forest green

Optional colors

RAL: RAL# color

Custom color

Please refer to pages 101 /102 & 103 for additional details. Options

techni sheets and lig forma availa	ate updated cal specification s with related models ght sources with I.E.S tted photometry are ble on luminis.com.	□ SPB: □ SPW: □ STM60: □ STM80: □ STC: □ STC: □ SW45:	<u>Mounting</u> 3ft. black power cord (3/18-300v with suspension cable. 3ft. white power cord (3/18-300v with suspension cable. 60" Ig.suspension stem. 80" Ig.suspension stem. Safety cable. 45° hang straight swivel.
	Finish	TCB:	3ft. extended black spiral
actory oltage	(Refer to color chart) Standard selection	□ PC5:	power cord. <u>Accessories</u> High impact diffuser. Max.50W
s, th	WHT:Snow white BKT: Jet black BZT: Bronze GRT: Titanium gray	□ EM42S: □ FS: □ PH1: □ PH2: □ OS:	Electrical 1 lamp (26/32/42W) Fuse 120/277V photo cell. 347V photo cell. Standby lamp socket

Standby lamp socket. H.I.D. lamp restrike

Note: EM optional battery test switch and pilot lamp are installed remotely. (See pages 101/ 102)

PH1 & PH2 are installed with luminaire when specified with C.F.L. sources. For H.I.D sources PH1 or PH2

are installed with pole only. (see options APA/APS/ACA3/ÁPC)

Luminaries may be altered for improvements or discontinued without prior notice.

(Lamps by others)

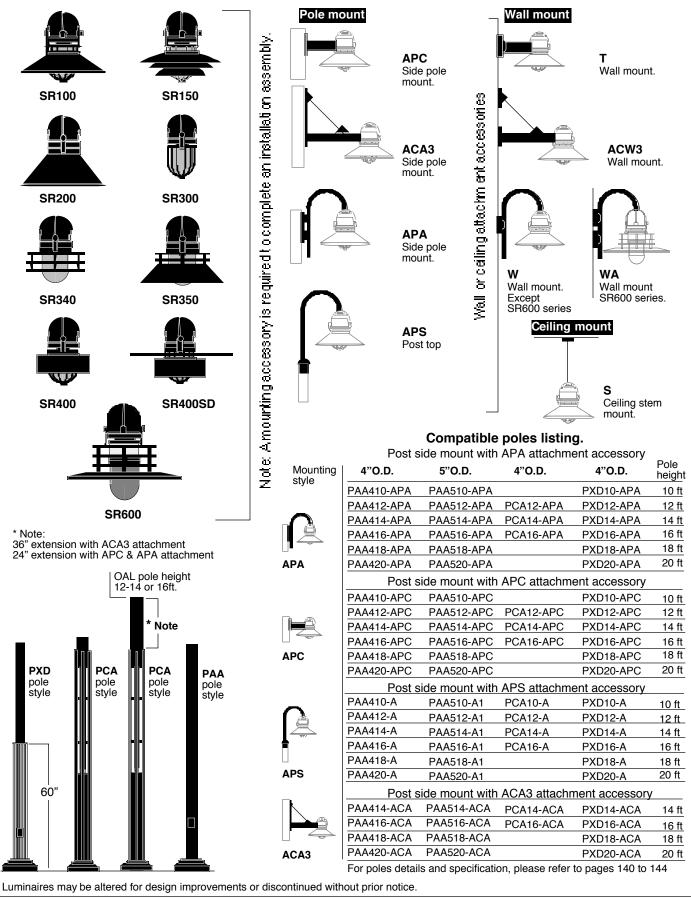
LUMINIS [USA] - 3555 NW 53rd Court, Fort Lauderdale, FL.33309 Tel: 954 .717 .4155 Fax: 954 . 717.4157 LUMINIS [Canada] - 87 C Brunswick D.D.O. Q.C. Canada H9B 2J5 Toll free: 888 .401 .6999

Web: www.luminis.com Sept. 2006 Rev. Feb.2007

Page **88**

LUMINIS

MOUNTING ACCESSORIES SCIROCCO

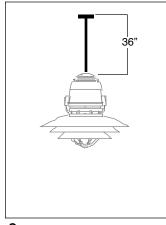


LUMINIS [USA] - 3555 NW 53rd Court, Fort Lauderdale, FL.33309 LUMINIS [Canada] - 87 C Brunswick D.D.O. Q.C. Canada H9B 2J5 Toll free: 888 .401 .6999 Web: www.luminis.com June.2007



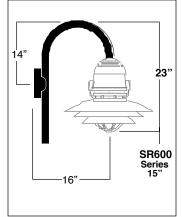
LUMÍNÍS

MOUNTING ACCESSORIES SCIROCCO

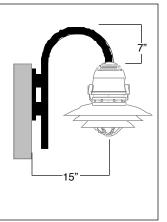


-S

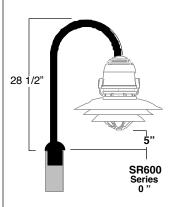
15° swivel ceiling mount with 1/2" dia.X36"lg aluminum stem. luminaire top adaptor allowing to cut stem to length on site.(Mounts over a standard 4" octagonal box with 3 1/2" C/C holes)



W -1 5/8" Dia. shepherd aluminum arm wall mount, with a cast aluminum wall cover and galvanized steel mounting plate. WA- For SR600 series with double wall cast mounting plate



APA -1 5/8" Dia. shepherd aluminum side pole mount. (EPA: 0.15)



APS -1 5/8" Dia. shepherd aluminum post top mount, with a cast aluminum tenon to fit with a 3 3/4" I.D. pole. (EPA: 0.15)

F

3

5 1/8"

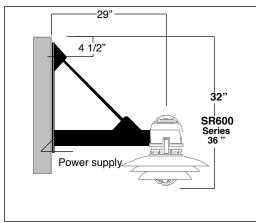
T-1" x 3" extruded aluminum wall

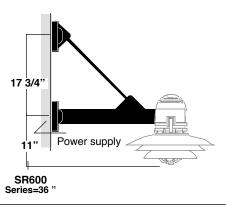
aluminum cover and galvanized

steel mounting plate.

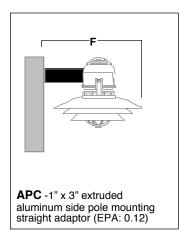
mounting straight adaptor with cast

5 5/8





ACA3 -1" x 3" extruded aluminum Davit arm pole mounting adaptor designed to fit with 4 to 5" dia. poles.1/2" dia.X 45° standard natural stainless steel rod support. (EPA: 0.7)



ACW3 -1" x 3" extruded aluminum Davit arm wall mounting adaptor with cast aluminum covers and galvanized steel mounting plates. 1/2" dia.X 45° standard natural stainless steel rod support.

	Option "T "	Option "APC "			
	E	F			
SR100 SR150 SR200 SR350	22 1/2"	21 1/2"			
SR300	17"	16"			
SR400SD SR410SD	24 1/2"	23 1/2"			
SR400 SR410	18 1/2"	18 1/2"			
SR600	25"	24"			
Above listed dimensions may yary upon minor					

Above listed dimensions may vary upon minor design changes. For critical conditions, please consult factory.

Luminaries may be altered for improvements or discontinued without prior notice.

LUMINIS [USA] - 3555 NW 53rd Court, Fort Lauderdale, FL.33309 LUMINIS [Canada] - 87 C Brunswick D.D.O. Q.C. Canada H9B 2J5 Tel: 954 .717 .4155 Fax: 954 . 717 .4157 Toll free: 888 .401 .6999

Lauderdale, FL.33309 Tel: 954 .717 .41

Web: www.luminis.com June.2007



LUMÍNÍS

MOUNTING ACCESSORIES SCIROCCO

Please specify selected option as a suffix to the specified model number. Some options may not be compatible when used in the same luminaire. This information is indicated when it is applicable.

Slope ceiling adaptor		Longer suspension stem Option		
	Option: SW45 45° hang straight ball swivel for 5/8" dia. suspension stem.	STM STM	suspension stem.	
SW45		Stems can be cut on site and rethreaded externally (Tap size 1/4-18) For other factory cut to size length add suffix -STM with desired length to catalog# max.120"		
Suspension power cord Note: cable size and type may change at factory discretion upon availability, to accommodate required wiring with selected option.	Option: SPW (White) SPB (Black) 3/18 X 36"lg. power cord with adjustable aircraft cable. SPB Black power cable only with options EM42 / EM42S QS / DS/ DS2	Spiral power cord Option: TCW (White) TCB (Black) 3/18 Spiral power cord Max. 277V Standard extended length: 3ft. Not applicable when using options EM42 / EM42S QS / DS/ DS2	Aluminum hood Option: FH One piece solid aluminum reflector hood.All painted same color as luminaire. Replaces slotted standard hood.	
Safety suspension cable	Pier mount adaptor	Impact resistant diffuser		
Option: STC Safety aircraft suspension cable, for applications with earthquake regulations. Cables extends 18" beyond canopy. (Secured to building structure)	Option: PM Pier mount or short wall perimeter mounting adaptor plate. Fits with SR500 series	High trans stabi Max.	on: PC5 impact white lucent U.V. lized acrylic diffuser. 50W H.I.D. 32w C.F.L	
Quartz lamp restrike	Light photo sensor		Emergency battery pack	
Option: QRS Quartz restrike standby lamp kit max.100W DC bayonet type	Option: PH1 -120V PH2 - 277 / 347V PH1 & PH2 Photo el luminaire when spec For H.I.D sources PH (see options APA/AF	For 57w & 70w: Consult factory EM42 For SR700 One lamp: 26w: 450 Lmns 32w: 575 Lmns. 42w: 750 Lmns. Please refer to page 16 for more details		
emergence Separate max.100 (Lamp is	QS mp socket for external 120V cy power input. 120V dedicated wiring is included. W DC bayonet type. not included.) cable with CFL lamps.	Fuse Option FS Ballast protection fu Available with H.I.D Iuminaires only		
Emergency battery back-up EM42 / EM42S	HOT	BLK AC hellest	Note: EM42 option is supplied with integral test switch and pilot light.	
<u>One lamp:</u> 26w: 450 Lmns Time: 90 Mnts 32w: 575 Lmns. 120/277V / T 0 42w: 750 Lmns. Note: Use of Emergency battery, re	P ^o C diagram for <u>120V</u> factory connection.	Black/120V (Factory wired)	EM42S is supplied with additional wiring for external remotely installed test switch and pilot light. Please refer to luminaire specification sheet option	
and regular testing to ensure corre (please refer to manufacturer's ins For 57w & 70w:		(Cap unused lead.)	listing.	
(please refer to manufacturer's ins For 57w & 70w: (Remote installation only) Consult	factory	Single pole test switch (Break	U	
(please refer to manufacturer's ins For 57w & 70w: (Remote installation only) Consult		,		