# CATV Line Amplifier 2F8734P

#### **Product Features**

- GaAs Push Pull
- Extremely Low Distortion
- Guaranteed Broadband Power Gain
- Heat Sink 99.9% Copper, & Gold Plated
- Excellent Thermal Conductivity
- Single Supply Voltage @ 24V
- Low DC Power Consumption
- Optimal Reliability

## Description

## Application

- CATV Trunk Amplifier
- Optical Drive Amplifier



RFHIC

Hybrid Push Pull amplifier for CATV Systems up to 870MHz in frequency. This hybrid amplifier module operates with a single voltage supply of 24V (DC), and use GaAs MMIC technology.

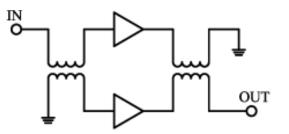
#### **Quick Reference Data**

SYMBOL	PARAMETER	CONDITIONS	MIN.	MAX.	UNIT
G <sub>p</sub>	Power Gain	F = 50 MHz	34.0	-	dB
		F = 870 MHz	34.0	-	dB
I <sub>tot</sub>	Total Current Consumption (DC)	$V_{cc} = 24V$	-	430	mA

#### **Limiting Values**

SYMBOL	PARAMETER	MIN.	MAX.	UNIT
Vi	RF Input Voltage (Single Tone)	-	+70	dBmV
V	DC Supply Over Voltage (5 minutes)		28	V
T <sub>stg</sub>	Storage Temperature	-40	+100	°C
T <sub>mb</sub>	Operating Mounting Base Temperature	-20	+100	°C

#### **Functional Diagram**



• Version 5.4

rfsales@rfhic.com

All specifications may change without notice.

# CATV Line Amplifier 2F8734P



# CHARACTERISTICS

Bandwidth 45 to 870MHz;  $V_{CC} = 24V$ ;  $T_{case} = 25$ °C;  $Z_S = Z_L = 75\Omega$ 

SYMBOL	PARAMETER	CONDITIONS	MIN	ТҮР	MAX	UNIT
G <sub>p</sub>	Power Gain	f = 45 MHz	33.5	-	-	dB
		f = 870 MHz	-	34.0	-	dB
SL	Slope Cable Equivalent	f = 45 to 870 MHz	-	-	0.5-	dB
FL	Flatness of Frequency Response	f = 45 to 870 MHz	-	-	0.5	dB
S <sub>11</sub>	Input Return Loss	f = 45 to 80 MHz	20.0	-	-	dB
		f = 80 to 160 MHz	19.0	-	-	dB
		f = 160 to 320 MHz	18.0	-	-	dB
		f = 320 to 640 MHz	17.0	-	-	dB
		f = 640 to 870 MHz	15.0	-	-	dB
	Output Return Loss	f = 45 to 80 MHz	18.0	-	-	dB
		f = 80 to 160 MHz	17.0	-	-	dB
S <sub>22</sub>		f = 160 to 320 MHz	16.0	-	-	dB
		f = 320 to 640 MHz	15.0	-	-	dB
		f = 640 to 870 MHz	15.0	-	-	dB
F	Noise Figure	f = 45 to 870 MHz	2.3	-	4.2	dB
I <sub>tot</sub>	Total Current Consumption (DC)		380	400	430	mA

#### DISTORTION

Bandwidth 45 to 870MHz;  $V_{CC}$  = 24V;  $T_{case}$  = 25 °C;  $Z_S$  =  $Z_L$  = 75 $\Omega$ 

SYMBOL	PARAMETER	CONDITIONS	MIN	ТҮР	MAX	UNIT
СТВ	Composite Triple Beat	135 channel flat; $V_0 = 45$ dBmV	-	-60	-58	dBc
XMOD	Cross Modulation	135 channel flat; $V_0 = 45$ dBmV	-	-60	-58	dBc
CSO	Composite Second Order Distortion	135 channel flat; $V_0 = 45 dBmV$	-	-56	-54	dBc

Notes;

135 Channels, NTSC frequency raster: 55.25MHz to 859.25MHz, +45dBmV flat output level.

CTB, XMOD, CSO definitions follow NCTA definition

## **ESD PROTECTION**

Gallium Arsenide Integrated Circuits are sensitive to electrostatic discharge (ESD) and can be damaged by static electricity. Proper ESD control techniques should be used when handling these devices. Some of the precautions recommended are;

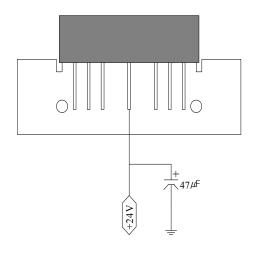
- Person at a workbench should be earthed via a wrist strap and a resistor.

- All mains-powered equipment should be connected to the mains via an earth-leakage switch.
- Equipment cases should be grounded.
- Relative humidity should be maintained between 40% and 50%.
- An ionizer is recommended.
- Keep static materials, such as plastic envelopes and plastic trays etc. away from the workbench.

• Version 5.4

# **RFHIC**

## NOTES FOR CORRECT USE



- 1. On the power input port (Pin#5), 47uF/35V capacitor GND is recommended.
- 2. The heat sink of CATV Hybrids is to be mounted in direct contact with the metal case of the equipment. Heat conducting grease should be applied to the module/equipment interface and the unit tightly secured.
- Put the power off before adjusting in/output matching of the system.
  The unit must have a common ground with the equipment and the
  - The unit must have a common ground with the equipment and the analyzer.
- 5. Pay close attention to the input voltage not to over power the hybrid.
- 6. The space between bottom of socket and the tip of the lead is recommended to have space of 2mm+ to protect the pin
- 7. Do not open the plastic cover to change the matching inside the hybrid. Once opened, RFHIC will not be responsible for the hybrid.
- 8. This CATV Hybrid amplifier is designed with GaAs technology and can be damaged by electrical shock. To protect the device from excessive AC input, user should use a high pass filter(Note 1) at the in/output port of the hybrid amp or use a diplexer filter at the in/output port of the system/equipment to be on the safe side.

Recomn	nended Filter	Specification @ 25°C	
Cutoff Frequency		45 MHz	
Bandwidth		$45 \sim 1000 \ MHz$	
Return Loss		15 dB Min.	
Attenuation	@ DC ~ 20 MHz	25 dBc Min	
In/Out	Impedance	75 ohm	

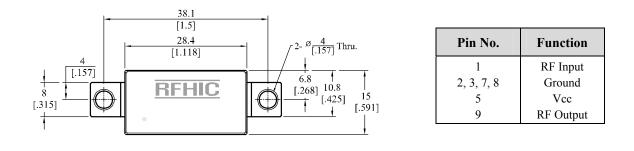
#### Note 1. Recommend High Pass Filter

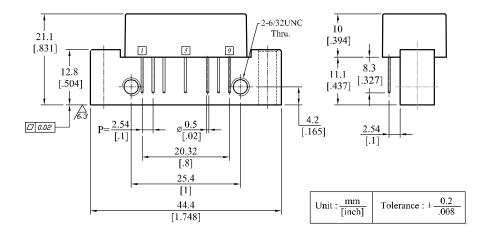
• Tel : 82-31-250-5011

rfsales@rfhic.com

• Version 5.4

## Package Dimensions (Type: SOT-115J)





RFHIC Corporation (RFHIC) reserves the right to make changes to any products herein or to discontinue any product at any time without notice. RFHIC do not assume any liability for the suitability of its products for any particular purpose, and disclaims any and all liability, including without limitation consequential or incidental damages. The product specifications herein expressed have been carefully checked and are assumed to be reliable. However, RFHIC disclaims liability for inaccuracies and strongly recommends buyers to verify that the information they are using is current before placing purchase orders. RFHIC products are not intended for use in life support equipment or application where malfunction of the product can be expected to result in personal injury or death. Buyer uses or sells such products for any such unintended or unauthorized application, buyer shall indemnify, protect and hold RFHIC and its directors, officers, stockholders, employees, representatives and distributors harmless against any and all claims arising out of such use. RFHIC's liability under or arising out of damages, claims of whatsoever kind and nature which RFHIC products could cause shall be limited in amount to the net purchase price of the products sold to buyer by RFHIC.

• Tel : 82-31-250-5011

RFHIC