# **WPN20**

### 20W Regulated DC/DC Converter



muRata

**Murata Power Solutions** 

#### **FEATURES**

- RoHS compliant
- Operating temperature range: -40°C to +100°C
- Industry standard pinout
- Input and output filtering
- Low profile shell
- Single and dual outputs
- Output trim function

#### DESCRIPTION

The WPN20RC series is available in three input voltage ranges of 9-18V, 18-36V and 33-75V. The unit is housed in a space saving aluminum shell. The 300KHz switching frequency and forward converter topology provide excellent performance across all line and load conditions. Other features include: under voltage lock-out, internal temperature shutdown, soft start and over current protection.

An output trim feature is provided, allowing the user to compensate for long line lengths.

Applications include: Telecommunications, Battery Powered Sytems, Process Control Equipment, Transportation Equipment and Distributed Power Systems.

The product range has been recognised by Underwriters Laboratory (UL) to UL 1950 for operational insulation, file number E179522 applies.





www.murata-ps.com

#### SELECTION GUIDE

SELECTION GUIDE						
	Input Voltage	Output	Output C	Current	Input Current	Efficiency
Order Code	Nom.	Voltage	Min.	Nom.	Nom. Load	LINCIENCY
	V	V	А	А	А	%
WPN20R12S05C	12	5.0	0.0	4.00	2.00	84
WPN20R12S12C	12	12.0	0.0	1.66	2.00	86
WPN20R12D12C	12	±12.0	0.0	±0.83	2.00	86
WPN20R24S03C	24	3.3	0.0	6.00	1.00	83
WPN20R24S05C	24	5.0	0.0	4.00	1.00	84
WPN20R24S12C	24	12.0	0.0	1.66	1.00	87
WPN20R24D12C	24	±12.0	0.0	±0.83	1.00	87
WPN20R24D15C	24	±15.0	0.0	±0.67	1.00	87
WPN20R48S05C	48	5.0	0.0	4.00	0.50	85
WPN20R48S12C	48	12.0	0.0	1.66	0.50	88
WPN20R48D12C	48	±12.0	0.0	±0.83	0.50	87
WPN20R48D15C	48	±15.0	0.0	±0.67	0.50	87

INPUT CHARACTERISTICS					
Parameter	Conditions	Min.	Тур.	Max.	Units
Voltage range	All WPN20R12 types	9	12	18	V
	All WPN20R24 types	18	24	36	
	All WPN20R48 types	33	48	75	
Reflected ripple current				50	mA p-p
Undervoltage lockout threshold	All WPN20R12 types	7		8.8	V
	All WPN20R24 types	15.5		17	
	All WPN20R48 types	30		33	

<b>OUTPUT CHARACTERIS</b>	TICS					
Parameter	Conditions		Min.	Тур.	Max.	Units
Rated power					20	W
Voltage setpoint accuracy					±1.5	%
Temperature coefficient					±0.005	%/°C
Line regulation	High line to low line	Singles			±0.1	%
		Duals			±0.5	%
Load regulation	Min load to	Singles			±0.5	%
	Nom. load	Duals			±2.0	%
Dipple & Noise	Single outputs, BW = 5	5Hz to 20MHz		60	100	mVp-p
Ripple & Noise	Dual outputs, $BW = 5Hz$ to 20MHz			50	100	mVp-p
Output voltage adjust range	See attached plots					
Short circuit & overcurrent protection	Continuous					

GENERAL CHARACTERISTICS					
Parameter	Conditions	Min.	Тур.	Max.	Units
Switching frequency			300		kHz
Max capacitive load			550		mF/A
MTTF per ML-HDBK-217 Ground benign	Circuit stress method $TA = +25^{\circ}$ unmodified database		1.4		MHr

All specifications typical at T<sub>A</sub>=25°C, nominal input voltage and rated output current unless otherwise specified.

## muRata Ps Murata Power Solutions

### 20W Regulated DC/DC Converter

WPN20

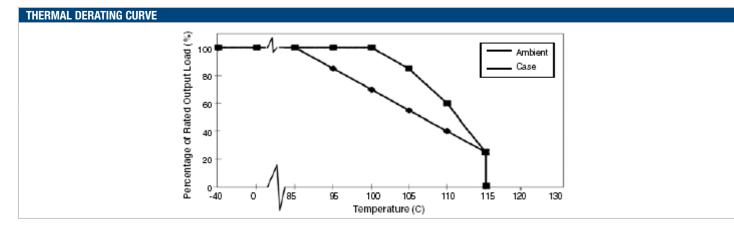
ISOLATION CHARACTERISTICS					
Parameter	Conditions	Min.	Тур.	Max.	Units
Rated voltage		1500			Vpk
Test voltage	60Hz, 10 seconds	1500			Vpk
Resistance		10			GΩ
Capacitance		2400			pF

TEMPERATURE CHARACTERISTICS					
Parameter	Conditions	Min.	Тур.	Max.	Units
Specification	Case	-40		+85	°C
Operation	Case	-40		+85	°C
Storage		-55		+125	°C
Thermal shutdown	Case	105		115	°C

#### **RoHS COMPLIANCE INFORMATION**



This series is compatible with RoHS soldering systems with a peak wave solder temperature of 260°C for 10 seconds. The pin termination finish on this product series is matte tin (100 microns min.) over nickel (40-80 microinches min.). The series is backward compatible with Sn/Pb soldering systems. For further information, please visit www.murata-ps.com/rohs



#### **TECHNICAL NOTES**

#### **ISOLATION VOLTAGE**

'Hi Pot Test', 'Flash Tested', 'Withstand Voltage', 'Proof Voltage', 'Dielectric Withstand Voltage' & 'Isolation Test Voltage' are all terms that relate to the same thing, a test voltage, applied for a specified time, across a component designed to provide electrical isolation, to verify the integrity of that isolation.

Murata Power Solutions WPN20 series of dc/dc converters are all 100% production tested at their stated isolation voltage. This is 1500 Vpk for 10 seconds.

A question commonly asked is, "What is the continuous voltage that can be applied across the part in normal operation?"

The WPN20 series has been recognized by Underwriters Laboratory, both input and output should normally be maintained within SELV limits i.e. less than 42.4V peak, or 60VDC. The isolation test voltage represents a measure of immunity to transient voltages and the part should never be used as an element of a safety isolation system. The part could be expected to function correctly with several hundred volts offset applied continuously across the isolation barrier; but then the circuitry on both sides of the barrier must be regarded as operating at an unsafe voltage and further isolation/insulation systems must form a barrier between these circuits and any user-accessible circuitry according to safety standard requirements.

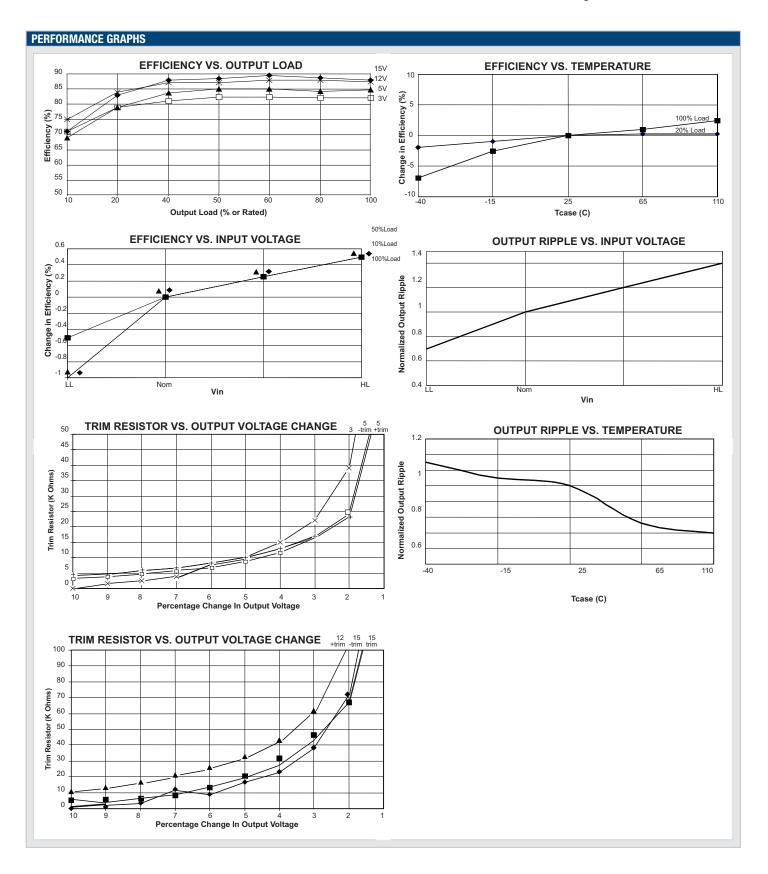
#### **REPEATED HIGH-VOLTAGE ISOLATION TESTING**

It is well known that repeated high-voltage isolation testing of a barrier component can actually degrade isolation capability, to a lesser or greater degree depending on materials, construction and environment. While manufactured parts can withstand several times the stated test voltage, the isolation capability does depend on the wire insulation. Any material, including this enamel (typically polyurethane) is susceptible to eventual chemical degradation when subject to very high applied voltages thus implying that the number of tests should be strictly limited. We therefore strongly advise against repeated high voltage isolation testing, but if it is absolutely required, that the voltage be reduced by 20% from specified test voltage.

# muRata Ps Murata Power Solutions

20W Regulated DC/DC Converter

**WPN20** 

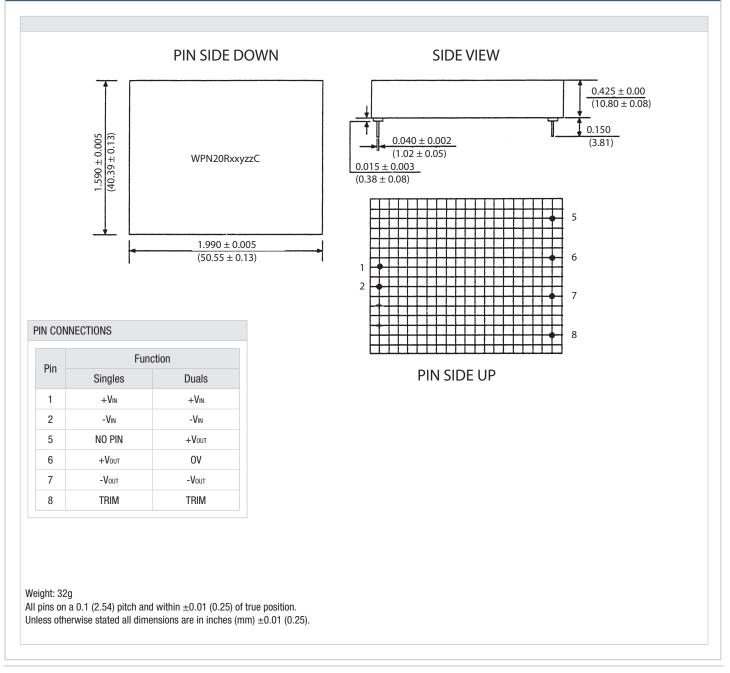


# muRata Ps Murata Power Solutions

20W Regulated DC/DC Converter

**WPN20** 

#### MECHANICAL DIMENSTIONS



### muRata Ps Murata Power Solutions

Murata Power Solutions, Inc. 11 Cabot Boulevard, Mansfield, MA 02048-1151 U.S.A. Tel: (508) 339-3000 (800) 233-2765 Fax: (508) 339-6356 www.murata-ps.com email: sales@murata-ps.com ISO 9001 & ISO 14001 REGISTERED

Murata Power Solutions, Inc. makes no representation that the use of its products in the circuits described herein, or the use of other technical information contained herein, will not infringe upon existing or future patent rights. The descriptions contained herein do not imply the granting of licenses to make, use, or sell equipment constructed in accordance therewith. Specifications are subject to change without notice.

USA:	Mansfield (MA), Tel: (508) 339 3000, email: sales@murata-ps.com
Canada:	Toronto, Tel: (866) 740 1232, email: toronto@murata-ps.com
UK:	Milton Keynes, Tel: +44 (0)1908 615232, email: mk@murata-ps.com
France:	Montigny Le Bretonneux, Tel: +33 (0)1 34 60 01 01, email: france@murata-ps.com
Germany:	München, Tel: +49 (0)89-544334-0, email: ped.munich@murata-ps.com
Japan:	Tokyo, Tel: 3-3779-1031, email: sales_tokyo@murata-ps.com Osaka, Tel: 6-6354-2025, email: sales_osaka@murata-ps.com
China:	Shanghai, Tel: +86 215 027 3678, email: shanghai@murata-ps.com Guangzhou, Tel: +86 208 221 8066, email: guangzhou@murata-ps.com
Singapore:	Parkway Centre, Tel: +65 6348 9096, email: singapore@murata-ps.com

Technical enquiries - email: mk@murata-ps.com, tel: +44 (0)1908 615232