## FMX-05D

## **Ultra fast Plastic Power Rectifiers**

VOLTAGE: 200V

CURRENT: 5.0A

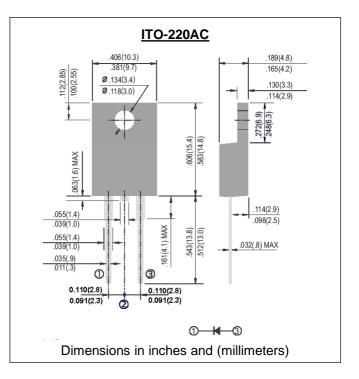
#### FEATURE

- Plastic package has Underwriters Laboratories Flammability Classification 94V-0
- Ideally suited for use in very high frequency switching power supplies, inverters and as free wheeling diodes
- Ultra fast recovery time for high efficiency
- Excellent high temperature switching
- Glass passivated junction
- •High voltage and high reliability
- High speed switching
- Low forward voltage

#### **MECHANICAL DATA**

Case: JEDEC TO-220 molded plastic body over passivated chip Terminals: Plated axial leads, solderable per MIL-STD-750, Method 2026 Polarity: Color band denotes cathode end Mounting Position: Any

# 



### MAXIMUM RATINGS AND ELECTRICAL CHARACTERISTICS

(single-phase, half-wave, 60HZ, resistive or inductive load rating at 25°C, unless otherwise stated)

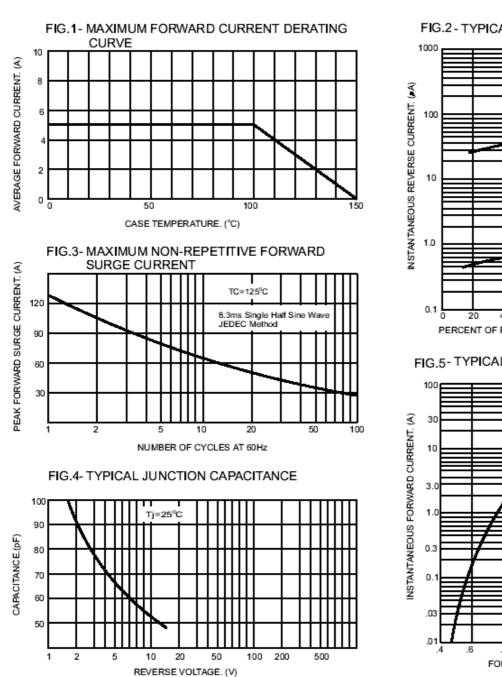
	SYMBOL	FMX-05D	units
Maximum Recurrent Peak Reverse Voltage	Vrrm	200	V
Maximum RMS Voltage	Vrms	140	V
Maximum DC blocking Voltage	Vdc	200	V
Maximum Average Forward Rectified at Tc =120°C	lf(av)	5.0	A
Peak Forward Surge Current 8.3ms single half sine-wave superimposed on rated load	lfsm	65	A
Maximum Forward Voltage at rated Forward Current and $25^{\circ}$ C at 5A	Vf	0.98	V
Maximum Reverse Recovery Time (Note 1)	Trr	25	nS
Typical thermal resistance junction to case	R θ Jc	5.0	°C/W
Maximum DC Reverse Current Ta = $25^{\circ}$ C at rated DC blocking voltage Ta = $125^{\circ}$ C	Ir	10 100	μΑ μΑ
Storage and Operating Temperature Range	Tstg, Tj	-55 to +150	۵ <u>۳</u> ۲۵

Note:

1. Reverse Recovery Condition If =0.5A, Ir =1.0A, Irr =0.25A

Rev.A2

www.gulfsemi.com



#### **RATINGS AND CHARACTERISTIC CURVES FMX-05D**

FIG.2 - TYPICAL REVERSE CHARACTERISTICS

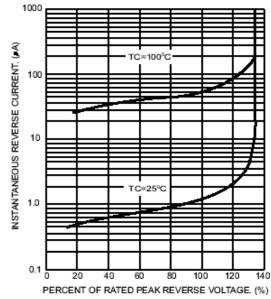


FIG.5- TYPICAL FORWARD CHARACTERISTICS

