

July 2009

# FFP08D60L2 Deuxpeed Rectifier

#### **Features**

- High Speed Switching, t<sub>rr</sub> < 25ns at rating current
- · High Reverse Voltage and High Reliability
- Max Forward Voltage, VF < 3.6V @25°C</li>
- Insulated voltage, 2500V DC

#### **Applications**

· Boost diode in continuous mode power factor corrections

## 8A, 600V Deuxpeed Rectifier

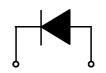
The Deuxpeed is a high performance diode composed of two 300V dice in series and silicon nitride passivated ion-implanted epitaxial planar construction.

This device is intended for use as boost diode in continuous mode power factor correctors and hard switching conditions and internal ceramic insulated package allows flexible heatsinking on common or separate heatsink.

### **Pin Assignments**



Insulated TO-220



1. Cathode 2. Anode

### Absolute Maximum Ratings T<sub>C</sub> = 25°C unless otherwise noted

Symbol	Parameter	Ratings	Units	
$V_{RRM}$	Peak Repetitive Reverse Voltage	600	V	
$V_{RWM}$	Working Peak Reverse Voltage	600	V	
$V_R$	DC Blocking Voltage	600	V	
I <sub>F(AV)</sub>	Average Rectified Forward Current @ T <sub>C</sub> = 115°C	8	Α	
I <sub>FSM</sub>	Non-repetitive Peak Surge Current 60Hz Single Half-Sine Wave	80	А	
T <sub>J</sub> , T <sub>STG</sub>	Operating and Storage Temperature Range	-65 to +150	οС	

#### **Thermal Characteristics**

Symbol	Parameter	Ratings	Units
$R_{\theta JC}$	Maximum Thermal Resistance, Junction to Case	2.0	°C/W

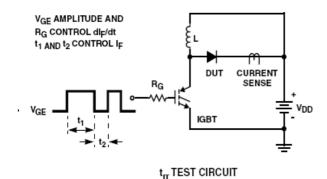
### **Package Marking and Ordering Information**

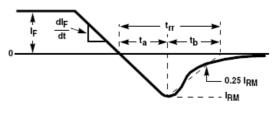
Device Marking	Device	Package	Reel Size	Tape Width	Quantity
F08D60L2	FFP08D60L2	TO-220	-	-	50

# **Electrical Characteristics** $T_C = 25^{\circ}C$ unless otherwise noted

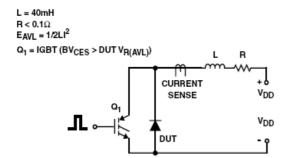
Symbol	Parameter	Min.	Тур.	Max.	Units	
V <sub>FM</sub> 1	I <sub>F</sub> = 8A I <sub>F</sub> = 8A	$T_{\rm C} = 25^{\rm o}{\rm C}$ $T_{\rm C} = 125^{\rm o}{\rm C}$		2.6 2.2	3.6	V
I <sub>RM</sub> 1	$V_{R} = 600V$ $V_{R} = 600V$	$T_{C} = 25^{\circ}C$ $T_{C} = 125^{\circ}C$			10 100	μΑ
t <sub>rr</sub>	$I_F = 8A$ , di/dt = 200A/ $\mu$ s, $V_R = 390V$	$T_{C} = 25^{\circ}C$ $T_{C} = 125^{\circ}C$		13 21	25	ns
W <sub>AVL</sub>	Avalanche Energy ( L = 40mH)	1	20	-	-	mJ

Notes: 1: Pulse: Test Pulse width =  $300\mu s$ , Duty Cycle = 2%

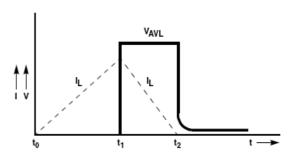




trr WAVEFORMS AND DEFINITIONS



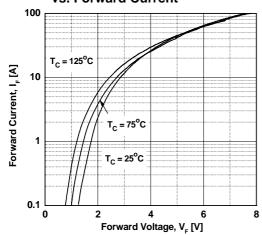
AVALANCHE ENERGY TEST CIRCUIT



AVALANCHE CURRENT AND VOLTAGE WAVEFORMS

# **Typical Performance Characteristics**

Figure 1. Typical Forward Voltage Drop vs. Forward Current



**Figure 3.Typical Junction Capacitance** 

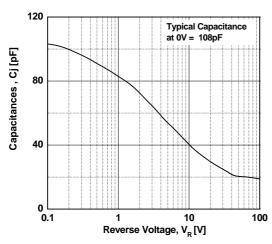


Figure 5. Typical Reverse Recovery Current vs. di/dt

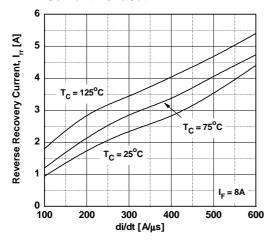


Figure 2. Typical Reverse Current vs. Reverse Voltage

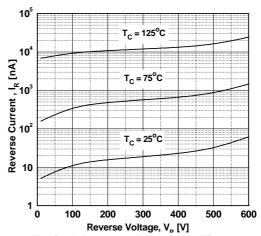


Figure 4. Typical Reverse Recovery Time vs. di/dt

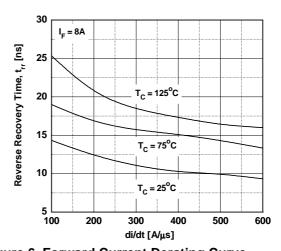
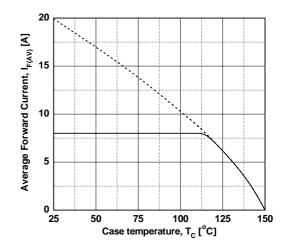
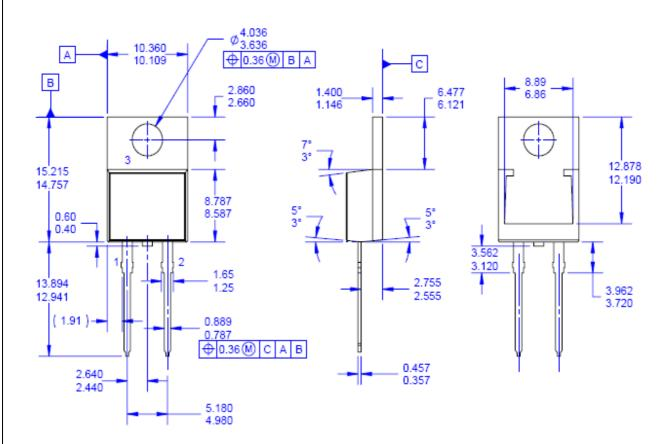
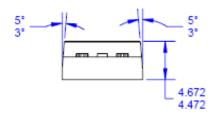


Figure 6. Forward Current Derating Curve



#### **Mechanical Dimensions**





#### NOTES:

- A. PACKAGE REFERENCE: JEDEC TO220 VARIATION AC.
- B. ALL DIMENSIONS ARE IN MILLIMETERS. C. DIMENSION AND TOLERANCE AS PER ASME
- Y14.5-1994.
  D. DIMENSIONS ARE EXCLUSIVE OF BURRS,
- MOLD FLASH AND TIE BAR PROTRUSIONS. THIS PACKAGE IS FSSZ INTERNAL PRODUCTION AND INTENDED FOR DELTA CUSTOMER ONLY. F. DRAWING FILE NAME: TO220B02REV3

Dimensions in Millimeters





#### TRADEMARKS

The following includes registered and unregistered trademarks and service marks, owned by Fairchild Semiconductor and/or its global subsidiaries, and is not intended to be an exhaustive list of all such trademarks.

Auto-SPM™ Build it Now™ CorePLUS™ CorePOWER™  $CROSSVOLT^{\mathsf{TM}}$ CTI ™

Current Transfer Logic™ EcoSPARK<sup>®</sup> EfficentMax™

EZSWITCH™ \*

airchild<sup>®</sup> Fairchild Semiconductor®

FACT Quiet Series™ FACT® FAST®

FastvCore™ FETBench™ FlashWriter® \* F-PFS™ FRFET®

Global Power Resource<sup>SM</sup> Green FPS™

Green FPS™ e-Series™ Gmax™

GTO™ IntelliMAX™ ISOPLANAR™ MegaBuck™ MICROCOUPLER™

MicroFET™ MicroPak™ MillerDrive™ MotionMax™ Motion-SPM™ OPTOLOGIC®

OPTOPLANAR®

PDP SPM™ Power-SPM™ PowerTrench® PowerXS™

Programmable Active Droop™

QFET® QSTM Quiet Series\*\* RapidConfigure™

Saving our world, 1mW /W /kW at a time™

SmartMax™ SMART STARTTM SPM® STEALTH™ SuperFET™ SuperSOT™-3 SuperSOT™-6

SupreMOS™ SyncFET™ Sync-Lock™ SYSTEM ® GENERAL

SuperSOT™-8

The Power Franchise®

puwer\* TinyBoost™ TinyBuck™ TinyLogic<sup>®</sup> TINYOPTOTA TinyPower™ TinyPWM™ TinyWire™ TriFault Detect™ TRUECURRENT™\* uSerDes™

 $\mu$ **UHC®** Ultra FRFET™ UniFFT™ VCXTN VisualMax™

XSTM

\*Trademarks of System General Corporation, used under license by Fairchild Semiconductor.

FAIRCHILD SEMICONDUCTOR RESERVES THE RIGHT TO MAKE CHANGES WITHOUT FURTHER NOTICE TO ANY PRODUCTS HEREIN TO IMPROVE RELIABILITY, FUNCTION, OR DESIGN. FAIRCHILD DOES NOT ASSUME ANY LIABILITY ARISING OUT OF THE APPLICATION OR USE OF ANY PRODUCT OR CIRCUIT DESCRIBED HEREIN; NEITHER DOES IT CONVEY ANY LICENSE UNDER ITS PATENT RIGHTS, NOR THE RIGHTS OF OTHERS. THESE SPECIFICATIONS DO NOT EXPAND THE TERMS OF FAIRCHILD'S WORLDWIDE TERMS AND CONDITIONS, SPECIFICALLY THE WARRANTY THEREIN, WHICH COVERS THESE PRODUCTS.

**LIFE SUPPORT POLICY**FAIRCHILD'S PRODUCTS ARE NOT AUTHORIZED FOR USE AS CRITICAL COMPONENTS IN LIFE SUPPORT DEVICES OR SYSTEMS WITHOUT THE EXPRESS WRITTEN APPROVAL OF FAIRCHILD SEMICONDUCTOR CORPORATION.

- Life support devices or systems are devices or systems which, (a) are intended for surgical implant into the body or (b) support or sustain life, and (c) whose failure to perform when properly used in accordance with instructions for use provided in the labeling, can be reasonably expected to result in a significant injury of the user.
- A critical component in any component of a life support, device, or system whose failure to perform can be reasonably expected to cause the failure of the life support device or system, or to affect its safety or effectiveness.

#### ANTI-COUNTERFEITING POLICY

Fairchild Semiconductor Corporation's Anti-Counterfeiting Policy. Fairchild's Anti-Counterfeiting Policy is also stated on our external website, www.Fairchildsemi.com, under Sales Support.

Counterfeiting of semiconductor parts is a growing problem in the industry. All manufactures of semiconductor products are experiencing counterfeiting of their parts. Customers who inadvertently purchase counterfeit parts experience many problems such as loss of brand reputation, substandard performance, failed application, and increased cost of production and manufacturing delays. Fairchild is taking strong measures to protect ourselves and our customers from the proliferation of counterfeit parts. Fairchild strongly encourages customers to purchase Fairchild parts either directly from Fairchild or from Authorized Fairchild Distributors who are listed by country on our web page cited above. Products customers buy either from Fairchild directly or from Authorized Fairchild Distributors are genuine parts, have full traceability, meet Fairchild's quality standards for handing and storage and provide access to Fairchild's full range of up-to-date technical and product information. Fairchild and our Authorized Distributors will stand behind all warranties and will appropriately address and warranty issues that may arise. Fairchild will not provide any warranty coverage or other assistance for parts bought from Unauthorized Sources. Fairchild is committed to combat this global problem and encourage our customers to do their part in stopping this practice by buying direct or from authorized distributors.

# PRODUCT STATUS DEFINITIONS Definition of Terms

#### **Datasheet Identification Product Status** Definition Datasheet contains the design specifications for product development. Specifications Advance Information Formative / In Design Datasheet contains preliminary data; supplementary data will be published at a later date. Fairchild Semiconductor reserves the right to make changes at any time without Preliminary First Production notice to improve design. Datasheet contains final specifications. Fairchild Semiconductor reserves the right to make changes at any time without notice to improve the design. No Identification Needed Full Production Datasheet contains specifications on a product that is discontinued by Fairchild Semiconductor. The datasheet is for reference information only. Obsolete Not In Production

Rev. 140