



# ME COTA HMC-COTA GND +VDC -VDC COTA

# **Typical Applications**

The HMC-C074 is ideal for:

- Telecom Infrastructure
- Test Instrumentation
- Military & Space

#### 

# SINGLE STAGE POWER AMPLIFIER MODULE, 10 MHz - 6 GHz

#### Features

Gain: 13 dB High P1dB Output Power: +29.5 dBm High Output IP3: +40 dBm Excellent Gain Flatness: ±0.75 dB Regulated Supply and Bias Sequencing Field Replaceable SMA Connectors Operating Temperature: -40°C to +70°C

#### **General Description**

The HMC-C074 is a Single Stage Power Amplifier which operates between 10 MHz and 6 GHz. The amplifier provides 13 dB of gain, +40 dBm output IP3 and +29.5 dBm of output power at 1 dB gain compression while consuming only 450 mA from a +15V supply. Gain flatness is excellent at  $\pm$ 0.75 dB from 10 MHz - 6 GHz making the HMC-C074 ideal for EW, ECM, Radar and test equipment applications. The amplifier I/Os are internally matched to 50 Ohms and are DC blocked. Integrated voltage regulators allow for flexible biasing of both the negative and positive supply pins, while internal bias sequencing circuitry allows robust operation.

#### Electrical Specifications, $T_A = +25^{\circ}$ C, -Vdc = -5V, +Vdc = 15V

Parameter	Min.	Тур.	Max.	Units
Frequency Range		0.01 - 6		
Gain	11.5	13		dB
Gain Flatness		±0.75		dB
Gain Variation Over Temperature		0.02		dB/ °C
Input Return Loss		17		dB
Output Return Loss		17		dB
Output Power for 1 dB Compression (P1dB)	27.5	29.5		dBm
Saturated Output Power (Psat)		30		dBm
Output Third Order Intercept (IP3)		40		dBm
Noise Figure		5		dB
Supply Current (+15V)		450	500	mA
Supply Current (-5V)		5		mA

For price, delivery, and to place orders, please contact Hittite Microwave Corporation: 20 Alpha Road Chelmsford, MA 01824 Phone: 978-250-3343 Fax: 978-250-3373 Order Online at www.hittite.com

# Functional Diagram

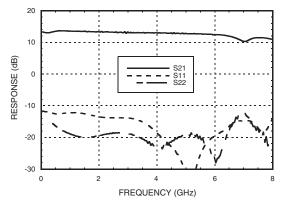
Í



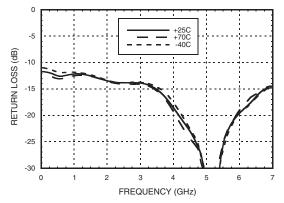


# SINGLE STAGE POWER AMPLIFIER MODULE, 10 MHz - 6 GHz

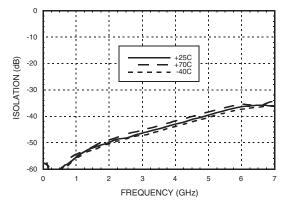
#### Gain & Return Loss



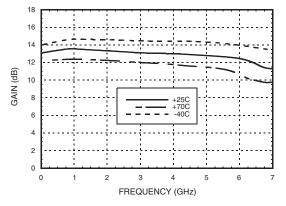
Input Return Loss vs. Temperature



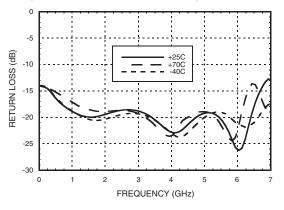
**Reverse Isolation vs. Temperature** 



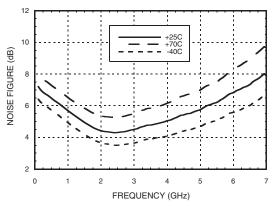
#### Gain vs. Temperature



Output Return Loss vs. Temperature







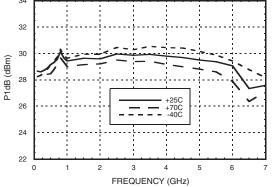
For price, delivery, and to place orders, please contact Hittite Microwave Corporation: 20 Alpha Road Chelmsford, MA 01824 Phone: 978-250-3343 Fax: 978-250-3373 Order Online at www.hittite.com

1

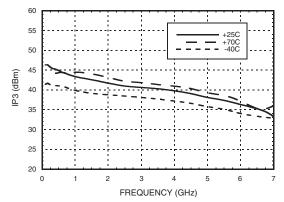




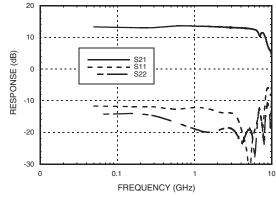
#### Output P1dB vs. Temperature



**Output IP3 vs. Temperature** 





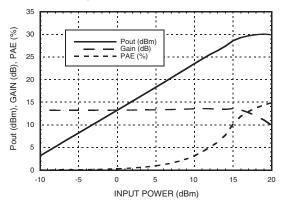



# SINGLE STAGE POWER AMPLIFIER MODULE, 10 MHz - 6 GHz

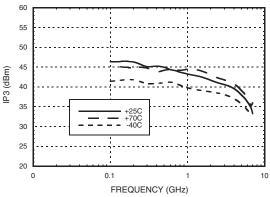
**Output Psat vs. Temperature** 

#### 32 30 Psat (dBm) 28 +25C 26 +70C -40C 24 22 2 4 0 1 3 6 FREQUENCY (GHz)

#### Power Compression @ 3 GHz







1

For price, delivery, and to place orders, please contact Hittite Microwave Corporation: 20 Alpha Road Chelmsford, MA 01824 Phone: 978-250-3343 Fax: 978-250-3373 Order Online at www.hittite.com



## SINGLE STAGE POWER AMPLIFIER MODULE, 10 MHz - 6 GHz



#### Absolute Maximum Ratings

Positive Bias Supply Voltage (+Vdc)	+16V Max	
Negative Bias Supply (-Vdc)	-16V Min.	
RF Input Power (RFIN)	25 dBm	
Thermal Resistance	9.46 °C/W	
Storage Temperature	-55 to +150 °C	
Operating Temperature	-40 to +70 °C	



ELECTROSTATIC SENSITIVE DEVICE OBSERVE HANDLING PRECAUTIONS

# AMPLIFIERS -

#### **Pin Descriptions**

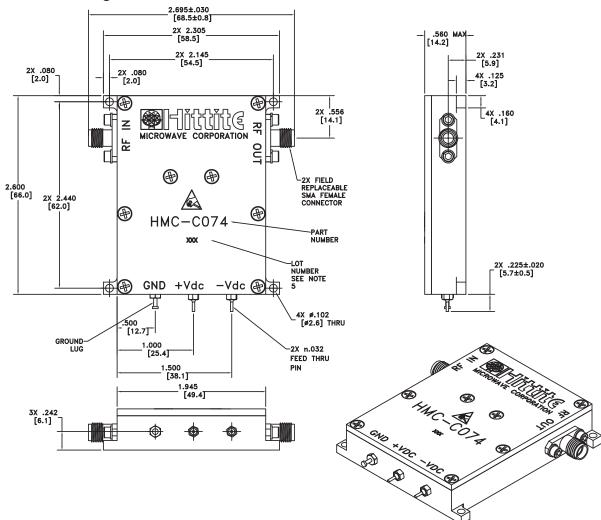
Pin Number	Function	Description	Interface Schematic
1	RFIN & RF Ground	RF input connector, SMA female, field replaceable. This pin is AC coupled and matched to 50 Ohms.	
2	RFOUT & RF Ground	RF output connector, SMA female. This pin is AC coupled and matched to 50 Ohms.	
3	GND	Power supply ground.	
4	+Vdc	Positive power supply voltage for the amplifier. (+14V to +16V)	+Vdc O
5	-Vdc	Negative power supply voltage for the amplifier. (-5V to -16V)	





# SINGLE STAGE POWER AMPLIFIER MODULE, 10 MHz - 6 GHz

#### **Outline Drawing**



## Package Information

C-17

Package Type

NOTES:

- 1. PACKAGE, COVER MATERIAL: ALUMINUM
- 2. FINISH: GOLD PLATE OVER NICKEL PLATE.
- 3. ALL DIMENSIONS ARE IN INCHES [MILLIMETERS].
- 4. TOLERANCES:
- 4.1 .XX = ±.02 4.2 .XXX = ±.010
- 5. MARK LOT NUMBER ON 0.080 X 0.250 LABEL WHERE SHOWN, WITH 0.030" MIN TEXT HEIGHT.



SINGLE STAGE POWER AMPLIFIER MODULE, 10 MHz - 6 GHz





Notes: