

1.5:1 Flux Coupled Transformer 5-350MHz



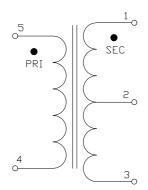
MABA-007766-CF28A0 V1P

Features

- Surface Mount
- 1.5:1 Impedance
- Excellent amplitude and phase balance
- 260°C Reflow Compatible
- RoHS* Compliant
- RoHS version of MABAES0025.
- Available on Tape and Reel. Reel quantity 2000

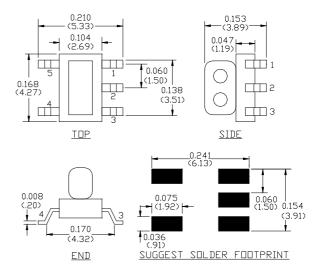
Description

M/A-COM's MABA-007766-CF28A0 is a 1.5:1 RF transformer in a low cost, surface mount package. Ideally suited for high volume CATV/Broadband applications. Typical applications include single to balanced mode conversion and impedance matching.



Case Style: SM-138

Schematic



Dimensions in inches [mm] Tolerance: .xx ± .02, .xxx ± .010

Pin Configuration

1

Pin No.	Function	
1	Secondary Dot	
2	Secondary CT	
3	Secondary	
4	Primary	
5	Primary Dot	

Note: Reference Application Note M513 for reel size information.

* Restrictions on Hazardous Substances, European Union Directive 2002/95/EC.

ADVANCED: Data Sheets contain information regarding a product M/A-COM Technology Solutions is considering for development. Performance is based on target specifications, simulated results, and/or prototype measurements. Commitment to develop is not guaranteed. PRELIMINARY: Data Sheets contain information regarding a product M/A-COM Technology Solutions has under development. Performance is based on engineering tests. Specifications are likely for the final field of the final field of the final field of the final field of the method.


Solutions has under development. Performance is based on engineering tests. Specifications are typical. Mechanical outline has been fixed. Engineering samples and/or test data may be available. Commitment to produce in volume is not guaranteed. Ordering Information

Part Number	Package		
MABA-007766-CF28A0TR	2000 piece reel		
MABA-007766-CF28TB	Customer Test Board		

North America Tel: 800.366.2266
 Europe Tel: +353.21.244.6400
 India Tel: +91.80.4155721
 China Tel: +86.21.2407.1588

Visit www.macomtech.com for additional data sheets and product information.

 $\it M/A-COM$ Technology Solutions Inc. and its affiliates reserve the right to make changes to the product(s) or information contained herein without notice.





1.5:1 Flux Coupled Transformer 5-350MHz



MABA-007766-CF28A0 V1P

Electrical Specifications: $T_A = 25^{\circ}C$, $Z_0 = 50\Omega$

Parameter	Test Conditions	Units	Min	Тур	Max
Insertion Loss	5 - 200 MHz 200 - 350 MHz	dB dB	-	0.7 1.4	1.0 2.0
Amplitude Imbalance	5 - 200 MHz 200 - 350 MHz	dB dB	-	±0.2 ±0.4	±0.5 ±1.0
Phase Imbalance	5 - 200 MHz 200 - 350 MHz	0 0	-	±1.0 ±2.0	±2.0 ±3.0

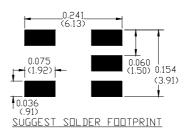
Absolute Maximum Ratings ^{1,2}

Parameter	Absolute Maximum		
Max Input Power	250mW		
DC current	200mA		
Operating Temperature	-40°C to +85°C		
Storage Temperature	-40°C to +85°C		

1. Exceeding any one or combination of these limits may cause permanent damage to this device.

 M/A-COM does not recommend sustained operation near these survivability limits.

Recommended PCB Configuration



ADVANCED: Data Sheets contain information regarding a product M/A-COM Technology Solutions is considering for development. Performance is based on target specifications, simulated results, and/or prototype measurements. Commitment to develop is not guaranteed. **PRELIMINARY**: Data Sheets contain information regarding a product M/A-COM Technology Solutions has under development. Performance is based on engineering tests. Specifications are the based on engineering tests.

typical. Mechanical outline has been fixed. Engineering samples and/or test data may be available. Commitment to produce in volume is not guaranteed.

India Tel: +91.80.4155721
 China Tel: +86.21.2407.1588
 Visit www.macomtech.com for additional data sheets and product information.

• North America Tel: 800.366.2266 • Europe Tel: +353.21.244.6400

 $\it M/A-COM$ Technology Solutions Inc. and its affiliates reserve the right to make changes to the product(s) or information contained herein without notice.

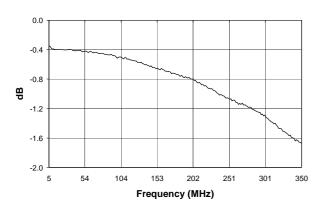
2



1.5:1 Flux Coupled Transformer 5-350MHz

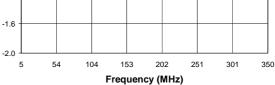
Typical Performance Curves: $T_A = 25^{\circ}C$, $Z_0 = 50\Omega$

Insertion Loss 1: From pin 5 to pin 1

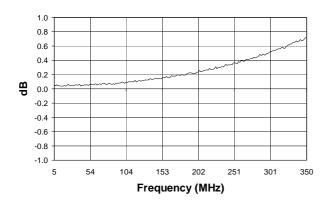


0.0 -0.4 -0.8 -1.2

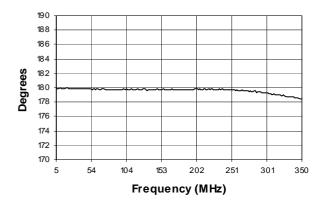
Insertion Loss 2: From pin 5 to pin 3



Amplitude Unbalance



Phase Balance



3

ADVANCED: Data Sheets contain information regarding a product M/A-COM Technology Solutions is considering for development. Performance is based on target specifications, simulated results, and/or prototype measurements. Commitment to develop is not guaranteed. **PRELIMINARY:** Data Sheets contain information regarding a product M/A-COM Technology Solutions has under development. Performance is based on engineering tests. Specifications are typical. Mechanical outline has been fixed. Engineering samples and/or test data may be available. Commitment to produce in volume is not guaranteed.

- • North America Tel: 800.366.2266
 • Europe Tel: +353.21.244.6400

 • India Tel: +91.80.4155721
 • China Tel: +86.21.2407.1588
- Visit www.macomtech.com for additional data sheets and product information.

M/A-COM Technology Solutions Inc. and its affiliates reserve the right to make changes to the product(s) or information contained herein without notice.



MABA-007766-CF28A0 V1P