EVERLIGHT ELECTRONICS CO., LTD.

Technical Data Sheet

EVERLIGHT

1.9mm Round Subminiature Lead LEDs

Features

- Package in 12mm tape on 7" diameter reels.
- Compatible with automatic
 - placement equipment.
- EIA Std. package.
- Mono-color type.
- Pb-free
- The product itself will remain within

RoHS compliant version.

Descriptions

- The 91-21 SMD taping is much smaller than leaded components . Thus enable smaller board size. Higher packing density. Reduced storage space and finally smaller equipment to be obtained.
- Besides, light weight makes them ideal for miniature applications.
- Furthermore by automation assembly machines the accuracy is anticipated.

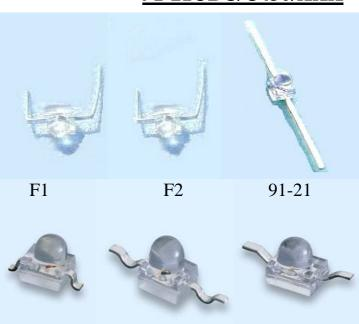
Applications

- Small indicator for indoor applications.
- Flat backlight for LCD, switches and symbols.
- Indicator and backlight in office equipment.
- Indicator and backlight for battery driven equipment.
- Indicator and backlight for audio and video equipment.
- Automotive : backlighting in dashboards and switches.
- Telecommunication : indicator and backlighting in telephone and fax.

Device Selection Guide

Chip			
Material	Emitted Color	Lens Color	
GaN/Sic	Purplish Blue	Water Clear	

Everlight Electronics Co., Ltd. **Device No. : DLE-912-325**



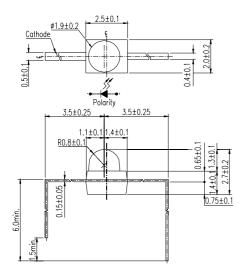
F7/TR7 F9/TR9

<u>91-21UBC/C430/XXX</u>

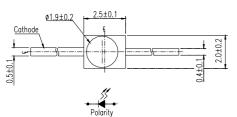
F10/TR10

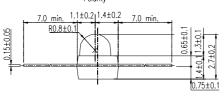


Package Outline Dimensions

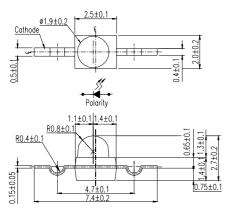




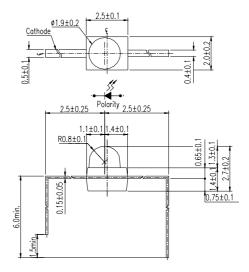




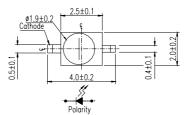


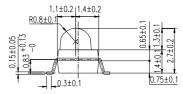


91-21F9/TR9

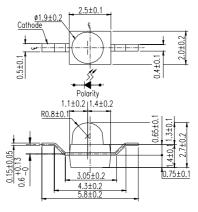








91-21F7/TR7



91-21F10/TR10

Everlight Electronics Co., Ltd. **Device No. : DLE-912-325**

http://www.everlight.com Prepared date: 07-29-2005 Rev. 2.1 Page: 2 of 10 Prepared by: Forrest Chen

Absolute Maximum Ratings (Ta=25°C)

Parameter	Symbol	Rating	Unit
Reverse Voltage	VR	5	V
Forward Current	IF	30	mA
Operating Temperature	Topr	-40 ~ +85	°C
Storage Temperature	Tstg	-40 ~ +100	°C
Soldering Temperature	Tsol	260 for 5 Sec.	°C
Electrostatic Discharge	ESD	1000	V
Power Dissipation	Pd	130	mW
Peak Forward Current(Duty 1/10 @ 1KHz)	IFP	70	mA

Electro-Optical Characteristics (Ta=25°C)

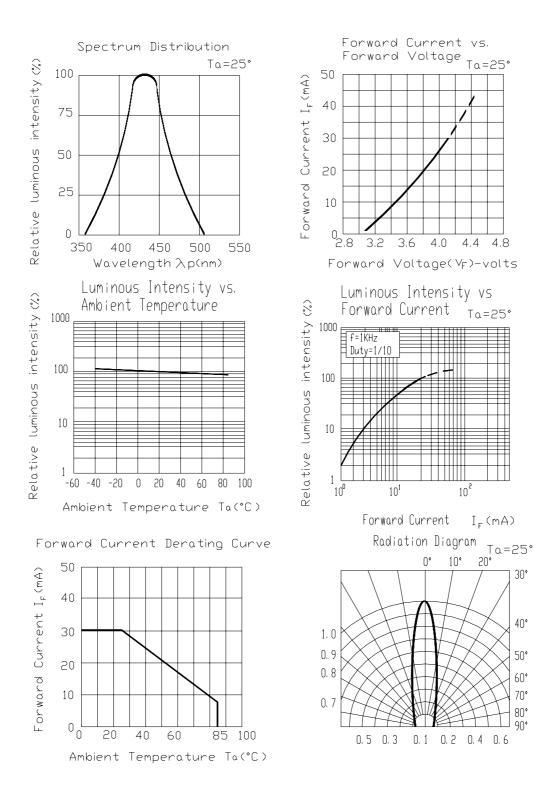
Parameter	Symbol	MIN.	TYP.	MAX.	Unit	Condition	
Luminous Intensity	Iv	160	203		mcd		
Viewing Angle	$2 \theta 1/2$		25		deg	IF=20mA	
Peak Wavelength	λp		428		nm		
Dominant Wavelength	λd		466		nm		
Spectrum Radiation Bandwidth	$ riangle \lambda$		65		nm		
Forward Voltage	VF		3.8	4.5	V		
Reverse Current	Ir			10	μA	VR=5V	

Everlight Electronics Co., Ltd. **Device No. : DLE-912-325**

http://www.everlight.com Prepared date: 07-29-2005 Rev. 2.1 Page: 3 of 10 Prepared by: Forrest Chen



Typical Electro-Optical Characteristics Curves



Everlight Electronics Co., Ltd. **Device No. : DLE-912-325**

http://www.everlight.com Prepared date: 07-29-2005 Rev. 2.1 Page: 4 of 10 Prepared by: Forrest Chen

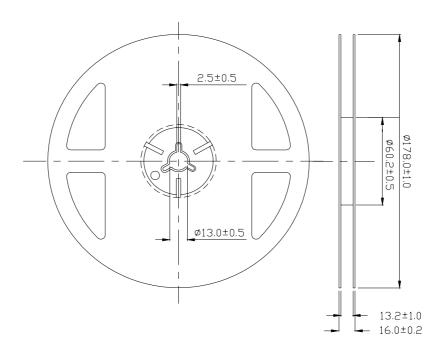


Label explanation

- **CAT: Luminous Intensity Rank**
- HUE: Dom. Wavelength Rank
- **REF: Forward Voltage Rank**



Reel & Carrier Tape Dimensions

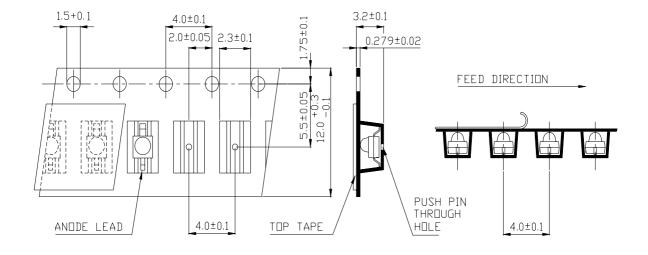


Everlight Electronics Co., Ltd. **Device No. : DLE-912-325**

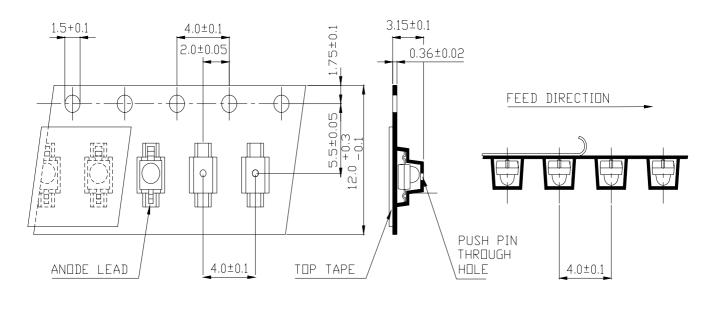
http://www.everlight.com Prepared date: 07-29-2005 Rev. 2.1 Page: 5 of 10 Prepared by: Forrest Chen



Loaded quantity per reel 1000 PCS/reel



TR7



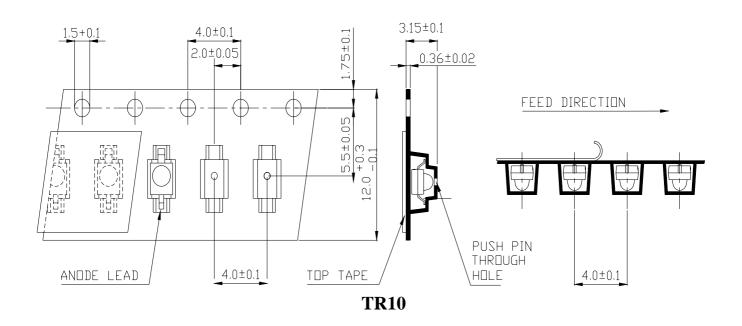
TR9

Everlight Electronics Co., Ltd. **Device No. : DLE-912-325**

http://www.everlight.com Prepared date: 07-29-2005 Rev. 2.1 Page: 6 of 10 Prepared by: Forrest Chen

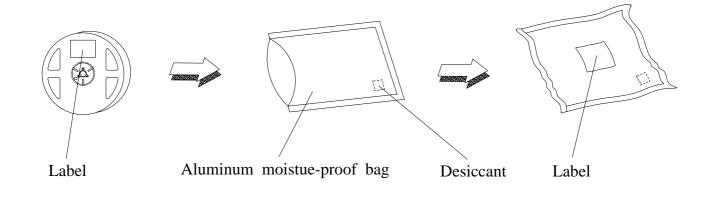


Loaded quantity per reel 1000 PCS/reel



Unit :mm

Moisture Resistant Packaging



Everlight Electronics Co., Ltd. **Device No. : DLE-912-325**

http://www.everlight.com Prepared date: 07-29-2005 Rev. 2.1 Page: 7 of 10 Prepared by: Forrest Chen



Reliability Test Items And Conditions

The reliability of products shall be satisfied with items listed below.

Confidence level : 90 %

LTPD : 10 %

No.	Items	Test Condition	Test Hours/Cycles	Sample Size	Ac/Re
1	Reflow Soldering	Temp. : 260°C±5°C Min. 5 sec.	6 Min.	22 Pcs.	0/1
2	Temperature Cycle	H : +100°C 15 min. $\int 5 \text{ min.}$ L : -40°C 15 min.	300 Cycles	22 Pcs.	0/1
3	Thermal Shock	H: +100°C 5 min. $\int 10 \sec.$ L: -10°C 5 min.	300 Cycles	22 Pcs.	0/1
4	High Temperature Storage	Temp. : 100°C	1000 Hrs.	22 Pcs.	0/1
5	Low Temperature Storage	Temp. : -40°℃	1000 Hrs.	22 Pcs.	0/1
6	DC Operating Life	IF = 20 mA	1000 Hrs.	22 Pcs.	0/1
7	High Temperature / High Humidity	85℃/85%/RH	1000 Hrs.	22 Pcs.	0/1

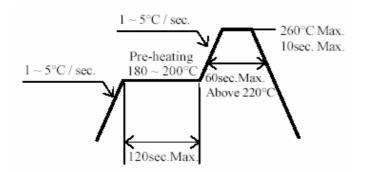


Precautions For Use

1. Over-current-proof

Customer must apply resistors for protection, otherwise slight voltage shift will cause big current change (Burn out will happen).

- 2. Storage
 - 2.1 Do not open moisture proof bag before the products are ready to use.
 - 2.2 Before opening the package, the LEDs should be kept at 30° C or less and 90%RH or less.
 - 2.3 The LEDs should be used within a year.
 - 2.4 After opening the package, the LEDs should be kept at 30° C or less and 70%RH or less.
 - 2.5 The LEDs should be used within 168 hours (7 days) after opening the package.
 - 2.6 If the moisture absorbent material (silica gel) has faded away or the LEDs have exceeded the storage time, baking treatment should be performed using the following conditions.
 Baking treatment : 60±5°C for 24 hours.
- 3. Soldering Condition
- 3.1 Pb-free solder temperature profile



- 3.2 Reflow soldering should not be done more than two times.
- 3.3 When soldering, do not put stress on the LEDs during heating.
- 3.4 After soldering, do not warp the circuit board.

4. Soldering Iron

Each terminal is to go to the tip of soldering iron temperature less than 280° C for 3 seconds within once in less than the soldering iron capacity 25W. Leave two seconds and more intervals, and do soldering of each terminal. Be careful because the damage of the product is often started at the time of the hand solder.

Everlight Electronics Co., Ltd. **Device No. : DLE-912-325**

http://www.everlight.com Prepared date: 07-29-2005 Rev. 2.1 Page: 9 of 10 Prepared by: Forrest Chen



EVERLIGHT ELECTRONICS CO., LTD.

91-21UBC/C430/XXX

5.Repairing

Repair should not be done after the LEDs have been soldered. When repairing is unavoidable, a double-head soldering iron should be used (as below figure). It should be confirmed beforehand whether the characteristics of the LEDs will or will not be damaged by repairing.

EVERLIGHT ELECTRONICS CO., LTD. Office: No 25, Lane 76, Sec 3, Chung Yang Rd, Tucheng, Taipei 236, Taiwan, R.O.C *Tel:* 886-2-2267-2000, 2267-9936 *Fax:* 886-2267-6244, 2267-6189, 2267-6306 *http://www.everlight.com*

Everlight Electronics Co., Ltd.

Device No. : DLE-912-325

http://www.everlight.com

Prepared date: 07-29-2005

Rev. 2.1 Page: 10 of 10

Prepared by: Forrest Chen