

THE CONNOR-WINFIELD CORP.

2111 COMPREHENSIVE DRIVE. AURORA IL 60505 FAX (630) 851-5040. PHONE (630) 851-4722. /WWW.CONWIN.COM



PRODUCT DATA SHFFT

TABLE 1.0

TABLE 4.0

TABLE 5.0

PIN DIP 5.0V STRATUM 3 HCMOS OCVCXO



ABSOLUTE	MAXIMUM	RATINGS
----------	---------	---------

PARAMETER	UNITS	MINIMUM	NOMINAL	MAXIMUM	UNITS	NOTE
Storage Temperature		-40	-	85	°C	
Supply Voltage	(Vcc)	-0.5	-	7.0	Vdc	
Control Voltage	(Vc)	-0.5	-	7.0	Vdc	

OPERATING SPECIFICATIONS TABLE 2.0						TABLE 2.0
PARAMETER		MINIMUM	NOMINAL	MAXIMUM	UNITS	NOTE
Center Frequency	(Fo)	1.544	-	38.88	MHz	
Frequency Calibration		-1.5		1.5	ppm	1, 4
Frequency vs. change in Temperature		-0.25	-	0.25	ppm	2
Frequency vs. change in Supply Voltage		-0.05	-	0.05	ppm	3
Aging (Daily)		-30	-	30	ppb	4
Aging (10 Years)		-2.5	-	2.5	ppm	
Total Frequency Tolerance		-3.0	-	3.0	ppm	5
Operating Temperature Range		0	-	70	°C	
Supply Voltage	(Vcc)	4.75	5.00	5.25	Vdc	
Supply Current	(Icc)	-	-	300	mA	
Jitter (BW=10Hz to 20MHz)		-	-	3	ps rms	
Allan Variance (1 second)		-	5.00E-10	-		
SSB Phase Noise at 10Hz offset		-	-90	-	dBc/Hz	
SSB Phase Noise at 10KHz offset		-	-130	-	dBc/Hz	
Start Up Time: Oscillator		-	-	10	mS	
Warm Up Time		-	-	5	Minutes	6
TDEV @ 1.0 Sec.		-	-	1	nS	
TDEV @ 4.0 Sec.		-	-	2	nS	

INTPUT	CHARACTERISTICS	

INTPUT CHARACTERISTICS						TABLE 3.0
PARAMETER		MINIMUM	NOMINAL	MAXIMUM	UNITS	NOTE
Control Voltage Range	(Vc)	0.5	2.0	4.1	Vdc	
Frequency at Vc=0.5 Vdc		-	-7	-5	ppm	7
Frequency at Vc=4.1 Vdc		5	7	-	ppm	7
Slope of Frequency Adjust		2.8	-	-	ppm/V	
Input Impedance		100k	-	-	Ohm	

HCMOS OUTPUT CHARACTERISTICS

· · · · · · · · · · · · · · · · · · ·						IABLE 4.0
PARAMETER		MINIMUM	NOMINAL	MAXIMUM	UNITS	NOTE
LOAD		12	15	18	pf	
Voltage (High)	(Voh)	4.5	-	-	Vdc	
(Low)	(Vol)	-	-	0.4	Vdc	
Current (High)	(loh)	-4		-	mA	
(Low)	(loh)	-	-	4	mA	
Duty Cycle at 50% of Vcc		45	50	55	%	
Rise / Fall Time 10% to 90%		-	-	6	nS	

PACKAGE CHARACTERISTICS

14 pin DIP, hermetically sealed, grounded case, welded package Package

Notes:

- 1) Initial calibration @ 25°C, Vc=2.0V.
- Frequency stability, 0 to 70°C, referenced to 25°C. 2)
- Frequency stability per 5% change in supply voltage. 3)
- At the time of shipment after 48 hours of operation.
- Inclusive of operating temperature range, supply voltage change, load change, shock and vibration, 10 years aging, Vc=2.0V.
- Measured @ 25°C, within 5 minutes, the unit will be within +/-0.1ppm of its reference frequency, measured after 30 minutes of continuous operation at a stable 25 °C
- 7) Referenced to Fo @ 25°C, Positive Transfer Characteristic.

OVA5AA1AB

DESCRIPTION

The Connor-Winfield OVA5AA1AB is a hermetically sealed 14 Pin DIP, 5.0V Oven Controlled Voltage Controlled Crystal Oscillator (OCVCXO) HCMOS/TTL Compatible. The OVA5AA1AB is designed for a higher stability Stratum 3 application requiring low jitter and tight stability.

FEATURES

5.0V OPERATION

LOW JITTER <3pS RMS

FREQUENCY STABILITY: ±0.25ppm

TEMPERATURE RANGE: 0 to 70°C

FREQUENCY TOLERANCE OF ±3.0ppm **OVER TEN YEARS**

HERMETICALLY SEALED 14 PIN DIP **PACKAGE**

RoHS COMPLIANT / LEAD FREE

ORDERING INFORMATION

OVA5AA1AB 38.88MHz CENTER OCXO FREQUENCY

Specifications subject to change without notice.



2111 COMPREHENSIVE DRIVE. AURORA, IL 60505. FAX (630) 851-5040. PHONE (630) 851-4722. /WWW.CONWIN.COM



PRODUCT DATA SHEET

CRYSTAL CONTROLLED OSCILLATORS

ENVIRONMENTAL CHARACTERISTICS

Temperature Cycle: Per MIL-STD-883, Method 1010, Condition B. -55°C to 125°C, 20 cycles,10 minute dwell, 1m inute transition.

Gross Leak Test: Per MIL-STD-202, Method 112, Condition D. No bubbles in flourinert (FC-43) at 125°C ±5°C for 20 seconds.

SOLDERING

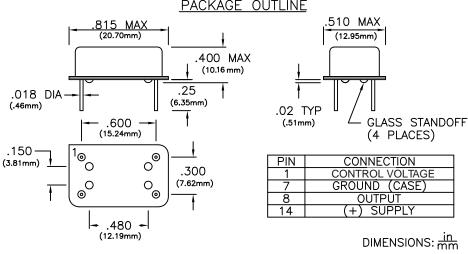
Pin Solderability: Per MIL-STD-883, Method 200. 8 hour steam age prior to 254°C ±5°C Solder pot dip, 95% Coverage. Resistance to Solder Heat: Per MIL-STD-202, Method 210, Condition C. Wave: Topside board-mount product, 260°C ±5°C for 20 Seconds.

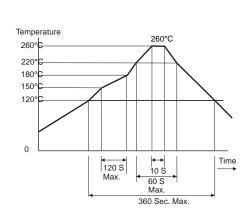
MECHANICAL CHARACTERISTICS

<u>Vibration</u>: Per MIL-STD-202, Method 204, Condition A. 10G's peak, 10Hz to 500Hz, 15mi nute cycles 12 times each perpendicular axis.

Shock: Per MIL-STD-202, Method 213, Condition D. 500G's, 1ms, half sine, 3 shocks per direction. Moisture Resistance: Per MIL-STD-202, Method 106. 95% RH @ 65°C, 10 cycles 10°C to 65°C.

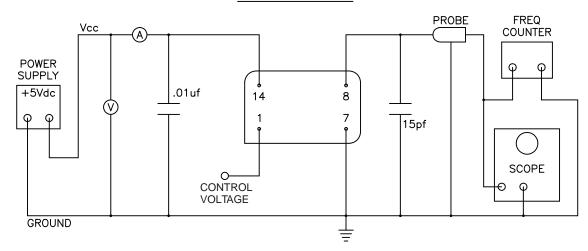
PACKAGE OUTLINE





SOLDER PROFILE

TEST DIAGRAM



Specifications subject to change without notice.