

DB LECTRO[°]Z Composants électroniques Electronic components

Brilliance Technologies Co.,Ltd.

BriLux 1W Emitter BTP-89XXCG-XX-X/X

Cathode(-)

Package I



[Note 1]

Features

- Highest Lumen Per Watt
- Long Operational Life
- White or Black Housing
- Superior ESD Protection
- Instant Light (less than 100ns)
- Compatible to Luxeon's "Lambertian"

Applications

- Accent Light/Down Light/Spot Light
- Automotive Exterior/Interior Light
- Large Area LCD Backlights
- Reading Light
- Marine/Miner's Lighting
- Portable Flashlight/ General Lighting

Optical Characteristics at TJ=25°C, IF=350mA

PART NUMBER	Emitting LED Chip Color Material	Lens	Wavelength (nm) CCT (K) Range		Drive Voltage @ 350mA	Luminous Flux (Im) @350mA	VIEW ANGLE 2θ _{1/2}	
		Material	Color	Min	Max	Тур.	Тур.	(deg)
BTP-89NRCG-XX-X/X	Normal Red	AllnGaP	Water Clear	620	630	2.20V	27 lm	140
BTP-89AMCG-XX-X/X	Amber	AllnGaP	Water Clear	610	620	2.20V	30 lm	140
BTP-89YECG-XX-X/X	Yellow	AllnGaP	Water Clear	585	595	2.20V	25 lm	140
BTP-89BLCG-XX-X/X	Blue	AllnGaN	Water Clear	460	475	3.50V	7 lm	140
BTP-89PGCG-XX-X/X	Green	AllnGaN	Water Clear	515	535	3.20V	25 lm	140
BTP-89WWCG-XX-X/X	Warm White	AllnGaN	Water Clear	2800K	3800K	3.50V	20 lm	140
BTP-89WHCG-XX-X/X	White	AllnGaN	Water Clear	5000K	8000K	3.50V	25 lm	140

Notes:

1) Picture for illustration purpose only. Please refer to outline dimension for actual package size.

2) Flux is measured with the accuracy of $\pm 15\%$. Please refer to Flux Selection Guide

3) CCT is measured with the accuracy of \pm 400K. Please refer to CCT Selection Guide

4) V_F is measured with the accuracy of $\pm 0.15V$. Please refer to V_F Selection Guide

Package Dimension

9.86±0.30

Note: Lens is low dome profile

Anode(+)

Tolerance: ± see spec Unit: mm





BriLux 1W Lambertian Emitter

BTP-89XXCG-XX-X/X

Absolute Maximum Ratings at T_J=25°C

Parameter	Red/Amber/Yellow	White/Blue/Green
Power Dissipation (W)	0.77	1.22
DC Forward Current (mA) ^[1]	350	350
Peak Pulsed Forward Current (mA) ^[4]	1000	1000
Average Forward Current (mA)	350	350
Reverse Voltage (V)	5	5
Reverse Current (uA)	50	50
ESD Sensitivity (V) [2]	2,000	2,000
LED Junction Temperature at 350mA (°C) ^[3]	125	125
Thermal Resistance Junction to Board (°C/W)	15	15
Temperature Coefficient of V _F (mV/°C)	-2	-2
Storage Temperature (°C)	-40 to +120	-40 to +120
Operating Temperature (°C)	-30 to +110	-30 to +110
Lead Soldering Temperature (°C) ^[4]	240°C for 5 seconds max	240°C for 5 seconds max

Application Notes:

- 1. Proper forward current must be observed to maintain the junction temperature below maximum rating
- 2. Although all products listed are class one ESD protection (+/- 2KV by HBM mode), care must be fully taken when handling products
- 3. Specification is subjected to change for improvements without notice.
- 4. Test conditions: tp≤10us, duty cycle = 0.005
- CAUTION: When lighting up, the emitter will become very hot if it is not attached to a heat sink.
 Please provide proper heat management to prevent damage to the emitter.

WARNING

This range of LEDs is produced with die having a high radiant flux. Care must be taken when viewing the product at close range as the light may be intense enough to cause damage to the human eye.

Note: Industry standard procedures regarding static must be observed when handling this product.





BriLux 1W Lambertian Emitter

BTP-89XXCG-XX-X/X

CCT, Flux and V_F Selection Guide (@ I_F=350mA)

BTP-89XXCG-XX-X/W/B

► White Housing (Optional: B=Black)

Wavelength Ranks Selection

Color	Bin	λ _D (nm)		
COIOI	ЫП	Min	Max	
Blue	B5	460	465	
	B6	465	470	
Diue	B7	470	475	
	XX	460 – 475		
	G6	515	520	
	G7	520	525	
Green	G8	525	530	
	G9	530	535	
	XX	515 – 535		
Red	XX	620 - 630		
Amber	XX	610 – 620		
Yellow	XX	585 – 595		

CCT Ranks Selection

Color	Bin	CCT(K)		
Temp	ЫП	Min	Max	
Warm White	00	2800	3300	
	01	3300	3800	
	XX	2800K – 3800K		
White	02	5000	6000	
	03	6000	7000	
	04	7000	8000	
	XX	5000K – 8000K		

Flux Ranks Selection

Color	Bin	Flux (lumens)		
Blue	Н	4.5~6		
	J	6~8		
	Κ	8~10		
	X	Default Full Range		
	Μ	14~18		
Red	Ν	18~23		
Amber Yellow Green White	Р	23~30		
	Q	30~39		
	R	39~50		
	Χ	Default Full Range		

V_F Ranks Selection

Color	Bin	V _F (V)		
COIOI	Dill	Min	Max	
Red Amber Yellow	V04	2.0	2.2	
	V05	2.2	2.4	
	V06	2.4	2.6	
	V07	2.6	2.8	
	VXX(Full)	2.0~2.8		
	V08	2.8	3.0	
	V09	3.0	3.2	
White Blue Green	V10	3.2	3.4	
	V11	3.4	3.6	
	V12	3.6	3.8	
	VXX(Full)	2.8~3.8		

(Please specify on order, otherwise, default full range of V_F)



DBLECTRUŽ Composants électroniques Electronic components



BriLux 1W Lambertian Emitter

BTP-89XXCG-XX-X/X

Typical Radiation Pattern for Lambertian Emitter

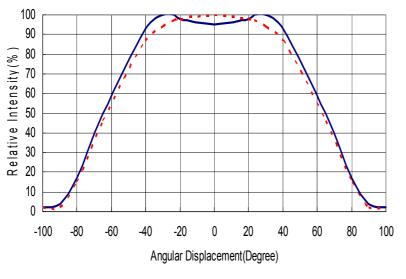
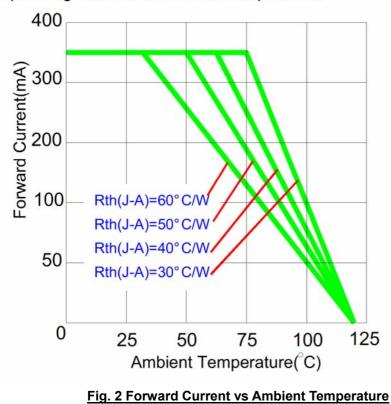


Fig. 1 Typical Radiation Pattern



Operating Current & Ambient Temperature





BriLux 1W Lambertian Emitter

BTP-89XXCG-XX-X/X

Operating Current & Forward Voltage

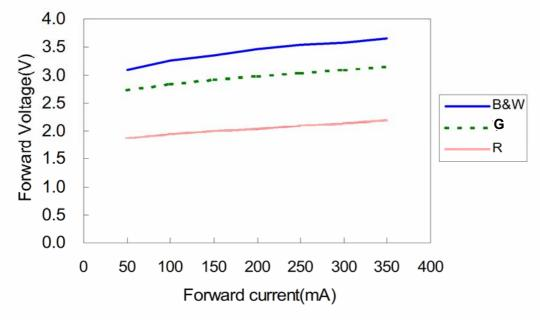
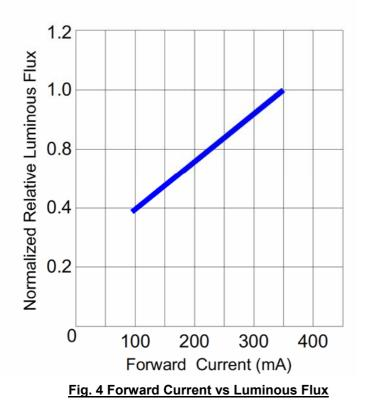


Fig. 3. Forward Current vs Forward Voltage

Current & Luminous Flux







BriLux 1W Lambertian Emitter BTP-89XXCG-XX-X/X

RONIC COMPONENTS

Important Notes:

- The information contained herein is presented only as a Guide for the application of our products. Brilliance Technologies assumes no responsibility for any infringement of intellectual property or other rights of the third parties which may result from its use.
- Brilliance Technologies continually improves the quality of our products. Nevertheless, semiconductor devices in general can malfunction or fail due to their inherent electrical sensitivity and vulnerability to physical stress. It is the responsible of the customer, when using Brilliance Technologies products, to comply with the standard of safety in making a safe design for the entire system, and to avoid situations in which a malfunction or failure of such Brilliance Technologies products cause loss of human life, bodily injury or damage to property.
- Brilliance Technologies products listed in this data sheet are intended for usage in general electronics and/or non-commercial or industrial lighting products. These products are neither intended nor warranted for usage in equipment that requires extraordinarily high quality and/or reliability or a malfunction or failure of which may cause loss of human life or bodily injury.
- In developing your design, please ensure that Brilliance Technologies products are used within specified operating ranges as set forth in the most recent Brilliance Technologies data sheets.

BT-Rev. 1.0B20040917 Specifications are subject to change for improvement without notice. Copyright © 2003 Brilliance Technologies Co., Ltd. All rights reserved.