

SLD238VL

Index-Guided High Power AlGaAs Laser Diode

Description

The SLD238VL is a high-power, index-guided AlGaAs laser diode.

Features

- High power
- Low current consumption
- Small astigmatism
- Small package (\u00e95.6mm)

Applications

Optical pickup for CD-R/RW

Structure

AlGaAs quantum well structured laser diode

Recommended Operating Optical Power Output 90mW

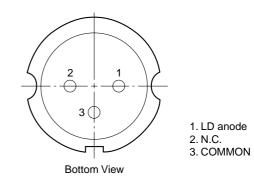
Absolute Maximum Ratings

 Optical power output 	Poma	х	100	mW (CW	')		
			150	mW (Pul	se)		
	Pulse width 200ns or less						
			Duty 50% or less				
 Reverse voltage 	Vr	LD	2		V		
 Operating temperature 	Topr		-10 to +7	70	°C	(Pulse Operation)	
 Storage temperature 	Tstg		-40 to +8	35	°C		

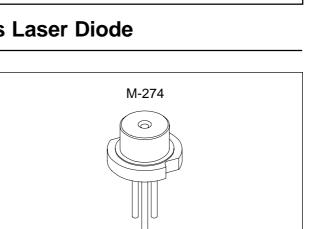
Connection Diagram



Pin Configuration



Sony reserves the right to change products and specifications without prior notice. This information does not convery any license by any implication or otherwise under any patents or other right. Application circuits shown, if any, are typical examples illustrating the operation of the devices. Sony cannot assume responsibility for any problems arising out of the use of these circuits.



Optical and Electrical Characteristics (Tc = 25°C)

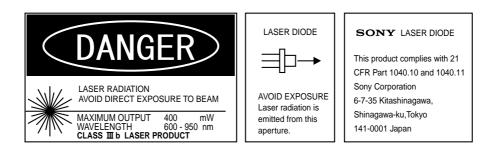
Tc: Case temperature

Item		Symbol	Conditions	Min.	Тур.	Max.	Unit
Threshold current		lth	CW	23	30	40	mA
Operating current		Іор	CW, Po = 90mW	100	120	140	mA
Operating volt	age	Vop	CW, Po = 90mW		2.0	2.3	V
Wavelength		λρ	CW, Po = 90mW	779	784	789	nm
Differential efficiency		ησ	CW, Po = 90mW	0.7	1.0	1.3	mW/mA
Radiation angle	Paralell	θ//	CW, Po = 90mW	7.4	8.3	9.8	deg
	Perpendicular	θ⊥	CW, Po = 90mW	14.0	16.5	19.0	deg
Astigmatism		As	CW, Po = 90mW	-6	—	0	μm
Positional accuracy	Angle	Δφ//	CW, Po = 90mW		—	±1.6	deg
		$\Delta \phi \bot$	CW, Po = 90mW		_	±2.5	deg
	Position	$\Delta X, \Delta Y, \Delta Z$		_		±80	μm

Notes on Operation

Care should be taken for the following points when using this product.

(1) This product corresponds to a Class 3B product under IEC60825-1 and JIS standard C6802 "Laser Product Emission Safety Standards".



(2) Eye protection against laser beams

Take care not to allow laser beams to enter your eyes under any circumstances. For observing laser beams, ALWAYS use safety goggles that block laser beams. Usage of IR scopes, IR cameras and fluorescent plates is also recommended for monitoring laser beams safely.

(3) Gallium Arsenide

This product uses gallium arsenide (GaAs). This is not a problem for normal use, but GaAs vapors may be potentially hazardous to the human body. Therefore, never crush, heat to the maximum storage temperature or higher, or place the product in your mouth.

In addition, the following disposal methods are recommended when disposing of this product.

- 1. Engaging the services of a contractor certified in the collection, transport and intermediate treatment of items containing arsenic.
- 2. Managing the product through to final disposal as specially managed industrial waste which is handled separately from general industrial waste and household waste.

(4) Prevention of surge current and electrostatic discharge

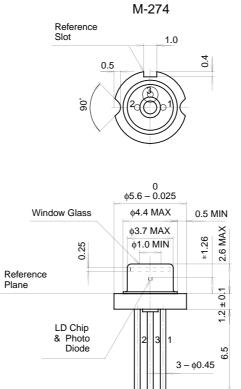
Laser diodes are most sensitive to electrostatic discharge among semiconductors. When a large current is passed through the laser diode for even an extremely short time, the strong light emitted from the laser diode promotes deterioration and then destruction of the laser diode. Therefore, note that surge current should not flow to the laser diode driving circuit from switches and others. Also, if the laser diode is handled carelessly, it may be destroyed instantly because electrostatic discharge is easily applied by a human body. Therefore, be extremely careful about overcurrent and electrostatic discharge.

(5) Use for special applications

This product is not designed or manufactured for use in equipment used under circumstances where failure may pose a risk to life and limb, or result in significant material damage, etc.

Consult your Sony sales representative when investigating use for medical, vehicle, nuclear power control or other special applications. Also, use the power supply that was designed not to exceed the optical power output specified at the absolute maximum ratings.

Package Outline Unit: mm



*Optical Distance = 1.35 ± 0.08

SONY CODE	M-274	PACKAGE MASS	0.3g	
EIAJ CODE				<u> </u>
JEDEC CODE				