EVERLIGHT ELECTRONICS CO.,LTD.

Technical Data Sheet

1206 Package Chip LED (1.1 mm Height)

23-21/R8C-AN2Q1B/2T

Features

- Package in 8mm tape on 7" diameter reel.
- Compatible with automatic placement equipment.
- Compatible with infrared and vapor phase reflow solder process.
- Mono-color type.
- Pb-free.
- The product itself will remain within RoHS complaint version

Descriptions

- The 23-21 SMD Taping is much smaller than lead frame type components, thus enable smaller board size, higher packing density, reduced storage space and finally smaller equipment to be obtained.
- Besides, lightweight makes them ideal for miniature applications. etc.

Applications

- Backlighting in dashboard and switch.
- Telecommunication: indicator and backlighting in telephone and fax.
- Flat backlight for LCD, switch and symbol.
- General use.

Device Selection Guide

David NIa	Chip	F:44.4 C.1	Resin Color	
Part No.	Material	Emitted Color		
23-21/R8C-AN2Q1B/2T	AlGaInP	Deep Red	Water Clear	



Everlight Electronics Co., Ltd. Device No:SZDSE-231-R01

Prepared date:20-Mar-2007

http://www.everlight.com

Prepared by:Men Qingling Release Date:2008-09-20 00:16:11.0

Page: 1 of 10

LifecyclePhase:正式發行

: 1

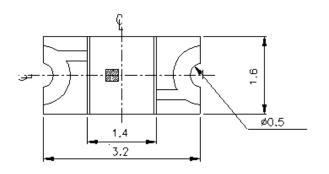
Revision

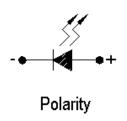
Expired Period: Forever

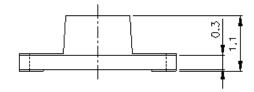
Rev.1



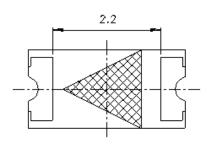
Package Outline Dimensions

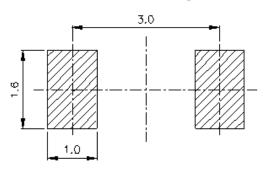






For reflow soldering (Propose)





Notes: Tolerances Unless Dimension ±0.1mm,Unit = mm

Everlight Electronics Co., Ltd.

Device No:SZDSE-231-R01

Revision: 1

LifecyclePhase:正式發行

http://www.everlight.com

Rev.1

Page: 2 of 10

Prepared date: 20-Mar-2007

07 Prepared by:Men Qingling Release Date:2008-09-20 00:16:11.0

Expired Period: Forever



Absolute Maximum Ratings (Ta=25)

Parameter	Symbol	Rating	Unit
Reverse Voltage	V_R	5	V
Forward Current	I_{F}	25	mA
Peak Forward Current (Duty 1/10 @1KHz)	I_{F}	60	mA
Power Dissipation	P_d	60	mW
Electrostatic Discharge(HBM)	ESD	2000	V
Operating Temperature	Topr	- 40 ∼ +85	
Storage Temperature	Tstg	-40~ +90	
Soldering Temperature	Tsol	Reflow Soldering Hand Soldering:	,

Electro-Optical Characteristics (Ta=25)

Parameter	Symbol	Min.	Тур.	Max.	Unit	Condition
Luminous Intensity	I_{v}	36.0		90.0	mcd	
Viewing Angle	$2\theta_{1/2}$		130	10-7-11	deg	
Peak Wavelength	λ_{p}		650	77	nm	I 20 A
Dominant Wavelength	$\lambda_{ m d}$	629.5		645.5	nm	I _F =20 mA
Spectrum Radiation Bandwidth	λ		20		nm	
Forward Voltage	V_{F}	1.75		2.35	V	
Reverse Current	I_R			10	μΑ	V _R =5V

Notes:

- 1.Tolerance of Luminous Intensity ±11%
- 2.Tolerance of Dominant Wavelength ±1nm
- 3.Tolerance of Forward Voltage ±0.1V

Everlight Electronics Co., Ltd. http://www.everlight.com Rev.1 Page: 3 of 10

Device No:SZDSE-231-R01 Prepared date:20-Mar-2007 Prepared by:Men Qingling

Revision : 1 Release Date:2008-09-20 00:16:11.0



Bin Range Of Luminous Intensity

Bin	Min	Max	Unit	Condition	
N2	36.0	45.0			
P1	45.0	57.0	,	1 20 1	
P2	57.0	72.0	mcd	$I_F = 20 \text{mA}$	
Q1	72.0	90.0			

Bin Range Of Dom. Wavelength

Group	Bin	Min	Max	Unit	Condition	
A	E7	629.5	633.5			
	E8	633.5	637.5	nm	$I_F = 20 \text{mA}$	
	E9	637.5	641.5			
	E10	641.5	645.5			

Bin Range Of Forward Voltage

Group	Bin	Min	Max	Unit	Condition
	0	1.75	1.95		LA
В	1	1.95	2.15	V	$I_F = 20 \text{mA}$
	2	2.15	2.35	-	

Notes:

1.Tolerance of Luminous Intensity ±11%

2.Tolerance of Dominant Wavelength ±1nm

3.Tolerance of Forward Voltage ±0.1V

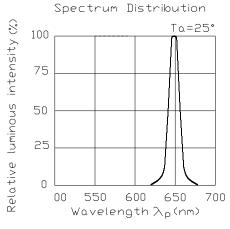
Everlight Electronics Co., Ltd. http://www.everlight.com

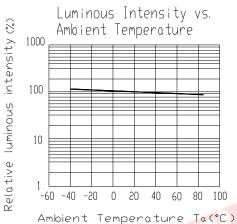
Device No:SZDSE-231-R01 Prepared date:20-Mar-2007

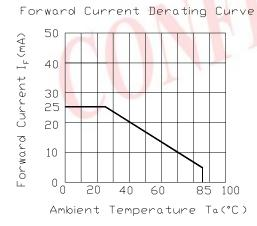
Rev.1 Page: 4 of 10
Prepared by:Men Qingling

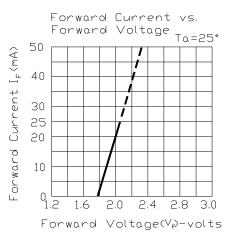
Revision : 1 Release Date:2008-09-20 00:16:11.0

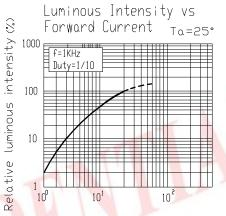
Typical Electro-Optical Characteristics Curves

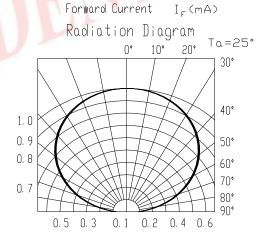












Everlight Electronics Co., Ltd. Device No:SZDSE-231-R01

http://www.everlight.com Prepared date:20-Mar-2007 Rev.1 Page: 5 of 10
Prepared by:Men Qingling

Revision : 1 Release Date:2008-09-20 00:16:11.0

Label explanation

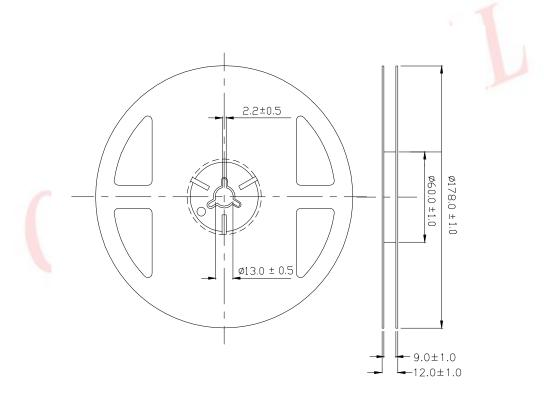
CAT: Luminous Intensity Rank

HUE: Dom. Wavelength Rank

REF: Forward Voltage Rank



Reel Dimensions



Note: The tolerances unless mentioned is ± 0.1 mm, Unit = mm

Everlight Electronics Co., Ltd. Device No:SZDSE-231-R01

http://www.everlight.com

Rev.1

Page: 6 of 10

Prepared date: 20-Mar-2007

Prepared by:Men Qingling

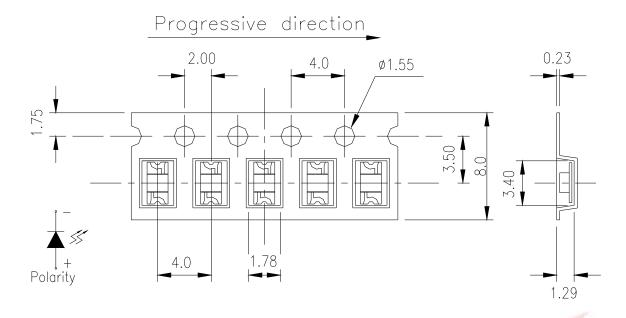
Revision: 1

LifecyclePhase:正式發行 Expired Period: Forever

Release Date:2008-09-20 00:16:11.0

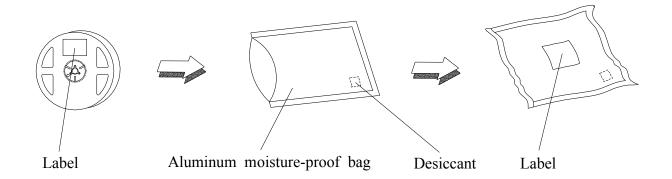


Carrier Tape Dimensions: Loaded quantity 2000 PCS per reel



Note: The tolerances unless mentioned is ± 0.1 mm, Unit = mm

Moisture Resistant Packaging



Everlight Electronics Co., Ltd. Device No:SZDSE-231-R01

http://www.everlight.com

Prepared date: 20-Mar-2007

Rev.1 Page: 7 of 10 Prepared by:Men Qingling

Revision : 1 Release Date:2008-09-20 00:16:11.0



Reliability Test Items And Conditions

The reliability of products shall be satisfied with items listed below.

Confidence level: 90%

LTPD: 10%

No.	Items	Test Condition	Test Hours/Cycles	Sample Size	Ac/Re
1	Reflow Soldering	Temp.: 260 ±5 Min. 5sec.	6 Min.	22 PCS.	0/1
2	Temperature Cycle	H:+100 15min 5 min L:-40 15min	300 Cycles	22 PCS.	0/1
3	Thermal Shock	H:+100 5min 10 sec L:-10 5min	300 Cycles	22 PCS.	0/1
4	High Temperature Storage	Temp.: 100	1000 Hrs.	22 PCS.	0/1
5	Low Temperature Storage	Temp. : -40	1000 Hrs.	22 PCS.	0/1
6	DC Operating Life	$I_F = 20 \text{ mA}$	1000 Hrs.	22 PCS.	0/1
7	High Temperature / High Humidity	85 / 85%RH	1000 Hrs.	22 PCS.	0/1

Everlight Electronics Co., Ltd. http://www.everlight.com Rev.1 Page: 8 of 10

Device No:SZDSE-231-R01 Prepared date:20-Mar-2007 Prepared by:Men Qingling

Revision : 1 Release Date:2008-09-20 00:16:11.0

Precautions For Use

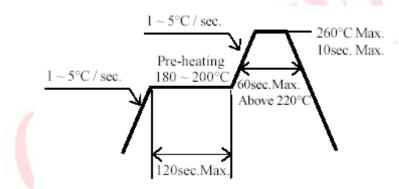
1. Over-current-proof

Customer must apply resistors for protection, otherwise slight voltage shift will cause big current change (Burn out will happen).

- 2. Storage
- 2.1 Do not open moisture proof bag before the products are ready to use.
- 2.2 Before opening the package, the LEDs should be kept at 30 or less and 90%RH or less.
- 2.3 After opening the package: The LED's floor life is 1 year under 30 or less and 60% RH or less. If unused LEDs remain, it should be stored in moisture proof packages.
- 2.4 If the moisture absorbent material (silica gel) has faded away or the LEDs have exceeded the storage time, baking treatment should be performed using the following conditions.

Baking treatment: 60±5 for 24 hours.

- 3. Soldering Condition
- 3.1 Pb-free solder temperature profile



- 3.2 Reflow soldering should not be done more than two times.
- 3.3 When soldering, do not put stress on the LEDs during heating.
- 3.4 After soldering, do not warp the circuit board.

Everlight Electronics Co., Ltd. Device No:SZDSE-231-R01

http://www.everlight.com

Prepared date:20-Mar-2007

Rev.1

Page: 9 of 10

.007 Prepare

Prepared by:Men Qingling

Revision : 1 Release Date:2008-09-20 00:16:11.0 LifecyclePhase:正式發行 Expired Period: Forever

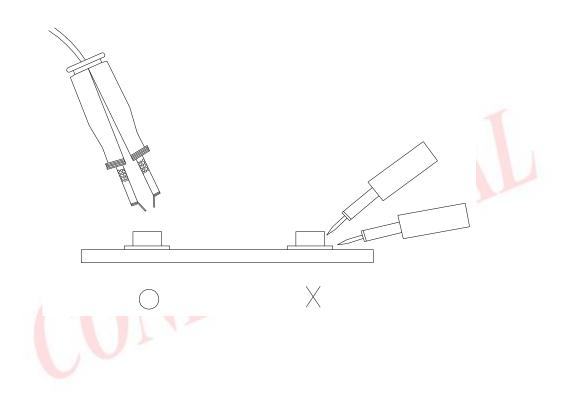


4. Soldering Iron

Each terminal is to go to the tip of soldering iron temperature less than 350 for 3 seconds within once in less than the soldering iron capacity 25W. Leave two seconds and more intervals, and do soldering of each terminal. Be careful because the damage of the product is often started at the time of the hand solder.

5.Repairing

Repair should not be done after the LEDs have been soldered. When repairing is unavoidable, a double-head soldering iron should be used (as below figure). It should be confirmed beforehand whether the characteristics of the LEDs will or will not be damaged by repairing.



EVERLIGHT ELECTRONICS CO., LTD.

Office: No 25, Lane 76, Sec 3, Chung Yang Rd, Tucheng, Taipei 236, Taiwan, R.O.C Tel: 886-2-2267-2000, 2267-9936

Fax: 886-2267-6244, 2267-6189, 2267-6306

http://www.everlight.com

Everlight Electronics Co., Ltd. http://www.everlight.com Rev.1 Page: 10 of 10

Device No:SZDSE-231-R01 Prepared date:20-Mar-2007 Prepared by:Men Qingling

Revision : 1 Release Date:2008-09-20 00:16:11.0