UTCMMBT9018 NPN EPITAXIAL PLANAR TRANSISTOR

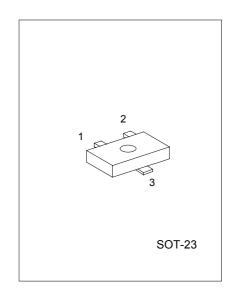
AM/FM AMPLIFIER, LOCAL OSCILLATOR OF FM/VHF **TUNER**

FEATURES

*High Current Gain Bandwidth Product f_T=1.1GHz (Typ)

MARKING





1:EMITTER 2:BASE 3:COLLECTOR

ABSOLUTE MAXIMUM RATINGS (Ta=25°C, unless otherwise noted)

PARAMETER	SYMBOL	VALUE	UNIT	
Collector-Base Voltage	V_{CBO}	30	V	
Collector-Emitter Voltage	V_{CEO}	15	V	
Emitter-Base Voltage	V_{EBO}	5	V	
Collector Current	Ic	50	mA	
Collector Power Dissipation	Pc	225	mW	
Storage Temperature	T _{STG}	-55 ~ + 150	°C	
Junction Temperature	Tj	150	°C	

ELECTRICAL CHARACTERISTICS (Ta=25°C)

PARAMETER	SYMBOL	TEST CONDITIONS	MIN	TYP	MAX	UNIT		
Collector-Base Breakdown Voltage	BV_{CBO}	I _C =100uA, I _E =0	30			V		
Collector-Emitter Breakdown Voltage	BV_CEO	$I_C=1$ mA, $I_B=0$	15			V		
Emitter-Base Breakdown Voltage	BV_{EBO}	I _E =100uA, Ic=0	5			V		
Collector Cut-Off Current	I _{CBO}	V _{CB} =12V, I _E =0			50	nA		
Collector-Emitter Saturation Voltage	$V_{CE(SAT)}$	I _C =10mA, I _B =1mA			0.5	V		
DC Current Gain	h _{FE}	V _{CE} =5V, I _C =1mA	V _{CE} =5V, I _C =1mA 28		198			
Current Gain Bandwidth Product	fT	V_{CE} =5V, I_{C} =5mA	700	1100		MHz		
Output Capacitance	Cob	V _{CB} =10V, I _E =0, f=1MHz		1.3	1.7	pF		

CLASSIFICATION of her

- 4								
	RANK	D	Е	F	G	Н	I	
	RANGE	28-45	39-60	54-80	72-108	97-146	132-198	

UTC UNISONIC TECHNOLOGIES CO. LTD

1

UTCMMBT9018 NPN EPITAXIAL PLANAR TRANSISTOR

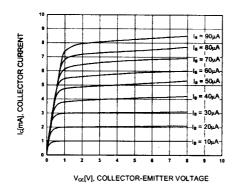


Figure 1. Static Characteristic

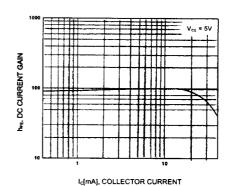


Figure 2. DC current Gain

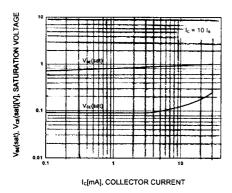


Figure 3. Base-Emitter Saturation Voltage Collector-Emitter Saturation Voltage

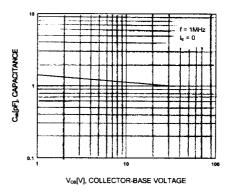


Figure 4. Output Capacitance

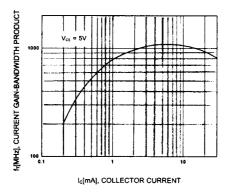


Figure 5. Current Gain Bandwidth Product

UTC

UTCMMBT9018 NPN EPITAXIAL PLANAR TRANSISTOR

UTC assumes no responsibility for equipment failures that result from using products at values that exceed, even momentarily, rated values (such as maximum ratings, operating condition ranges, or other parameters) listed in products specifications of any and all UTC products described or contained herein. UTC products are not designed for use in life support appliances, devices or systems where malfunction of these products can be reasonably expected to result in personal injury. Reproduction in whole or in part is prohibited without the prior written consent of the copyright owner. The information presented in this document does not form part of any quotation or contract, is believed to be accurate and reliable and may be changed without notice.

UTC

UNISONIC TECHNOLOGIES CO. LTD