50Ω **2290 to 2380 MHz**

The Big Deal

- · Low phase noise and spurious
- · Robust design and construction
- Small size 0.80" x 0.58" x 0.15"



CASE STYLE: DK1042

Product Overview

The KSN-2380A-119+ is a Frequency Synthesizer, designed to operate from 2290 to 2380 MHz for WiMAX application. The KSN-2380A-119+ is packaged in a metal case (size of 0.80" x 0.58" x 0.15") to shield against unwanted signals and noise.

Key Features

Feature	Advantages
Low phase noise and spurious: • Phase Noise: -106 dBc/Hz typ. @ 10 kHz offset • Comparison Spurious: -99 dBc typ. • Reference Spurious: -96 dBc typ.	Low phase noise and spurious improve system EVM (Error Vector Magnitude).
Robust design and construction	To enhance the robustness of KSN-2380A-119+, each internal component is secured to the substrate with chip bonder, thereby eliminating the risk of tombstoning during subsequent solder reflow operations by the customer.
Small size, 0.80" x 0.58" x 0.15"	The small size enables the KSN-2380A-119+ to be used in compact designs.



IF/RF MICROWAVE COMPONENTS • ISO 9001 ISO 14001 AS 9100 CERTIFIED ORHS compliant P.O. Box 350166, Brooklyn, New York 11235-0003 (718) 934-4500 Fax (718) 332-4661 The Design Engineers Search Engine finds the model you need, Instantly • For detailed performance specs & shopping online see

online see

Notes: 1. Performance and quality attributes and conditions not expressly stated in this specification sheet are intended to be excluded and do not form a part of this specification sheet. 2. Electrical specifications and performance data contained herein are based on Mini-Circuit's applicable established test performance criteria and measurement instructions. 3. The parts covered by this specification sheet are subject to Mini-Circuit's splicable established test performance or there in and measurement instructions. 3. The parts covered by this specification sheet are subject to Mini-Circuit's splicable established test performance is and measurement instructions. 3. The parts covered by this specification sheet are subject to Mini-Circuit's exclusive rights and conditions (collectively, "Standard Terms"); Purchasers of this part are entitled to the rights and benefits contained therein. For a full statement of the Standard Terms and the exclusive rights and remedies thereunder, please visit Mini-Circuit's website at www.minicircuits.com/MCLStore/terms.jsp.

Surface Mount Frequency Synthesizer

50Ω 2290 to 2380 MHz

Features

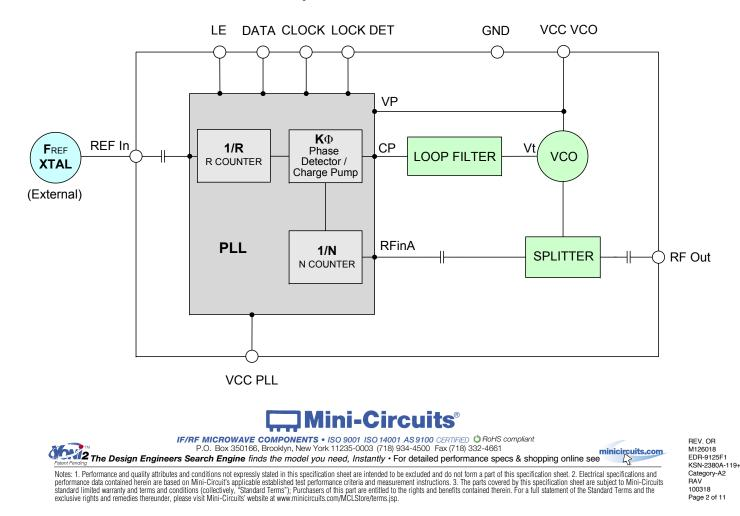
- Integrated VCO + PLL
- Low phase noise and spurious
- Robust design and construction
- Low operating voltage (VCC VCO=+5V, VCC PLL=+5V)
- Small size 0.80" x 0.58" x 0.15"

Applications

• WiMAX

General Description

The KSN-2380A-119+ is a Frequency Synthesizer, designed to operate from 2290 to 2380 MHz for WiMAX application. The KSN-2380A-119+ is packaged in a metal case (size of 0.80" x 0.58" x 0.15") to shield against unwanted signals and noise. To enhance the robustness of KSN-2380A-119+, each internal component is secured to the substrate with chip bonder, thereby eliminating the risk of tombstoning during subsequent solder reflow operations by the customer.



Simplified Schematic



+ RoHS compliant in accordance with EU Directive (2002/95/EC)

The +Suffix has been added in order to identify RoHS Compliance. See our web site for RoHS Compliance methodologies and qualifications.



KSN-2380A-119+

KSN-2380A-119+

Electrical Specifications (over operating temperature -40°C to +85°C)

Parameters	Test Conditions	Min.	Тур.	Max.	Units		
Frequency Range	-	2290	-	2380	MHz		
Step Size		-	-	250	-	kHz	
Settling Time		Within ± 1 kHz	-	10	-	mSec	
Output Power		-	0	+3	+6	dBm	
		@ 100 Hz offset	-	-78	-		
		@ 1 kHz offset	-	-79	-72		
SSB Phase Noise		@ 10 kHz offset	-	-106	-100	dBc/Hz	
		@ 100 kHz offset	-	-130	-125		
		@ 1 MHz offset	-	-150	-145		
Reference Spurious Suppress	sion	Ref. Freq. 56 MHz	-	-96	-80		
Comparison Spurious Suppre	ession	Step Size 250 kHz	-	-99	-78		
Non - Harmonic Spurious Sup	opression	-	-	-90	-	dBc	
Harmonic Suppression		-	-	-39	-25		
VCO Supply Voltage		+5.00	+4.75	+5.00	+5.25		
PLL Supply Voltage		+5.00	+4.75	+5.00	+5.25	- V	
VCO Supply Current		-	-	44	50		
PLL Supply Current		-	-	22	29	– mA	
	Frequency	56 (sine wave)	-	56	-	MHz	
Reference Input	Amplitude	1	-	1	-	V _{P-P}	
(External)	Input impedance	-	-	100	-	ΚΩ	
	Phase Noise @ 1 kHz offset	-	-	-145	-	dBc/Hz	
RF Output port Impedance		-	-	50	-	Ω	
	Input high voltage	-	2.60	-	-	V	
Input Logic Level	Input low voltage	-	-	-	0.55	V	
	Locked	-	2.45	-	3.25	V	
Digital Lock Detect	Unlocked	-	-	-	0.40	V	
Frequency Synthesizer PLL		-	ADF4113				
PLL Programming		-	3-wire serial 3V CMOS				
	F_Register	-	(MSB) 101	1111100000	010010011	(LSB)	
Register Map @ 2380 MHz	N_Register	-	(MSB) 100101001100000001 (LSB)				
	R_Register	-	(MSB) 1110	0000000 (LS	B)		

Absolute Maximum Ratings

Parameters	Ratings
VCO Supply Voltage	6V
PLL Supply Voltage	6V
VCO Supply Voltage to PLL Supply Voltage	-0.3V to +5.5V
Reference Frequency Voltage	-0.3Vmin, +3.1Vmax
Data, Clock, LE Levels	-0.3Vmin, +3.1Vmax
Operating Temperature	-40°C to +85°C
Storage Temperature	-55°C to +100°C

Permanent damage may occur if any of these limits are exceeded



IF/RF MICROWAVE COMPONENTS • ISO 9001 ISO 14001 AS 9100 CERTIFIED O RoHS compliant P.O. Box 350166, Brooklyn, New York 11235-0003 (718) 934-4500 Fax (718) 332-4661 The Design Engineers Search Engine finds the model you need, Instantly • For detailed performance species & shopping online see

ning online see

Notes: 1. Performance and quality attributes and conditions not expressly stated in this specification sheet are intended to be excluded and do not form a part of this specification sheet. 2. Electrical specifications and performance data contained herein are based on Mini-Circuit's applicable established test performance criteria and measurement instructions. 3. The parts covered by this specification sheet are subject to Mini-Circuit's applicable established test performance or their and reas unternet in the rights and terms and conditions, for a full statement of the Standard Terms', Purchasers of this part are entitled to the rights and benefits contained therein. For a full statement of the Standard Terms and the exclusive rights and remedies thereunder, please visit Mini-Circuit's website at www.minicircuits.com/MCLStore/terms.jsp.

Typical Performance Data

	PO		PUT	vc	VCO CURRENT			PLL CURENT			
FREQUENCY (MHz)		(dBm)			(mA)			(mA)			
	-45°C	+25°C	+85°C	-45°C	+25°C	+85°C	-45°C	+25°C	+85°C		
2290	3.46	3.40	3.38	41.53	43.21	44.48	21.00	22.35	23.43		
2299	3.47	3.41	3.37	41.61	43.29	44.55	21.00	22.36	23.44		
2308	3.48	3.40	3.36	41.90	43.36	44.61	21.00	22.36	23.46		
2317	3.49	3.39	3.36	42.29	43.43	44.67	21.01	22.37	23.46		
2326	3.49	3.40	3.35	42.34	43.50	44.72	21.01	22.37	23.47		
2335	3.50	3.40	3.36	42.11	43.56	44.78	21.02	22.38	23.47		
2344	3.51	3.42	3.36	42.02	43.63	44.83	21.02	22.38	23.47		
2353	3.55	3.45	3.38	42.09	43.69	44.88	21.02	22.38	23.47		
2362	3.57	3.46	3.40	42.16	43.75	44.94	21.02	22.38	23.48		
2371	3.56	3.44	3.40	42.23	43.80	44.98	21.03	22.39	23.48		
2380	3.58	3.45	3.37	43.15	43.81	45.02	21.05	22.40	23.49		

FREQUENCY			HARMON	ICS (dBc)				
(MHz)		F2			F3			
	-45°C	+25°C	+85°C	-45°C	+25°C	+85°C		
2290	-34.37	-39.79	-44.85	-41.10	-42.56	-42.49		
2299	-34.22	-39.76	-41.77	-41.21	-43.18	-41.81		
2308	-33.33	-38.74	-41.60	-40.21	-43.29	-41.19		
2317	-32.08	-37.23	-41.74	-38.67	-43.15	-40.56		
2326	-31.80	-36.62	-42.03	-38.84	-42.30	-39.93		
2335	-32.29	-36.74	-41.69	-40.37	-40.88	-40.32		
2344	-33.15	-37.41	-40.83	-41.39	-40.67	-41.54		
2353	-34.47	-38.77	-39.68	-41.77	-41.97	-42.14		
2362	-34.64	-39.07	-38.16	-41.77	-42.95	-41.98		
2371	-32.54	-37.25	-37.93	-41.00	-43.33	-41.90		
2380	-30.58	-35.38	-40.31	-40.00	-40.38	-41.94		



IF/RF MICROWAVE COMPONENTS • ISO 9001 ISO 14001 AS 9100 CERTIFIED O RoHS compliant P.O. Box 350166, Brooklyn, New York 11235-0003 (718) 934-4500 Fax (718) 332-4661 The Design Engineers Search Engine finds the model you need, Instantly • For detailed performance specs & shopping online see

Notes: 1. Performance and quality attributes and conditions not expressly stated in this specification sheet are intended to be excluded and do not form a part of this specification sheet. 2. Electrical specifications and performance data contained herein are based on Mini-Circuit's applicable established test performance criteria and measurement instructions. 3. The parts covered by this specification sheet are subject to Mini-Circuit's standard Terms'); Purchasers of this part are entitled to the rights and benefits contained therein. For a full statement of the Standard Terms and the exclusive rights and remedies thereunder, please visit Mini-Circuit's website at www.minicircuits.com/MCLStore/terms.jsp.

FREQUENCY	PHASE NOISE (dBc/Hz) @OFFSETS								
(MHz)		+25°C							
	100Hz	1kHz	10kHz	100kHz	1MHz				
2290	-79.19	-79.85	-105.73	-129.96	-149.76				
2299	-80.39	-79.78	-105.53	-130.01	-149.90				
2308	-77.84	-80.32	-105.60	-129.93	-150.04				
2317	-73.42	-81.15	-105.82	-129.80	-150.19				
2326	-74.02	-81.19	-105.78	-129.76	-150.25				
2335	-78.66	-80.59	-105.54	-129.80	-150.24				
2344	-79.90	-79.70	-105.47	-129.89	-150.28				
2353	-76.91	-78.45	-105.60	-130.06	-150.38				
2362	-75.54	-77.62	-105.70	-130.11	-150.53				
2371	-77.41	-77.65	-105.72	-129.94	-150.78				
2380	-72.71	-77.04	-105.87	-129.81	-150.18				

FREQUENCY	PH	IASE NOIS	E (dBc/Hz -45°C) @OFFSE	TS	FREQUENCY	PH	ASE NOIS	E (dBc/Hz +85°C) @OFFSE	тѕ
(MHz)	100Hz	1kHz	10kHz	100kHz	1MHz	(MHz)	100Hz	1kHz	10kHz	100kHz	1MHz
2290	-78.14	-77.91	-104.54	-130.34	-150.94	2290	-76.24	-78.06	-104.67	-129.02	-149.28
2299	-79.36	-78.66	-104.29	-130.31	-151.16	2299	-77.04	-76.66	-105.21	-128.87	-149.46
2308	-79.12	-79.29	-104.56	-130.31	-151.22	2308	-78.71	-77.01	-104.66	-128.97	-149.42
2317	-78.14	-79.86	-105.09	-130.32	-151.20	2317	-78.20	-77.74	-104.20	-128.94	-149.34
2326	-77.92	-80.03	-105.04	-130.29	-151.16	2326	-76.61	-78.66	-103.77	-128.85	-149.25
2335	-78.28	-79.87	-104.51	-130.23	-151.12	2335	-77.12	-78.90	-103.75	-128.76	-149.21
2344	-78.37	-79.78	-104.22	-130.28	-151.11	2344	-79.31	-78.61	-104.05	-128.68	-149.22
2353	-78.11	-79.76	-104.22	-130.47	-151.14	2353	-79.61	-78.00	-104.36	-128.62	-149.18
2362	-78.08	-79.33	-104.34	-130.47	-151.16	2362	-77.55	-77.02	-104.66	-128.60	-149.08
2371	-78.55	-78.12	-104.71	-130.13	-151.11	2371	-76.64	-76.56	-104.75	-128.59	-149.07
2380	-78.46	-78.25	-105.51	-130.43	-151.33	2380	-78.03	-77.13	-104.38	-128.60	-149.23



IF/RF MICROWAVE COMPONENTS • ISO 9001 ISO 14001 AS 9100 CERTIFIED O RoHS compliant P.O. Box 350166, Brooklyn, New York 11235-0003 (718) 934-4500 Fax (718) 332-4661 The Design Engineers Search Engine finds the model you need, Instantly • For detailed performance specs & shopping online see

e minicircuits.com

Notes: 1. Performance and quality attributes and conditions not expressly stated in this specification sheet are intended to be excluded and do not form a part of this specification sheet. 2. Electrical specifications and performance data contained herein are based on Mini-Circuit's applicable established test performance criteria and measurement instructions. 3. The parts covered by this specification sheet are subject to Mini-Circuit's standard limited warranty and terms and conditions (collectively, "Standard Terms"); Purchasers of this part are entitled to the rights and benefits contained therein. For a full statement of the Standard Terms and the exclusive rights and remedies thereunder, please visit Mini-Circuit's website at www.minicircuits.com/MCLStore/terms.jsp.

COMPARISON SPURIOUS ORDER	COMPARISON SPURIOUS @Fcarrier 2290MHz+(n*Fcomparison) (dBc) note 1			COMPARISON SPURIOUS @Fcarrier 2335MHz+(n*Fcomparison) (dBc) note 1			COMPARISON SPURIOUS @Fcarrier 2380MHz+(n*Fcomparison) (dBc) note 1		
n	-45°C	+25°C	+85°C	-45°C	+25°C	+85°C	-45°C	+25°C	+85°C
-5	-114.57	-112.79	-109.28	-111.35	-112.22	-114.33	-110.24	-112.37	-116.77
-4	-117.63	-112.45	-117.69	-118.61	-119.15	-117.57	-120.92	-115.24	-117.08
-3	-115.48	-108.66	-108.48	-117.78	-117.20	-112.88	-115.58	-117.16	-115.22
-2	-108.38	-105.64	-106.99	-110.10	-108.64	-108.23	-111.83	-110.88	-110.17
-1	-99.59	-97.84	-99.87	-96.79	-98.13	-95.67	-100.67	-100.68	-98.71
0 ^{note 2}	-	-	-	-	-	-	-	-	-
+1	-98.74	-99.85	-101.96	-100.69	-102.75	-102.13	-99.96	-97.58	-102.47
+2	-108.37	-105.50	-112.88	-112.47	-109.39	-113.11	-111.03	-112.20	-106.39
+3	-116.06	-106.88	-113.77	-115.34	-114.12	-118.01	-116.03	-117.91	-114.46
+4	-116.94	-111.75	-115.66	-118.56	-116.25	-114.62	-120.12	-119.74	-117.91
+5	-112.65	-112.84	-110.94	-113.83	-111.69	-118.15	-115.49	-111.28	-117.86

Note 1: Comparison frequency 250 kHz

Note 2: All spurs are referenced to carrier signal (n=0).

REFERENCE SPURIOUS ORDER	REFERENCE SPURIOUS @Fcarrier 2290MHz+(n*Freference) (dBc) note 3			REFERENCE SPURIOUS @Fcarrier 2335MHz+(n*Freference) (dBc) note 3			REFERENCE SPURIOUS @Fcarrier 2380MHz+(n*Freference) (dBc) note 3		
n	-45°C	+25°C	+85°C	-45°C	+25°C	+85°C	-45°C	+25°C	+85°C
-5	-91.58	-95.31	-98.36	-92.95	-97.37	-100.81	-93.20	-98.14	-100.90
-4	-118.25	-115.38	-119.45	-105.13	-106.93	-114.23	-94.76	-96.59	-101.35
-3	-85.80	-87.72	-91.21	-91.39	-93.71	-96.04	-92.11	-96.01	-97.19
-2	-112.84	-115.57	-121.54	-120.88	-117.08	-120.68	-108.17	-108.30	-111.69
-1	-96.97	-100.42	-101.51	-96.49	-101.05	-102.40	-95.37	-101.50	-101.98
0 ^{note 4}	-	-	-	-	-	-	-	-	-
+1	-93.87	-99.24	-99.09	-94.30	-98.36	-99.51	-93.78	-96.27	-98.23
+2	-105.43	-109.99	-112.19	-108.81	-112.75	-116.46	-119.31	-118.70	-115.83
+3	-93.07	-92.24	-99.64	-97.11	-98.57	-102.38	-95.25	-100.47	-101.71
+4	-111.40	-124.05	-110.61	-105.75	-105.99	-109.09	-94.46	-95.75	-99.91
+5	-93.74	-96.87	-99.06	-95.30	-99.42	-101.26	-95.18	-100.52	-102.80

Note 3: Reference frequency 56 MHz

Note 4: All spurs are referenced to carrier signal (n=0).

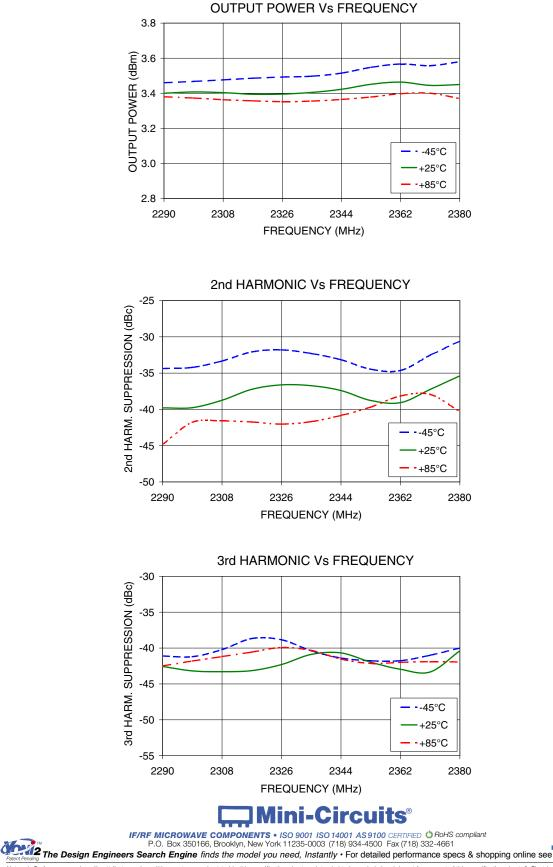


IF/RF MICROWAVE COMPONENTS • ISO 9001 ISO 14001 AS 9100 CERTIFIED O RoHS compliant P.O. Box 350166, Brooklyn, New York 11235-0003 (718) 934-4500 Fax (718) 332-4661

P.O. Box 350166, Brooklyn, New York 11235-0003 (718) 934-4500 Fax (718) 332-4661

Notes: 1. Performance and quality attributes and conditions not expressly stated in this specification sheet are intended to be excluded and do not form a part of this specification sheet. 2. Electrical specifications and performance data contained herein are based on Mini-Circuit's applicable established test performance criteria and measurement instructions. 3. The parts covered by this specification sheet are subject to Mini-Circuit's estandard limited warranty and terms and conditions, (collectively, "Standard Terms"), Purchasers of this part are entitled to the rights and benefits contained therein. For a full statement of the Standard Terms and the exclusive rights and remedies thereunder, please visit Mini-Circuit's website at www.minicircuits.com/MCLStore/terms.jsp.

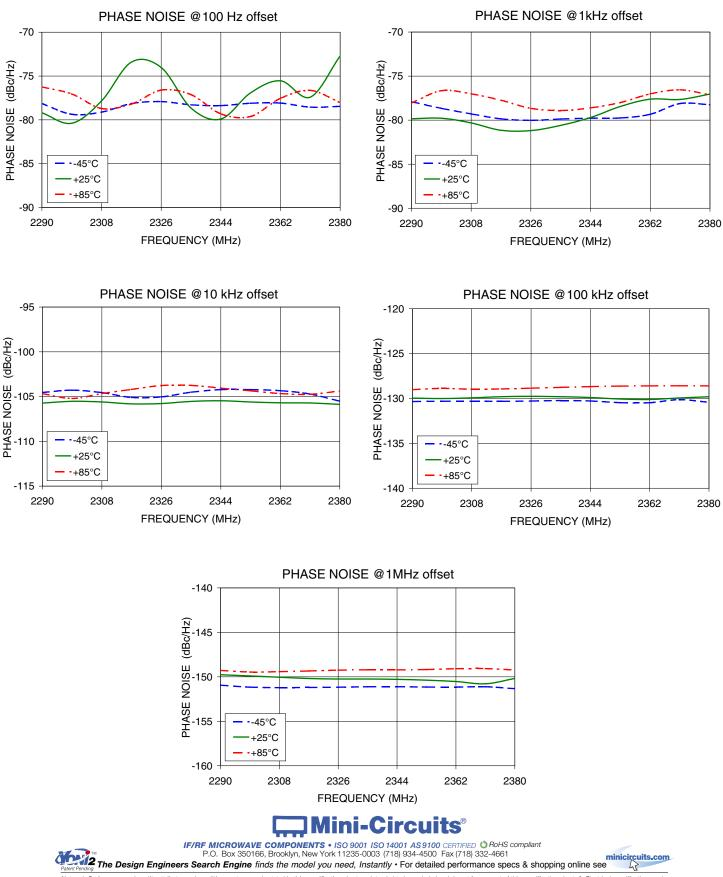
Typical Performance Curves



The Design Engineers Search Engine finds the model you need, Instantly • For detailed performance specs & shopping online see

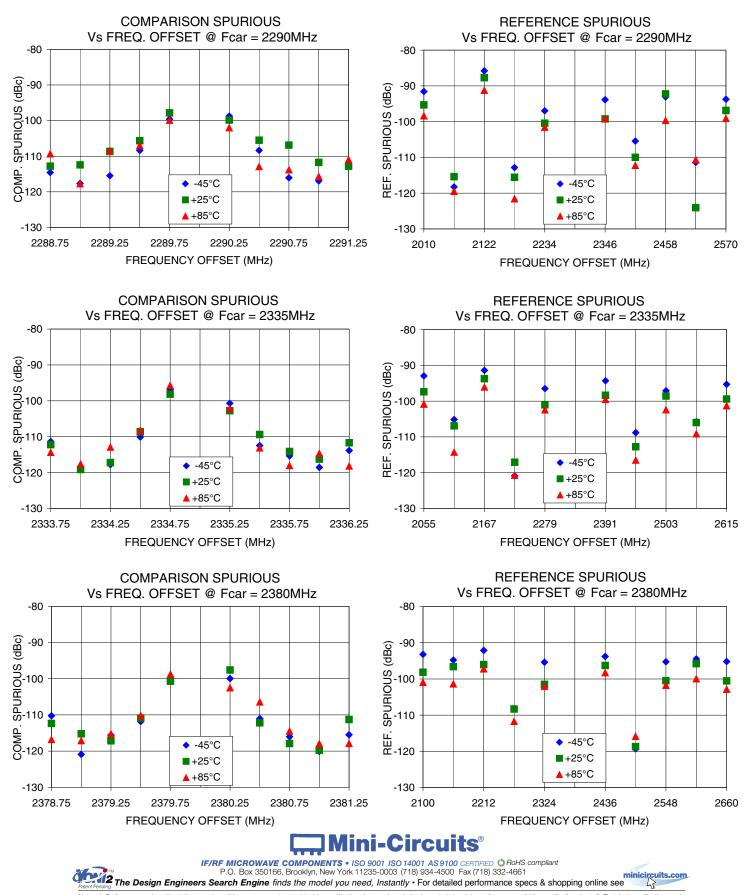
minicircuits.com

KSN-2380A-119+



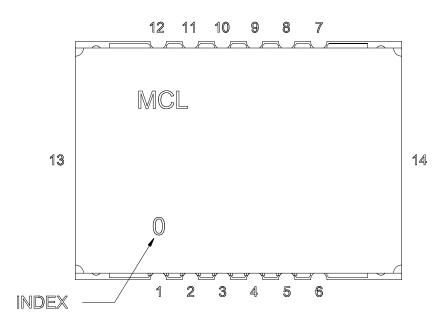
Notes: 1. Performance and quality attributes and conditions not expressly stated in this specification sheet are intended to be excluded and do not form a part of this specification sheet. 2. Electrical specifications and performance data contained herein are based on Mini-Circuit's applicable established test performance criteria and measurement instructions. 3. The parts covered by this specification sheet are subject to Mini-Circuit's applicable established test performance criteria and measurement instructions. 3. The parts covered by this specification sheet are subject to Mini-Circuit's applicable established test performance criteria and measurement instructions. 3. The parts covered by this specification sheet are subject to Mini-Circuit's applicable established test performance criteria and measurement instructions. 3. The parts covered by this specification sheet are subject to Mini-Circuit's applicable established test performance criteria and measurement instructions. 3. The parts covered by this specification sheet are subject to Mini-Circuit's applicable established test performance criteria and measurement instructions. 3. The parts covered by this specification sheet are subject to Mini-Circuit's applicable established test performance criteria and measurement instructions. 3. The parts covered by this specification sheet are subject to Mini-Circuit's applicable established test are entitled to the rights and termedies therein entitled to the Standard Terms and the exclusive rights and remedies thereunder, please visit Mini-Circuit's website at www.ininicircuits.com/MCLStore/terms.jsp.

KSN-2380A-119+



Notes: 1. Performance and quality attributes and conditions not expressly stated in this specification sheet are intended to be excluded and do not form a part of this specification sheet. 2. Electrical specifications and performance data contained herein are based on Mini-Circuit's applicable established test performance criteria and measurement instructions. 3. The parts covered by this specification sheet are subject to Mini-Circuit's standard Terms'); Purchasers of this part are entitled to the rights and benefits contained therein. For a full statement of the Standard Terms and the exclusive rights and remedies thereunder, please visit Mini-Circuit's website at www.minicircuits.com/MCLStore/terms.jsp.

Pin Configuration



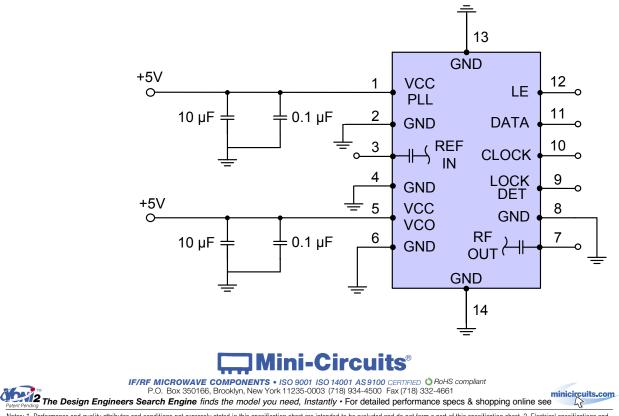
KSN-2380A-119+

Pin Connection

Pin Number	Function
1	VCC PLL
2	GND
3	REF IN
4	GND
5	VCC VCO
6	GND
7	RF OUT
8	GND
9	LOCK DET
10	CLOCK
11	DATA
12	LE
13	GND
14	GND

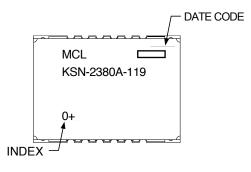
Recommended Application Circuit

Note: REF IN and RF OUT ports are internally AC coupled.



Notes: 1. Performance and quality attributes and conditions not expressly stated in this specification sheet are intended to be excluded and do not form a part of this specification sheet. 2. Electrical specifications and performance data contained herein are based on Mini-Circuit's applicable established test performance criteria and measurement instructions. 3. The parts covered by this specification sheet are subject to Mini-Circuit's standard Terms'); Purchasers of this part are entitled to the rights and benefits contained therein. For a full statement of the Standard Terms and the exclusive rights and remedies thereunder, please visit Mini-Circuit's website at www.minicircuits.com/MCLStore/terms.jsp.

Device Marking



Additional Detailed Technical Information

Additional information is available on our web site. To access this information enter the model number on our web site home page.

Case Style: DK1042

Tape & Reel: TR-F28

Suggested Layout for PCB Design: PL-249

Evaluation Board: TB-567+

Environment Ratings: ENV03T2



IF/RF MICROWAVE COMPONENTS • ISO 9001 ISO 14001 AS 9100 CERTIFIED ORDHS compliant P.O. Box 350166, Brooklyn, New York 11235-0003 (718) 934-4500 Fax (718) 332-4661 The Design Engineers Search Engine finds the model you need, Instantly • For detailed performance specs & shopping online see

ng online see

Notes: 1. Performance and quality attributes and conditions not expressly stated in this specification sheet are intended to be excluded and do not form a part of this specification sheet. 2. Electrical specifications and performance data contained herein are based on Mini-Circuit's applicable established test performance criteria and measurement instructions. 3. The parts covered by this specification sheet are subject to Mini-Circuit's splicable established test performance there are entitled to the rights and benefits contained therein. For a full statement of the Standard Terms''s percentage of this part are entitled to the rights and benefits contained therein. For a full statement of the Standard Terms' and the exclusive rights and remedies thereunder, please visit Mini-Circuit's website at www.minicircuits.com/MCLStore/terms.jsp.