

FS20VS-6A

High-Speed Switching Use Nch Power MOS FET

REJ03G0267-0100 Under development Rev.1.00 Aug.20.2004

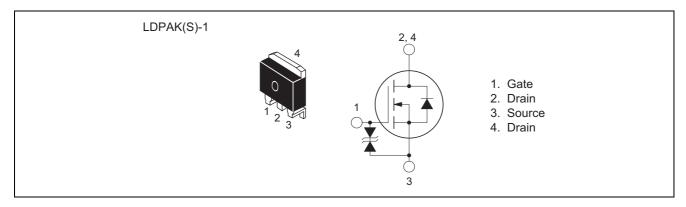
Features

Drive voltage : 10 V
 V_{DSS} : 300 V

• $r_{DS(ON) \, (max)}$: 0.26 Ω

• I_D: 20 A

Outline



Applications

DC-DC, PDP, lamp ballast, etc.

Maximum Ratings

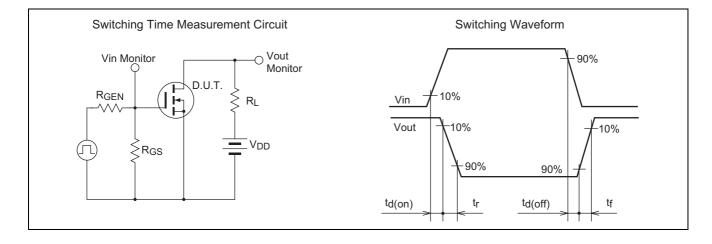
 $(Tc = 25^{\circ}C)$

Parameter	Symbol	Ratings	Unit	Conditions
Drain-source voltage	V _{DSS}	300	V	V _{GS} = 0 V
Gate-source voltage	V _{GSS}	±30	V	V _{DS} = 0 V
Drain current	I _D	20	А	
Drain current (Pulsed)	I _{DM}	60	А	
Avalanche current (Pulsed)	I _{DA}	20	А	L = 200 μH
Maximum power dissipation	P _D	100	W	
Channel temperature	Tch	- 55 to +150	°C	
Storage temperature	Tstg	- 55 to +150	°C	
Mass	_	1.2	g	Typical value

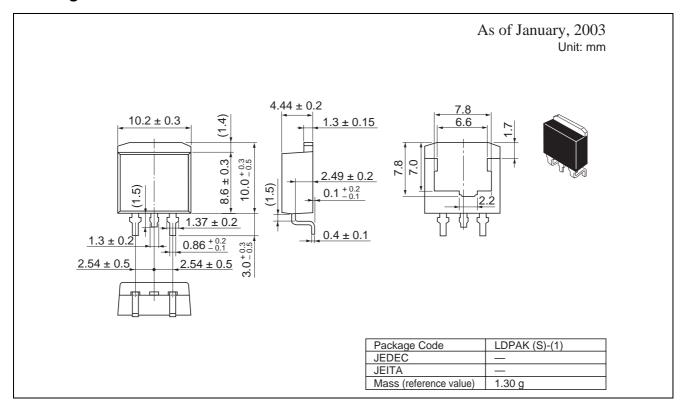
Electrical Characteristics

 $(Tch = 25^{\circ}C)$

Parameter	Symbol	Min.	Тур.	Max.	Unit	Test conditions
Drain-source breakdown voltage	V _{(BR)DSS}	300	_	_	V	$I_D = 1 \text{ mA}, V_{GS} = 0 \text{ V}$
Gate-source breakdown voltage	$V_{(BR)GSS}$	±30	_	_	V	$I_G = \pm 100 \ \mu A, \ V_{DS} = 0 \ V$
Gate-source leakage current	I _{GSS}	_	_	±10	μΑ	$V_{GS} = \pm 25 \text{ V}, V_{DS} = 0 \text{ V}$
Drain-source leakage current	I _{DSS}	_	_	1	mA	$V_{DS} = 300 \text{ V}, V_{GS} = 0 \text{ V}$
Gate-source threshold voltage	$V_{GS(th)}$	2.5	3.0	3.5	V	$I_D = 1 \text{ mA}, V_{DS} = 10 \text{ V}$
Drain-source on-state resistance	r _{DS(ON)}	_	0.20	0.26	Ω	$I_D = 10 \text{ A}, V_{GS} = 10 \text{ V}$
Drain-source on-state voltage	V _{DS(ON)}	_	2.0	2.6	V	$I_D = 10 \text{ A}, V_{GS} = 10 \text{ V}$
Forward transfer admittance	yfs	8.5	12	_	S	$I_D = 10 \text{ A}, V_{DS} = 10 \text{ V}$
Input capacitance	Ciss	_	1300	_	pF	$V_{DS} = 25 \text{ V}, V_{GS} = 0 \text{ V},$
Output capacitance	Coss	_	160	_	pF	f = 1MHz
Reverse transfer capacitance	Crss	_	25	_	pF	
Turn-on delay time	t _{d(on)}	_	22	_	ns	$V_{DD} = 150 \text{ V}, I_D = 10 \text{ A},$
Rise time	t _r	_	35	_	ns	$V_{GS} = 10 \text{ V},$
Turn-off delay time	t _{d(off)}	_	120	_	ns	$R_{GEN} = R_{GS} = 50 \Omega$
Fall time	t _f	_	45	_	ns	
Source-drain voltage	V _{SD}	_	1.5	2.0	V	I _S = 10 A, V _{GS} = 0 V
Thermal resistance	Rth(ch-c)	_	_	1.25	°C/W	Channel to case



Package Dimensions



Order Code

Lead form	Standard packing	Quantity	Standard order code	Standard order code example
Surface-mounted type	Taping	1000	Type name – T +Direction (1 or 2) +1	FS20VS-6A-T11

Note: Please confirm the specification about the shipping in detail.

Renesas Technology Corp. Sales Strategic Planning Div. Nippon Bldg., 2-6-2, Ohte-machi, Chiyoda-ku, Tokyo 100-0004, Japan

Keep safety first in your circuit designs!

1. Renesas Technology Corp. puts the maximum effort into making semiconductor products better and more reliable, but there is always the possibility that trouble may occur with them. Trouble with semiconductors may lead to personal injury, fire or property damage.

Remember to give due consideration to safety when making your circuit designs, with appropriate measures such as (i) placement of substitutive, auxiliary circuits, (ii) use of nonflammable material or (iii) prevention against any malfunction or mishap.

Notes regarding these materials

1. These materials are intended as a reference to assist our customers in the selection of the Renesas Technology Corp. product best suited to the customer's application; they do not convey any license under any intellectual property rights, or any other rights, belonging to Renesas Technology Corp. or a third party.

2. Renesas Technology Corp. assumes no responsibility for any damage, or infringement of any third-party's rights, originating in the use of any product data, diagrams, charts, programs, algorithms, or circuit application examples contained in these materials, including product data, diagrams, charts, programs and algorithms represents information on products at the time of publication of these materials, and are subject to change by Renesas Technology Corp. without notice due to product improvements or other reasons. It is therefore recommended that customers contact Renesas Technology Corp. or an authorized Renesas Technology Corp. product distributor for the latest product information before purchasing a product listed herein.

- therefore recommended that customers contact Renesas Technology Corp. or an authorized Renesas Technology Corp. product distributor for the latest product information before purchasing a product listed herein.

 The information described here may contain technical inaccuracies or typographical errors.

 Renesas Technology Corp. assumes no responsibility for any damage, liability, or other loss rising from these inaccuracies or errors.

 Please also pay attention to information published by Renesas Technology Corp. by various means, including the Renesas Technology Corp. Semiconductor home page (http://www.renesas.com).

 4. When using any or all of the information contained in these materials, including product data, diagrams, charts, programs, and algorithms, please be sure to evaluate all information as a total system before making a final decision on the applicability of the information and products. Renesas Technology Corp. assumes no responsibility for any damage, liability or other loss resulting from the information contained herein.

 5. Renesas Technology Corp. semiconductors are not designed or manufactured for use in a device or system that is used under circumstances in which human life is potentially at stake. Please contact Renesas Technology Corp. or an authorized Renesas Technology Corp. product distributor when considering the use of a product contained herein for any specific purposes, such as apparatus or systems for transportation, vehicular, medical, aerospace, nuclear, or undersea repeater use.
- use.
 6. The prior written approval of Renesas Technology Corp. is necessary to reprint or reproduce in whole or in part these materials.
 7. If these products or technologies are subject to the Japanese export control restrictions, they must be exported under a license from the Japanese government and cannot be imported into a country other than the approved destination.
 Any diversion or reexport contrary to the export control laws and regulations of Japan and/or the country of destination is prohibited.
 8. Please contact Renesas Technology Corp. for further details on these materials or the products contained therein.



RENESAS SALES OFFICES

http://www.renesas.com

Renesas Technology America, Inc.

450 Holger Way, San Jose, CA 95134-1368, U.S.A Tel: <1> (408) 382-7500 Fax: <1> (408) 382-7501

Renesas Technology Europe Limited.

Dukes Meadow, Millboard Road, Bourne End, Buckinghamshire, SL8 5FH, United Kingdom Tel: <44> (1628) 585 100, Fax: <44> (1628) 585 900

Renesas Technology Europe GmbHDornacher Str. 3, D-85622 Feldkirchen, Germany
Tel: <49> (89) 380 70 0, Fax: <49> (89) 929 30 11

Renesas Technology Hong Kong Ltd. 7/F., North Tower, World Finance Centre, Harbour City, Canton Road, Hong Kong Tel: <852> 2265-6688, Fax: <852> 2375-6836

Renesas Technology Taiwan Co., Ltd. FL 10, #99, Fu-Hsing N. Rd., Taipei, Taiwan Tel: <886> (2) 2715-2888, Fax: <886> (2) 2713-2999

Renesas Technology (Shanghai) Co., Ltd. 26/F., Ruijin Building, No.205 Maoming Road (S), Shanghai 200020, China Tel: <86> (21) 6472-1001, Fax: <86> (21) 6415-2952

Renesas Technology Singapore Pte. Ltd.
1, Harbour Front Avenue, #06-10, Keppel Bay Tower, Singapore 098632 Tel: <65> 6213-0200, Fax: <65> 6278-8001