

Cree[®] PLCC4 1-in-1 SMD LED **CLM4B-BKW&GKW Data Sheet**

SMD LEDs are packaged in the industry-standard package. These LEDs have high-reliability performance and are designed to work under a wide range of environmental conditions. This high-reliability feature makes them ideally suited to be used under architectural lighting application conditions.

Their wide viewing angle makes these LEDs ideally suited for channel letter or architectural lighting applications. The flat-top emitting surface makes it easy for these LEDs to mate with light pipes.



FEATURES

- Size (mm): 3.2 x 2.7
- Color and Typical Dominant Wavelength (nm):
 - Blue (470)
 - Green (527)
- Luminous Intensity (mcd)
 - CLM4B-BKW (355-900) CLM4B-GKW (1400-3550)
- Viewing Angle: 120 degrees
- Lead-Free •
- **RoHS-Compliant** •

APPLICATIONS

- Light Strip
- Channel Letter
- Architectural Lighting



Absolute Maximum Ratings ($T_A = 25^{\circ}C$)

Items	Symbol	Absolute Maximum Rating	Unit
		Blue/Green	
Forward Current	I _F	30	mA
Peak Forward Current Note	I _{FP}	100	mA
Reverse Voltage	V _R	5	V
Power Dissipation	P _D	130	mW
Operation Temperature	T _{opr}	-40 ~ +100	°C
Storage Temperature	T_{stg}	-40 ~ +100	°C
Junction Temperature	T,	110	°C
Junction/Ambient	R _{thja}	350	°C/W
Junction/Solder Point	R _{thjs}	200	°C/W

Note: Pulse width ≤ 10 msec, duty cycle $\leq 10\%$.

Typical Electrical & Optical Characteristics ($T_A = 25^{\circ}C$)

Characteristics	Color	Symbol	Condition	Unit	Minimum	Typical	Maximum
Forward Voltage	Blue/Green	V _F	I _F = 30 mA	V		3.6	4.2
Reverse Current	Blue/Green	I _R	$V_{R} = 5 V$	μΑ			10
Dominant Wavelength	Blue	$\lambda_{\rm D}$	$I_{F} = 30 \text{ mA}$	nm	460	470	480
	Green	$\lambda_{\rm D}$	$I_{F} = 30 \text{ mA}$	nm	515	527	535
Luminous Intensity	Blue	Iv	$I_{F} = 30 \text{ mA}$	mcd	355	550	
Luminous Intensity	Green	Iv	$I_{F} = 30 \text{ mA}$	mcd	1400	1800	
50% Power Angle	Blue/Green	201/2	$I_{F} = 30 \text{ mA}$	deg		120	

Copyright © 2009 Cree, Inc. All rights reserved. The information in this document is subject to change without notice. Cree and the Cree logo are registered trademarks of Cree, Inc.



Intensity Bin Limit ($I_F = 30 \text{ mA}$)

Blue (CLM4B-BKW)					
Bin Code	Min. (mcd)	Max. (mcd)			
Tb	355	450			
Ua	450	560			
Ub	560	710			
Va	710	900			

Green (CLI	Green (CLM4B-GKW)						
Bin Code	Min. (mcd)	Max. (mcd)					
Wb	1400	1800					
Xa	1800	2240					
Xb	2240	2800					
Ya	2800	3550					

Tolerance of measurement of luminous intensity is $\pm 10\%$

Color Bin Limit ($I_F = 30 \text{ mA}$)

Blue (CLM4B-BKW)						
Bin Code	Min. (nm)	Max. (nm)				
B3	460	465				
B4	465	470				
B5	470	475				
B6	475	480				

Green (CLM4B-GKW)

Bin Code	Min. (nm)	Max. (nm)
G6	515	520
G7	520	525
G8	525	530
G9	530	535

Tolerance of measurement of dominant wavelength is ± 1 nm

Cree, Inc. 4600 Silicon Drive Durham, NC 27703 USA Tel: +1.919.313.5300 Fax: +1.919.313.5778 www.cree.com/ledlamps

Copyright © 2009 Cree, Inc. All rights reserved. The information in this document is subject to change without notice. Cree and the Cree logo are registered trademarks of Cree, Inc.

3 CLD-CT995.000



Order Code Table*

			Luminous Int	Dominant Wavelength				
Color Kit Number	Viewing Angle	Min.	Max.	Color Bin	Min. (nm)	Color Bin	Max. (nm)	
Blue	CLM4B-BKW-CTbVa363	120	355	900	B3	460	B6	480
Blue	CLM4B-BKW-CUaVa453	120	450	900	B4	465	B5	475

Color Kit Number		Kit Number Viewing Angle	Luminous Int	Dominant Wavelength				
	Kit Number		Min.	Max.	Color Bin	Min. (nm)	Color Bin	Max. (nm)
Green	CLM4B-GKW-CWbYa693	120	1400	3550	G6	515	G9	535
Green	CLM4B-GKW-CXaYa793	120	1800	3550	G7	520	G9	535

Notes:

- 1. The above kit numbers represent order codes that include multiple intensity-bin and color-bin codes. Only one intensity-bin code and one color-bin code will be shipped on each reel. Single intensity bin code and single color bin codes will not be orderable.
- 2. Please refer to the "Cree LED Lamp Reliability Test Standards" document for reliability test conditions.
- 3. Please refer to the "Cree LED Lamp Soldering & Handling" document for information about how to use this LED product safely.

Important Bins Notes:

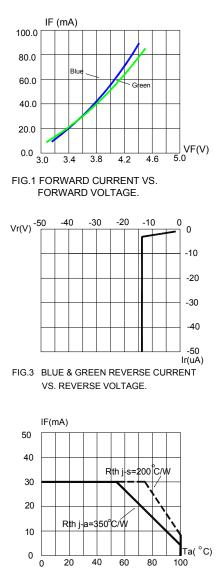
- Packaging methods are available for selection; please refer to the "Cree LED Lamp Packaging Standard" document.
- Please refer to the "Cree LED Lamp Reliability Test Standards" document for reliability test conditions.
- Please refer to the "Cree LED Lamp Soldering & Handling" document for information about how to use this LED product safely.

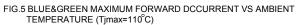
Copyright © 2009 Cree, Inc. All rights reserved. The information in this document is subject to change without notice. Cree and the Cree logo are registered trademarks of Cree, Inc.

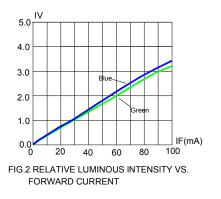
Cree, Inc. 4600 Silicon Drive Durham, NC 27703 USA Tel: +1.919.313.53708 Fax: +1.919.313.5778 www.cree.com/ledlamps



Graphs









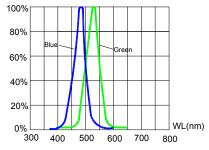


FIG.4 RELATIVE LUMINOUS INTENSITY VS. WAVELENGTH.

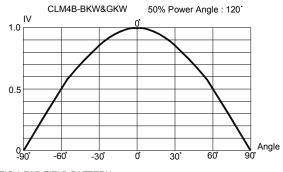


FIG.6 FAR FIELD PATTERN

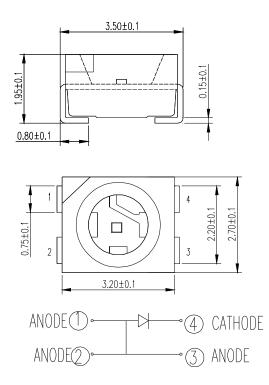
Cree, Inc. 4600 Silicon Drive Durham, NC 27703 USA Tel: +1.919.313.5370 Fax: +1.919.313.5778 www.cree.com/ledlamps

Copyright © 2009 Cree, Inc. All rights reserved. The information in this document is subject to change without notice. Cree and the Cree logo are registered trademarks of Cree, Inc.



Mechanical Dimensions

All dimensions are in mm.



Notes

RoHS Compliance

The levels of environmentally sensitive, persistent biologically toxic (PBT), persistent organic pollutants (POP), or otherwise restricted materials in this product are below the maximum concentration values (also referred to as the threshold limits) permitted for such substances, or are used in an exempted application, in accordance with EU Directive 2002/95/EC on the restriction of the use of certain hazardous substances in electrical and electronic equipment (RoHS), as amended through April 21, 2006.

Vision Advisory Claim

Users should be cautioned not to stare at the light of this LED product. The bright light can damage the eye.

Copyright © 2009 Cree, Inc. All rights reserved. The information in this document is subject to change without notice. Cree and the Cree logo are registered trademarks of Cree, Inc.

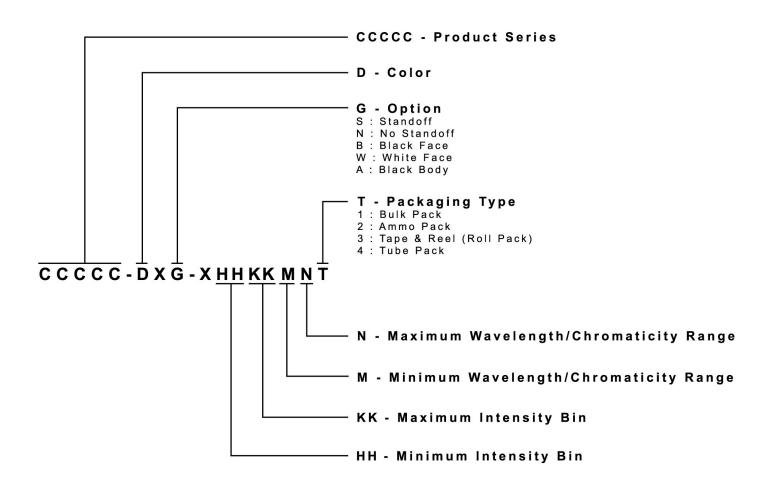
Cree, Inc. 4600 Silicon Drive Durham, NC 27703 USA Tel: +1.919.313.5778 Fax: +1.919.313.5778 www.cree.com/ledlamps



Kit Number System

Cree LED lamps are tested and sorted into performance bins. A bin is specified by ranges of color, forward voltage, and brightness. Sorted LEDs are packaged for shipping in various convenient options. Please refer to the "Cree LED Lamp Packaging Standard" document for more information about shipping and packaging options.

Cree LEDs are sold by order codes in combinations of bins called kits. Order codes are configured in the following manner:

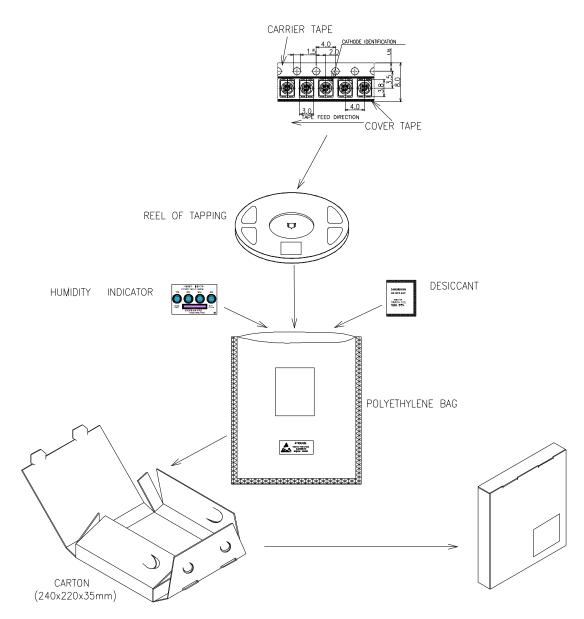


Copyright © 2009 Cree, Inc. All rights reserved. The information in this document is subject to change without notice. Cree and the Cree logo are registered trademarks of Cree, Inc.



Packaging

- The boxes are not water-resistant, and they must be kept away from water and moisture.
- The LEDs are packed in cardboard boxes after packaging in normal or anti-electrostatic bags.
- Cardboard boxes will be used to protect the LEDs from mechanical shocks during transportation.
- The reel pack is applied in SMD LED.
- Max 2000 pcs per reel.



CLD-CT995.000