

Functional Polymer Capacitors

Solid Electrolytic Capacitors with Functional Polymer



RE Series R5 Type

Ultra Low ESR

Non Tube

Lead Free

Features

By using Functional Polymer cathode, Frequency & Temp. characteristics are greatly improved.

- Low ESR at a high frequency range.
- High ripple current capability.
- Long life and high reliability.(Reliability:0.1%/1000hrs)


Applications

- Switching Power Supply and DC/DC Converter.
- Buck up Power Supplies of CPU(VRM etc.)
- Miniature high Power Supply.



Any environmental hazardous substances are not used.

The lead free of terminal plating (Sn 100%)

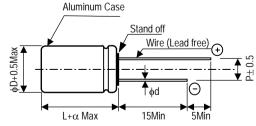


Specifications

| Items | | Characteristics | | |
|-----------------------|--------------------|---|--|--|
| | | Type (R5) | | |
| Operating Temp. Range | | - 55 to + 105°C | | |
| Rated Voltage Range | | 2.5 to 6.3V·DC | | |
| Capacitance Range | | 390 to 1500 _μ F | | |
| Capacitance Tolerance | | ± 20% (M) | | |
| Endurance | Condition | 105°C 2,000Hrs at rated voltage | | |
| | Capacitance | Within ± 20% of the value before test | | |
| | Leakage Current | Not to exceed the value specified | | |
| | Diddipation Factor | Not to exceed 150% of the value specified | | |
| Reliability | | 0.1% / 1,000hrs. Max (60%CL) | | |
| Others | | JIS-C-5101-4 | | |

Dimensions

| R.V.(V) | 2.5 | 4.0 | 6.3 | |
|-----------------|---------|---------|---------|--|
| Cap(μF) S.V.(V) | 2.8 | 4.6 | 7.2 | |
| 390 | | | 8×11.5 | |
| 470 | | | | |
| 560 | | 8×11.5 | | |
| 680 | 8×11.5 | | 10×12.5 | |
| 820 | 8×11.5 | 10×12.5 | 10×12.5 | |
| 1000 | | | | |
| 1200 | | 10×12.5 | | |
| 1500 | 10×12.5 | | | |



(Unit : mm)

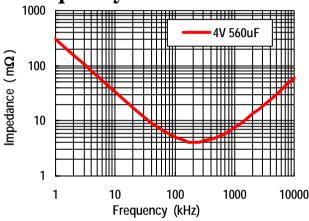
| φD×L | φd | Р | α | |
|---------|-----|-----|-----|--|
| 8×11.5 | 0.6 | 3.5 | 1.5 | |
| 10×12.5 | 0.6 | 5.0 | 1.5 | |

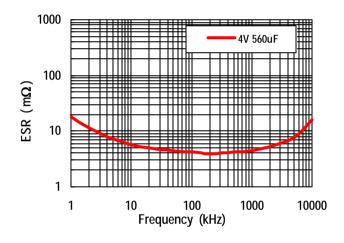
Functional Polymer Capacitors (FPCAP)

Part number & Specifications

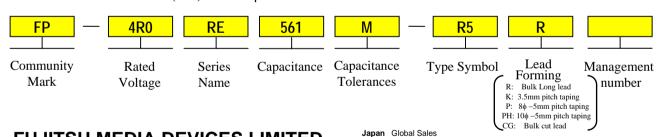
| Rated Voltage | Capacitance | Part Number | Leakage Current | tan ₈ | ESR | Max mun permissible Ripple Current | Case Size |
|------------------|----------------------------|-------------------|-----------------|------------------|----------------------------|---------------------------------------|-------------------|
| (V) | (_µ F, at120Hz) | | (μA, 2 minutes) | | (m $_{\Omega}$, at100kHz) | (mA, r.m.s.) | $_{\phi}$ D×L(mm) |
| 2.5 | 680 | FP-2R5RE681M-R5□□ | 425.0 | 0.150 | 5 | 6630 | 8×11.5 |
| | 820 | FP-2R5RE821M-R5□□ | 512.5 | 0.150 | 5 | 6630 | 8×11.5 |
| | 1500 | FP-2R5RE152M-R5□□ | 937.5 | 0.150 | 5 | 7220 | 10×12.5 |
| 4.0 | 560 | FP-4R0RE561M-R5□□ | 560.0 | 0.150 | 5 | 6630 | 8×11.5 |
| | 820 | FP-4R0RE821M-R5□□ | 820.0 | 0.150 | 5 | 7220 | 10×12.5 |
| | 1200 | FP-4R0RE122M-R5□□ | 1200.0 | 0.150 | 5 | 7220 | 10×12.5 |
| 6.3 | 390 | FP-6R3RE391M-R5□□ | 614.3 | 0.150 | 5 | 6630 | 8×11.5 |
| | 680 | FP-6R3RE681M-R5□□ | 1071.0 | 0.150 | 5 | 7220 | 10×12.5 |
| | 820 | FP-6R3RE821M-R5□□ | 1291.5 | 0.150 | 5 | 7220 | 10×12.5 |







Part Number (EX) 4V560µF



FUJITSU MEDIA DEVICES LIMITED

http://jp.fujitsu.com/fmd/en/

North and South America FUJITSU MEDIA DEVICES OF AMERICA, INC. Tel: +1-408-746-7500 Fax: +1-408-746-7555 http://www.fmda.fujitsu.com/

Europe

FUJITSU MICROELECTRONICS EUROPE GmbH Tel: +49-6103-690-0 Fax: +49-6103-690-122 http://www.fme.fujitsu.com/

. Shin-Yokohama Square Bldg., 14F Shin-Yokohama 2-3-12, Kohoku-ku, Yokohama, Kanagawa 222-0033, Japan Tel: +81-45-471-0061 Fax: +81-45-471-0076

FUJITSU MEDIA DEVICES HONG KONG LTD. Tel: +852-2866-8509

Fax: +852-2866-8287 (Taiwan Representative office)

Tel: +886-2-2311-2255

Fax: +886-2-2371-8347

FUJITSU MEDIA DEVICES TRADING (SHANGHAI) LTD. Tel: +86-21-6323-4560

Fax: +86-21-6323-4510

Specifications are subject to change without notice. For further information please contact each office

Specifications are subject to change without notice. For further information please contact each office.

The contents of this document are subject to change without notice.

Customers are advised to consult with FUJITSU MEDIA DEVICES sales representatives before ordering.

The information, such as descriptions of function and application circuit examples, in this document are presented solely for the purpose of reference to show examples of operations and uses of FUJITSU MEDIA DEVICES electronic device; FUJITSU MEDIA DEVICES does not warrant proper operation of the device with respect to use based on such information. When you develop equipment incorporating the device based on such information, you must assume any responsibility arising out of such use of the information. FUJITSU MEDIA DEVICES assumes no liability for any damages whatsoever arising out of the use of the information in this document, including descriptions of function and schematic diagrams, shall not be construed as license of the use or exercise of any intellectual property right, such as patent right or copyright, or any other right of FUJITSU MEDIA DEVICES or any third party or does FUJITSU MEDIA DEVICES arrant non-infringement of any third-party's intellectual property right or other right by using such information. FUJITSU MEDIA DEVICES assumes no liability for any intringement of the intellectual property right or other right to third parties which would result from the use of information contained herein. The products described in this document are designed, and manufactured as contemplated for general use, including without limitation, ordinary industrial use, general office use, personal use, and household use, but are not designed, developed and manufactured as contemplated (1) for use accompanying fatal risks or dangers that, unless extremely high stalety is secured, could have a serious effect to the public, and could lead directly to death, personal injury, severe physical damage or other loss (i.e., submersible repeater and arti from Japan.