### 3.0x2.5mm SURFACE MOUNT LED LAMP

Part Number: KPB-3025ESGC-KM

High Efficiency Red Super Bright Green

#### **Features**

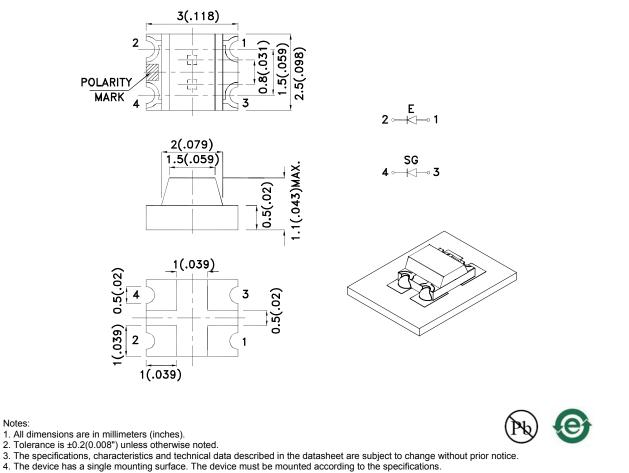
- 3.0mmx2.5mm SMT LED, 1.1mm thickness.
- Bi-color,Low power consumption.
- · Wide viewing angle.
- Ideal for backlight and indicator.
- Package : 2000pcs / reel.
- Moisture sensitivity level : level 3.
- RoHS compliant.

#### Description

The High Efficiency Red source color devices are made with Gallium Arsenide Phosphide on Gallium Phosphide Orange Light Emitting Diode.

The Super Bright Green source color devices are made with Gallium Phosphide Green Light Emitting Diode.

#### **Package Dimensions**



SPEC NO: DSAG6295 **APPROVED: WYNEC** 

Notes:

**REV NO: V.3 CHECKED: Allen Liu**  DATE: FEB/17/2011 DRAWN: Y.H.Wu

PAGE: 1 OF 6 ERP: 1203000696

Selection Guide					
Part No.	Dice	Lens Type	lv (mcd) [2] @ 20mA		Viewing Angle [1]
			Min.	Тур.	201/2
KPB-3025ESGC-KM	High Efficiency Red (GaAsP/GaP)	Water Clear	8	15	120°
	Super Bright Green (GaP)	Water Clear	8	15	

Notes:

θ1/2 is the angle from optical centerline where the luminous intensity is 1/2 of the optical peak value.
Luminous intensity/ luminous Flux: +/-15%.

### Electrical / Optical Characteristics at TA=25°C

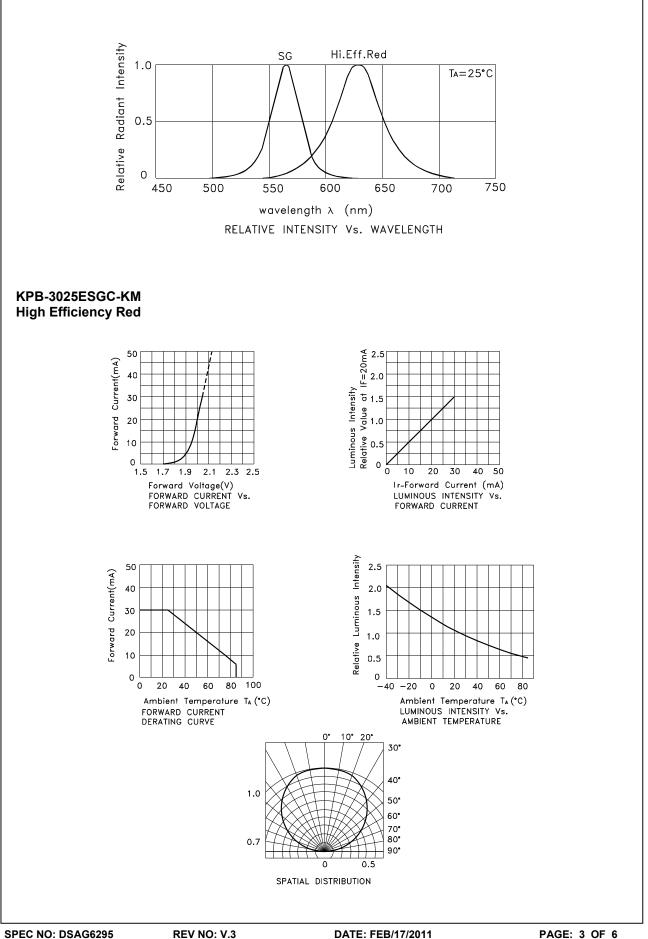
Symbol	Parameter	Device	Тур.	Max.	Units	Test Conditions
λpeak	Peak Wavelength	High Efficiency Red Super Bright Green	627 565		nm	I⊧=20mA
λD [1]	Dominant Wavelength	High Efficiency Red Super Bright Green	625 568		nm	I⊧=20mA
Δλ1/2	Spectral Line Half-width	High Efficiency Red Super Bright Green	45 30		nm	IF=20mA
С	Capacitance	High Efficiency Red Super Bright Green	15 15		pF	VF=0V;f=1MHz
Vf [2]	Forward Voltage	High Efficiency Red Super Bright Green	2.0 2.2	2.5 2.5	V	IF=20mA
lr	Reverse Current	High Efficiency Red Super Bright Green		10 10	uA	VR = 5V

Notes: 1.Wavelength: +/-1nm. 2. Forward Voltage: +/-0.1V.

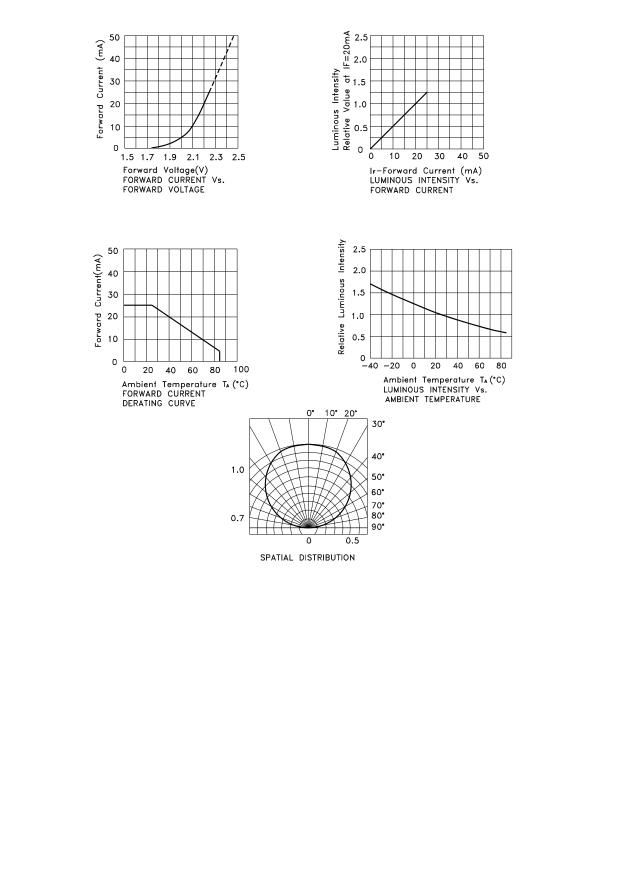
#### Absolute Maximum Ratings at TA=25°C

Parameter	High Efficiency Red	Super Bright Green	Units		
Power dissipation	75	62.5	mW		
DC Forward Current	30	25	mA		
Peak Forward Current [1]	160	140	mA		
Reverse Voltage		V			
Operating Temperature	-40°C To +85°C				
Storage Temperature	-40°C To +85°C				

Note: 1. 1/10 Duty Cycle, 0.1ms Pulse Width.



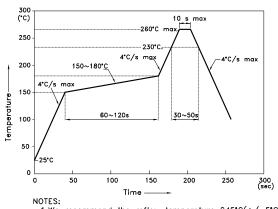
### Super Bright Green



### KPB-3025ESGC-KM

Reflow soldering is recommended and the soldering profile is shown below. Other soldering methods are not recommended as they might cause damage to the product.

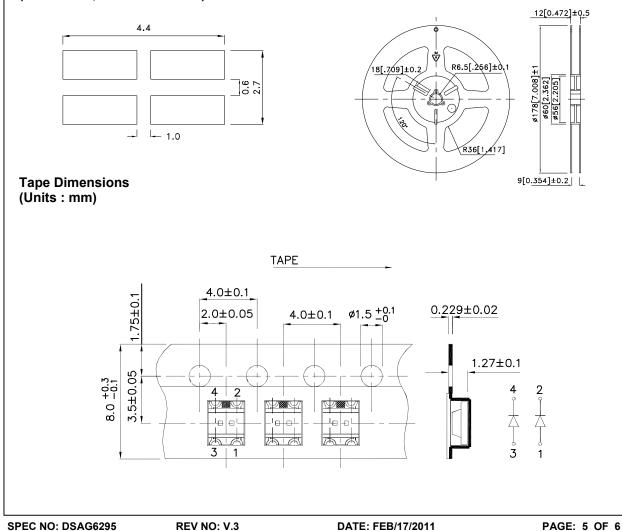
Reflow Soldering Profile For Lead-free SMT Process.



NOTES: 1.We recommend the reflow temperature 245°C(+/-5°C).The maximum soldering temperature should be limited to 260°C. 2.Don't cause stress to the epoxy resin while it is exposed to high temperature. 3.Number of reflow process shall be 2 times or less.



### **Reel Dimension**



**CHECKED: Allen Liu** 

DRAWN: Y.H.Wu

ERP: 1203000696

