

Vishay Semiconductors

Small Signal Fast Switching Diodes

Features

- · Silicon Epitaxial Planar Diodes
- · Saving space
- · Hermetic sealed parts
- Fits onto SOD-323 / SOT-23 footprints
- Electrical data identical with the devices 1N4148 and 1N4448 respectively
- MicroMELF package
- · AEC-Q101 qualified
- Compliant to RoHS directive 2002/95/EC and in accordance to WEEE 2002/96/EC
- Halogen-free according to IEC 61249-2-21 definition



· Extreme fast switches





ROHS COMPLIANT HALOGEN FREE



Mechanical Data

Case: MicroMELF
Weight: approx. 12 mg
Cathode band color: black
Packaging codes/options:

TR3 / 10 k per 13" reel (8 mm tape), 10 k/box TR / 2.5 k per 7" reel (8 mm tape), 12.5 k/box

Parts Table

Part	Type differentiation	Ordering code	Remarks	
MCL4148	$V_{RRM} = 100 \text{ V}, V_{F} \text{ at } I_{F} 50 \text{ mA} = 1 \text{ V}$	MCL4148-TR3 or MCL4148-TR	Tape and Reel	
MCL4448	$V_{RRM} = 100 \text{ V}, V_F \text{ at } I_F 100 \text{ mA} = 1 \text{ V}$	MCL4448-TR3 or MCL4448-TR	Tape and Reel	

Absolute Maximum Ratings

T_{amb} = 25 °C, unless otherwise specified

Parameter	Test condition	Symbol	Value	Unit	
Repetitive peak reverse voltage		V _{RRM}	100	V	
Reverse voltage		V _R	75	V	
Peak forward surge current	t _p = 1 μs	I _{FSM}	2	A	
Repetitive peak forward current		I _{FRM}	450	mA	
Forward continuous current		I _F	200	mA	
Average forward current	V _R = 0	I _{FAV}	150	mA	
Power dissipation		P _{tot}	500	mW	

Vishay Semiconductors



Thermal Characteristics

T_{amb} = 25 °C, unless otherwise specified

Parameter	Test condition	Symbol	Value	Unit	
Junction to ambient air	Mounted on epoxy-glass hard tissue, Fig. 5, 35 µm copper clad, 0.9 mm ² copper area per electrode	R_{thJA}	500	K/W	
Junction temperature		T_j	175	°C	
Storage temperature range		T _{stg}	- 65 to + 175	°C	

Electrical Characteristics

T_{amb} = 25 °C, unless otherwise specified

Parameter	Test condition	Part	Symbol	Min.	Тур.	Max.	Unit
	I _F = 5 mA	MCL4448	V_{F}	620		720	mV
Forward voltage	I _F = 50 mA	MCL4148	V _F		860	1000	mV
	I _F = 100 mA	MCL4448	V _F		930	1000	mV
	V _R = 20 V		I _R			25	nA
Reverse current	V _R = 20 V, T _j = 150 °C		I _R			50	μΑ
	V _R = 75 V		I _R			5	μΑ
Breakdown voltage	$I_R = 100 \mu A, t_p/T = 0.01,$ $t_p = 0.3 \text{ ms}$		V _(BR)	100			V
Diode capacitance	$V_{R} = 0$, $f = 1$ MHz, $V_{HF} = 50$ mV		C _D			4	pF
Rectification efficiency	V _{HF} = 2 V, f = 100 MHz		η_r	45			%
	$I_F = I_R = 10 \text{ mA}, i_R = 1 \text{ mA}$		t _{rr}			8	ns
Reverse recovery time	$I_F = 10 \text{ mA}, V_R = 6 \text{ V},$ $I_R = 0.1 \text{ x } I_R, R_L = 100 \Omega$		t _{rr}			4	ns

Typical Characteristics

T_{amb} = 25 °C, unless otherwise specified

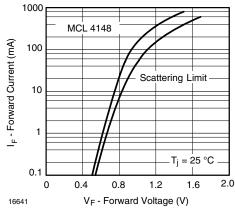


Figure 1. Forward Current vs. Forward Voltage

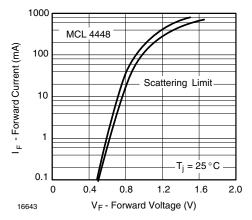


Figure 2. Forward Current vs. Forward Voltage





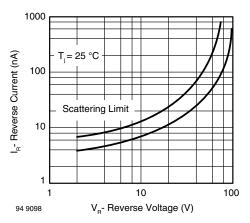


Figure 3. Reverse Current vs. Reverse Voltage

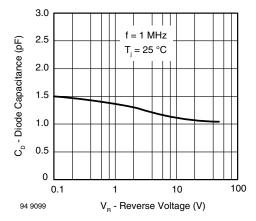


Figure 4. Diode Capacitance vs. Reverse Voltage

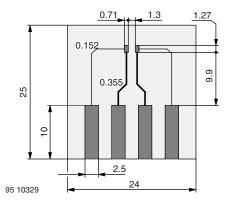
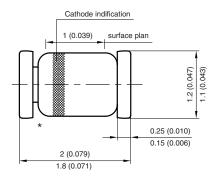


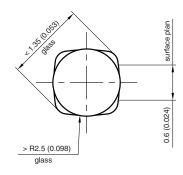
Figure 5. Board for R_{thJA} definition (in mm)

Vishay Semiconductors

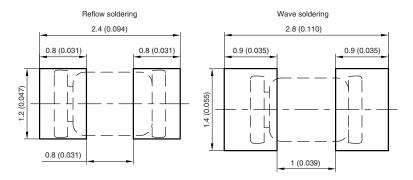


Package Dimensions in millimeter (inches): MicroMELF





Foot print recommendation:



Created - Date: 26.July.1996 Rev. 13 - Date: 07.June.2006 Document no.:6.560-5007.01-4

Rev. 2.0, 20-Aug-10

^{*} The gap between plug and glass can be either on cathode or anode side



Legal Disclaimer Notice

Vishay

Disclaimer

ALL PRODUCT, PRODUCT SPECIFICATIONS AND DATA ARE SUBJECT TO CHANGE WITHOUT NOTICE TO IMPROVE RELIABILITY, FUNCTION OR DESIGN OR OTHERWISE.

Vishay Intertechnology, Inc., its affiliates, agents, and employees, and all persons acting on its or their behalf (collectively, "Vishay"), disclaim any and all liability for any errors, inaccuracies or incompleteness contained in any datasheet or in any other disclosure relating to any product.

Vishay makes no warranty, representation or guarantee regarding the suitability of the products for any particular purpose or the continuing production of any product. To the maximum extent permitted by applicable law, Vishay disclaims (i) any and all liability arising out of the application or use of any product, (ii) any and all liability, including without limitation special, consequential or incidental damages, and (iii) any and all implied warranties, including warranties of fitness for particular purpose, non-infringement and merchantability.

Statements regarding the suitability of products for certain types of applications are based on Vishay's knowledge of typical requirements that are often placed on Vishay products in generic applications. Such statements are not binding statements about the suitability of products for a particular application. It is the customer's responsibility to validate that a particular product with the properties described in the product specification is suitable for use in a particular application. Parameters provided in datasheets and/or specifications may vary in different applications and performance may vary over time. All operating parameters, including typical parameters, must be validated for each customer application by the customer's technical experts. Product specifications do not expand or otherwise modify Vishay's terms and conditions of purchase, including but not limited to the warranty expressed therein.

Except as expressly indicated in writing, Vishay products are not designed for use in medical, life-saving, or life-sustaining applications or for any other application in which the failure of the Vishay product could result in personal injury or death. Customers using or selling Vishay products not expressly indicated for use in such applications do so at their own risk and agree to fully indemnify and hold Vishay and its distributors harmless from and against any and all claims, liabilities, expenses and damages arising or resulting in connection with such use or sale, including attorneys fees, even if such claim alleges that Vishay or its distributor was negligent regarding the design or manufacture of the part. Please contact authorized Vishay personnel to obtain written terms and conditions regarding products designed for such applications.

No license, express or implied, by estoppel or otherwise, to any intellectual property rights is granted by this document or by any conduct of Vishay. Product names and markings noted herein may be trademarks of their respective owners.

Material Category Policy

Vishay Intertechnology, Inc. hereby certifies that all its products that are identified as RoHS-Compliant fulfill the definitions and restrictions defined under Directive 2011/65/EU of The European Parliament and of the Council of June 8, 2011 on the restriction of the use of certain hazardous substances in electrical and electronic equipment (EEE) - recast, unless otherwise specified as non-compliant.

Please note that some Vishay documentation may still make reference to RoHS Directive 2002/95/EC. We confirm that all the products identified as being compliant to Directive 2002/95/EC conform to Directive 2011/65/EU.