# LOW CAPACITANCE UNBUMPED FLIP CHIP TVS ARRAY

#### DESCRIPTION

The ULLC0402FC05C Flip Chip employs advanced silicon P/N junction technology for unmatched board-level transient voltage protection against Electrostatic Discharge (ESD) and Electrical Fast Transients (EFT). Developed specifically for high-density circuit protection, this series meets the IEC 61000-4-2 and 61000-4-4 requirements. These devices are ideally suited for handheld devices, PCMCIA and SMART cards.

This low capacitance device provides ESD protection greater than 25 kilovolts with a peak pulse power dissipation of 200 Watts per line for an 8/20µs waveform. In addition, the ULLC0402FC05C features superior clamping performance, low leakage current characteristics and a response time of less than a nanosecond. Their low inductance virtually eliminates overshoot voltage due to package inductance.

#### **FEATURES**

- Compatible with IEC 61000-4-2 (ESD): Air 15kV, Contact 8kV
- Compatible with IEC 61000-4-4 (EFT): 40A, 5/50ns
- ESD Protection > 25 kilovolts
- Low ESD Overshoot Voltage
- · Bidirectional and Monolithic Structure
- Protection for 1 Line
- Low Capacitance: 6pF
- Low Leakage Current
- RoHS Compliant
- REACH Compliant


## **MECHANICAL CHARACTERISTICS**

- Standard EIA Chip Size: 0402
- Approximate Weight: 0.73 milligrams
- · Lead-Free Plating
- Flammability Rating UL 94V-0
- 8mm Plastic Tape per EIA Standard 481

# **APPLICATIONS**

- SMART Phones
- Portable Electronics
- SMART Cards

# **PIN CONFIGURATION**



# **TYPICAL DEVICE CHARACTERISTICS**

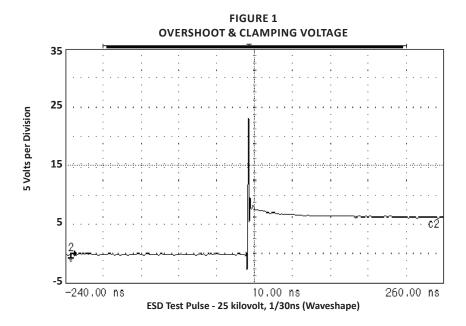
MAXIMUM RATINGS @ 25°C Unless Otherwise Specified						
PARAMETER SYMBOL VALUE UN						
Operating Temperature	T <sub>A</sub>	-55 to 150	°C			
Storage Temperature	T <sub>stg</sub>	-55 to 150	°C			

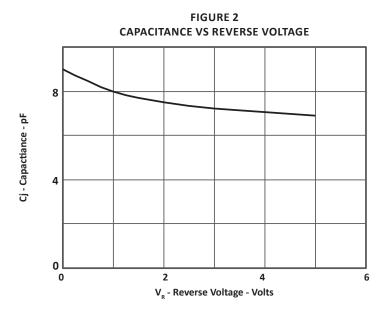
ELECTRICAL CHARACTERISTICS PER LINE @ 25°C Unless Otherwise Specified								
PART NUMBER (Note 1)	RATED STAND-OFF VOLTAGE	MINIMUM BREAKDOWN VOLTAGE	MAXIMUM LEAKAGE CURRENT	TYPICAL CAPACITANCE				
	V <sub>wm</sub> VOLTS	@ 1mA V <sub>(BR)</sub> VOLTS	@V <sub>wм</sub> Ι <sub>D</sub> μΑ	@0V, 1MHz C pF				
ULLC0402FC05C	5.0	6.0	1.0	6				

## NOTES

<sup>1.</sup> Device is bidirectional.

# TYPICAL DEVICE CHARACTERISTICS





05192.R7 10/12 Page 3 <u>www.protekdevices.com</u>

# SOLDER REFLOW INFORMATION

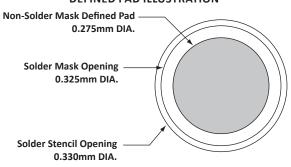
PRINTED CIRCUIT BOARD RECOMMENDATIONS					
PARAMETER	VALUE				
Pad Size on PCB	0.275mm				
Pad Shape	Round				
Pad Definition	Non-Solder Mask Defined Pads				
Solder Mask Opening	0.325mm Round				
Solder Stencil Thickness	0.150mm				
Solder Stencil Aperture Opening (Laser cut, 5% tapered walls)	0.330mm Round				
Solder Paste Type	No Clean				
Pad Protective Finish	OSP (Entek Cu Plus 106A)				
Tolerance - Edge To Corner Ball	±50μm				
Solder Ball Side Coplanarity (Only applies to bumped devices)	±20μm				
Maximum Dwell Time Above Liquidous (183°C)	60 seconds				
Soldering Maximum Temperature	270°C				

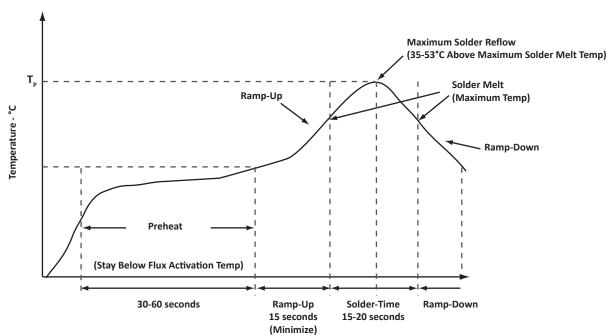
## **REQUIREMENTS**

#### Temperature:

 $$T_{_{P}}$$  for Lead-Free (Sn/Ag/Cu): 260-270°C Preheat time and temperature depends on solder paste and flux activation temperature, component size, weight, surface area and plating.

# RECOMMENDED NON-SOLDER MASK DEFINED PAD ILLUSTRATION





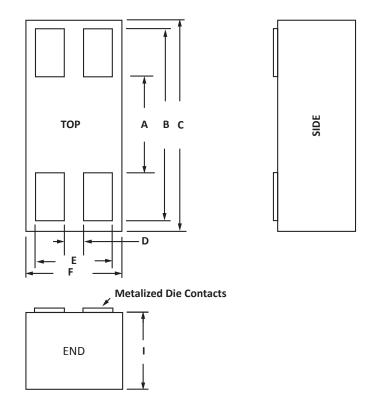


# **U0402 PACKAGE INFORMATION**

OUTLINE DIMENSIONS						
DIM	MILLIN	IETERS	INCHES			
DIM	MIN	MAX	MIN	MAX		
Α	0.0	61	0.0	124		
В	0.8	86	0.034			
С	0.98 1.02		0.038	0.040		
D	0.:	10	0.0	004		
Е	0.35		0.0	)14		
F	0.458	0.508	0.018	0.020		
I	0.4	106	0.0	16		

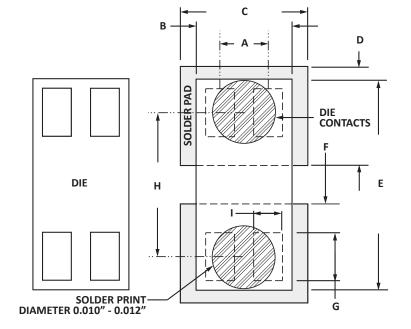
#### NOTES

- 1. Controlling dimensions in inches.
- 2. Decimal tolerance:  $.xxx \pm 0.05mm (0.002")$ .
- 3. Maximum chip size: 1.02mm (0.040") by 0.51mm (0.020").

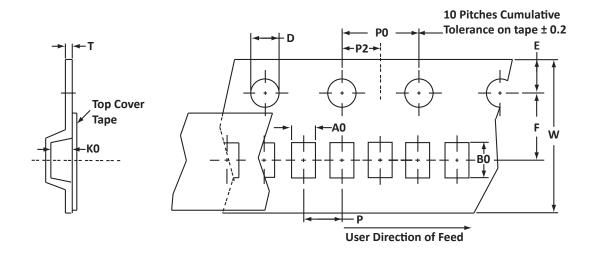


LAYOUT DIMENSIONS						
DIM	MILLIMETERS	INCHES				
ואווט	NOMINAL	NOMINAL				
Α	0.23	0.009				
В	0.48	0.019				
С	0.69	0.027				
D	0.46	0.018				
Е	0.99	0.039				
F	0.20	0.008				
G	0.20	0.008				
Н	0.66	0.026				
ı	0.13	0.005				

Controlling dimensions in inches.
 Decimal tolerance: .xxx ± 0.05mm (0.002").



# TAPE AND REEL INFORMATION

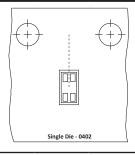


	SPECIFICATIONS											
REEL DIA.	TAPE WIDTH	Α0	В0	КО	D	E	F	w	P0	P2	Р	Tmax
178(7")	8	0.70 ± 0.05	1.15 ± 0.10	0.56 ± 0.05	1.55 ± 0.05	1.75 ± 0.10	3.50 ± 0.05	8.00 ± 0.20	4.00 ± 0.05	2.00 ± 0.05	2.00 ± 0.05	0.25

#### NOTES

- Dimensions in millimeters.
- 2. Top view of tape. Metal contacts are face down in tape package.
- 3. Orientation: preferred stencil 0.1mm (0.004").
- 4. Surface mount product is taped and reeled in accordance with EIA 481.
- 5. 8mm plastic tape: 7" Reels 5,000 (pocket under hole skipped) pieces per reel.
- 6. Marking on Reel part number, date code and lot number.

# **TAPE & REEL ORIENTATION**



Package outline, pad layout and tape specifications per document number 06020.R6 8/12.

ORDERING INFORMATION							
BASE PART NUMBER LEADFREE SUFFIX TAPE SUFFIX QTY/REEL REEL SIZE TUBE QTY							
ULLC0402FC05C	-n/a	-T75-1	5,000	7"	n/a		
This device is only available in a Lead-Free configuration.							

05192.R7 10/12 Page 6 <u>www.protekdevices.com</u>

# **COMPANY INFORMATION**

#### **COMPANY PROFILE**

In business more than 20 years, ProTek Devices™ is a privately-held company located in Tempe, Arizona, that offers a product line of transient voltage suppressors (TVS); avalanche breakdown diodes; steering diode TVS arrays and other surge suppressor component products. These TVS devices protect electronic systems from the effects of lightning, electrostatic discharge (ESD), nuclear electromagnetic pulses (NEMP), inductive switching and EMI / RFI. ProTek Devices also offers high performance interface and linear products that include analog switches; multiplexers; LED drivers; audio control ICs; RF and related high frequency products. The analog devices work in a host of consumer; industrial; automotive and other applications.

#### **CONTACT US**

#### **Corporate Headquarters**

2929 South Fair Lane Tempe, Arizona 85282 USA

## By Telephone

General: 602-431-8101

Sales: & Marketing: 602-414-5109 Customer Service: 602-414-5114

Product Technical Support: 602-414-5107

#### By Fax

General: 602-431-2288

#### By E-mail:

Sales: sales@protekdevices.com

Customer Service: <a href="mailto:service@protekdevices.com">service@protekdevices.com</a>
Technical Support: <a href="mailto:support@protekdevices.com">support@protekdevices.com</a>

## ProTek Devices (Asia Pacific) Pte. Ltd.

8 Ubi Road 2, #06-19 Zervex

Singapore - 408538 Tel: +65-67488312 Fax: +65-67488313

#### Web

www.protekdevices.com

COPYRIGHT © ProTek Devices 2007 - This literature is subject to all applicable copyright laws and is not for resale in any manner.

 $SPECIFICATIONS: \ ProTek\ reserves\ the\ right\ to\ change\ the\ electrical\ and\ or\ mechanical\ characteristics\ described\ herein\ without\ notice.$ 

DESIGN CHANGES: ProTek reserves the right to discontinue product lines without notice and that the final judgement concerning selection and specifications is the buyer's and that in furnishing engineering and technical assistance. ProTek assumes no responsibility with respect to the selection or specifications of such products. ProTek makes no warranty, representation or guarantee regarding the suitability of its products for any particular purpose, nor does ProTek assume any liability arising out of the application or use of any product or circuit and specifically disclaims any and all liability without limitation special, consequential or incidental damages.

LIFE SUPPORT POLICY: ProTek Devices products are not authorized for use in life support systems without written consent from the factory.

PATENT INFORMATION: This device is patented under U.S. Patent No. Des. "6,867,436".