Features/Benefits

- Spherical actuator allows actuation force off center ± 30° with regard to vertical
- Total travel 1.2 mm
- Sealed against flux
 - **RoHS compliant and compatible**

Specification

FUNCTION: Momentary action CONTACT ARRANGEMENT: 1 make contact = SPST, N.O. DISTANCE BETWEEN BUTTON CENTERS (min.): 7.62 (0.300) TERMINALS: PC pins SEALING: IP60

Typical Applications

- Automotive
- Cranes, off road, railway
- Factory automation
- Security systems



Environmental	Silver	Gold
OPERATING TEMPERATURE: STORAGE TEMPERATURE:		-40°C to 125°C -55°C to 125°C

Packaging

Delivered in boxes of 500 pieces.

Mechanical

Туре	Actuation force	Operating life (operations)	Operating life (operations)	Travel to
iype	N (grams)	axial	radial	make
KSJ0M21160SH	1,5 - 2,5	100,000	30,000	0,7 ± 0,25
KSJ0M41180SH	2,25 - 3,75	100,000	30,000	0,55 ± 0,25
KSJ0M21180SH	1,5 -2,5	100,000	30,000	0,35 ± 0,2
KSJ0M91180SH	3,1 -4,7	100,000	30,000	0,7 ± 0,25

Electrical	Silver	Gold		
MAXIMUM POWER:	1 VA	0.2 VA		
MAXIMUM VOLTAGE:	32 VDC	32 VDC		
MINIMUM VOLTAGE:	20 mV	20 mV		
MAXIMUM CURRENT:	50 mA	50 mA		
MINIMUM CURRENT:	1 mA	1 mA		
DIELECTRIC STRENGTH (50 Hz, 1 min.): ≥ 300 Vrms				
CONTACT RESISTANCE: ≤100mOhms				
INSULATION RESISTANCE (100V): > 10° ohms				
BOUNCE TIME: < 1 ms				

Process

Wave soldering, compatible with lead free soldering profile.

NOTE: Specifications listed above are for switches with standard options. For information on specific and custom switches, consult Customer Service Center.

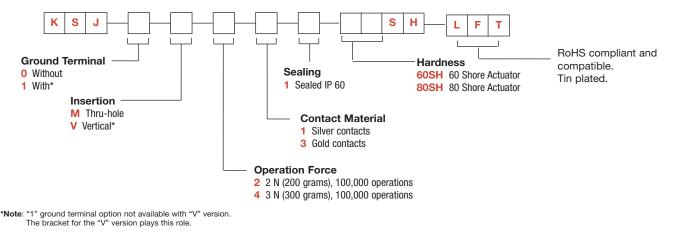
This data sheet does not provide enough information for applications which require a certain level of quality or safety such as automotive, medical systems, safety equipment. Please contact your sales representative to get contractual specification package.

* Please contact your C&K represenative for any question regarding the product intergration.

How To Order

Our easy build-a-switch concept allows you to mix and match options to create the switch you need. To order, select desired option from each category and place it in the appropriate box.

However, please note that all the combinations of these options are not feasible. For any part number different from those listed in the table above, please consult your local represenative.

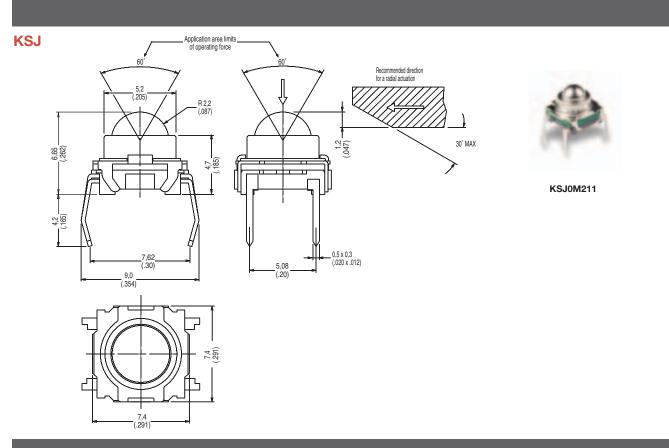




Dimensions are shown: Inch (mm) Specifications and dimensions subject to change

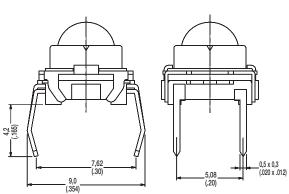
[]

Β

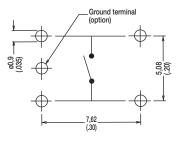


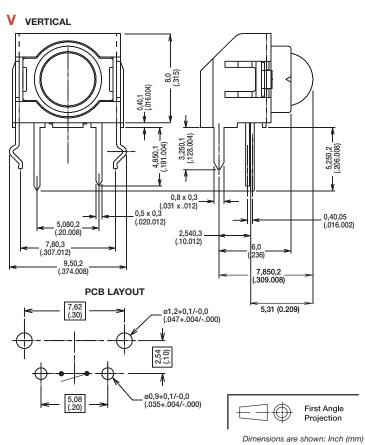
INSERTION













Specifications and dimensions subject to change

-----jj