Vishay High Power Products

Standard Recovery Diodes (Hockey PUK Version), 700 A

FEATURES

- Wide current range
- High voltage ratings up to 4500 V
- High surge current capabilities
- Diffused junction
- Hockey PUK version
- Case style DO-200AB (B-PUK)
- Lead (Pb)-free

TYPICAL APPLICATIONS

- Converters
- Power supplies
- High power drives
- · Auxiliary system supplies for traction applications

MAJOR RATINGS AND CHARACTERISTICS					
PARAMETER	TEST CONDITIONS	VALUES	UNITS		
1		700	А		
IF(AV)	T _{hs}	55	°C		
		1310	А		
IF(RMS)	T _{hs}	25	°C		
	50 Hz	7500	Α		
IFSM	60 Hz	7850	A		
l ² t	50 Hz	281	kA ² s		
	60 Hz	257	KA-S		
V _{RRM}	Range	3000 to 4500	V		
TJ		- 40 to 150	°C		

ELECTRICAL SPECIFICATIONS

VOLTAGE RATINGS							
TYPE NUMBER	VOLTAGE CODE	V _{RRM} , MAXIMUM REPETITIVE PEAK REVERSE VOLTAGE V	V _{RSM} , MAXIMUM NON-REPETITIVE PEAK REVERSE VOLTAGE V	I _{RRM} MAXIMUM AT T _J = T _J MAXIMUM mA			
	30	3000	3100				
SD700CL	36	3600	3700	50			
40		4000	4100	50			
	45	4600	4600				

For technical questions, contact: ind-modules@vishay.com



DO-200AB (B-PUK)

PRODUCT SUMMARY				
I _{F(AV)}	700 A			



SD700C..L Series

Vishay High Power Products Standard Recovery Diodes (Hockey PUK Version), 700 A



FORWARD CONDUCTION						
PARAMETER	SYMBOL	TEST CONDITIONS		VALUES	UNITS	
Maximum average forward current	1	180° conduction, half sine wave Double side (single side) cooled		700 (345)	А	
at heatsink temperature	I _{F(AV)}			55 (85)	55 (85) °C	
Maximum RMS forward current	I _{F(RMS)}	25 °C heatsink temperature double side cooled		1310		
		t = 10 ms	No voltage	Sinusoidal half wave, initial T _J = T _J maximum	7500	А
Maximum peak, one-cycle forward,		t = 8.3 ms	reapplied		7850	
non-repetitive surge current	I _{FSM}	t = 10 ms	100 % V _{RRM} reapplied		6310	
		t = 8.3 ms			6600	
	Maximum I ² t for fusing I ² t $I^{2}t = 10 \text{ ms} $ No voltage reapplied $t = 8.3 \text{ ms} $ reapplied $t = 10 \text{ ms} $ 100 % V _{RRM} reapplied reapplied I = 8.3 ms reapplied I = 8.3 ms	t = 10 ms	Ŭ		281	kA ² s
Maximum 1 ² t for fusing		t = 8.3 ms			257	
Maximum i-t for fusing		t = 10 ms	100 % V _{RRM}		199	
			182	1		
Maximum I ² \sqrt{t} for fusing	l²√t	t = 0.1 to 10 ms, no voltage reapplied		2810	kA²√s	
Low level value of threshold voltage	V _{F(TO)1}	(16.7 % x π x I _{F(AV)} < I < π x I _{F(AV)}), T _J = T _J maximum		0.88	N	
High level value of threshold voltage	V _{F(TO)2}	$(I > \pi x I_{F(AV)}), T_J = T_J maximum$		0.99	V	
Low level value of forward slope resistance	r _{f1}	(16.7 % x π x I _{F(AV)} < I < π x I _{F(AV)}), T _J = T _J maximum		0.78		
High level value of forward slope resistance	r _{f2}	$(I > \pi \times I_{F(AV)}), T_J = T_J maximum$			0.73	mΩ
Maximum forward voltage drop	V _{FM}	$I_{pk} = 1000 \text{ A}, T_J = T_J \text{ maximum}, t_p = 10 \text{ ms sinusoidal wave}$, t _p = 10 ms sinusoidal wave	1.66	V

THERMAL AND MECHANICAL SPECIFICATIONS					
PARAMETER	SYMBOL	TEST CONDITIONS	VALUES	UNITS	
Maximum junction operating temperature range	TJ		- 40 to 150	°C	
Maximum storage temperature range	T _{Stg}		- 55 to 200		
Maximum thermal resistance,	Б	DC operation single side cooled	0.011	K/W	
junction to heatsink		DC operation double side cooled	0.05	- r./ vv	
Mounting force, ± 10 %			9800 (1000)	N (kg)	
Approximate weight			250	g	
Case style	See dimensions - link at the end of datasheet DO-200AB (B-PUk		(B-PUK)		

CONDUCTION ANGLE	SINUSOIDAL CONDUCTION		RECTANGULAR CONDUCTION		TEST CONDITIONS	
CONDUCTION ANGLE	SINGLE SIDE	DOUBLE SIDE	SINGLE SIDE	DOUBLE SIDE	TEST CONDITIONS	UNITS
180°	0.011	0.011	0.008	0.008		
120°	0.014	0.015	0.014	0.014		
90°	0.018	0.018	0.019	0.019	$T_J = T_J$ maximum	K/W
60°	0.026	0.026	0.027	0.028		
30°	0.045	0.046	0.046	0.046		

Note

• The table above shows the increment of thermal resistance R_{thJ-hs} when devices operate at different conduction angles than DC



Standard Recovery Diodes Vishay High Power Products (Hockey PUK Version), 700 A

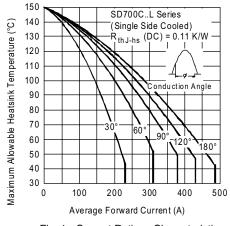


Fig. 1 - Current Ratings Characteristics

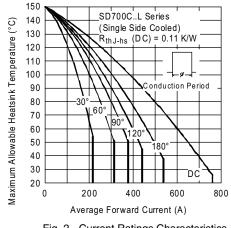


Fig. 2 - Current Ratings Characteristics

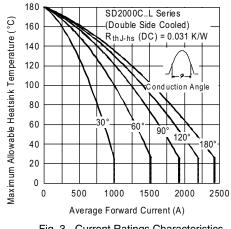
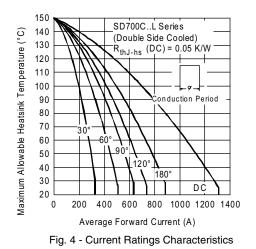
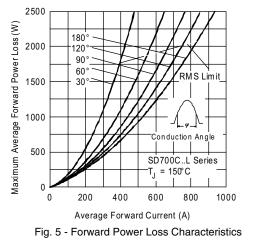
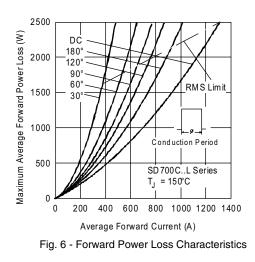


Fig. 3 - Current Ratings Characteristics

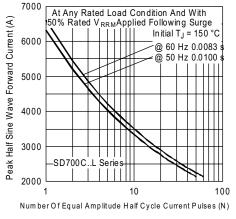


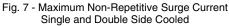


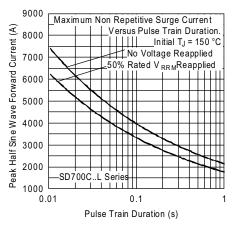


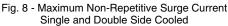
SD700C..L Series

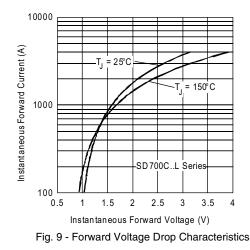
Vishay High Power Products Standard Recovery Diodes (Hockey PUK Version), 700 A

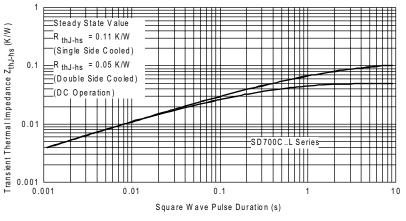










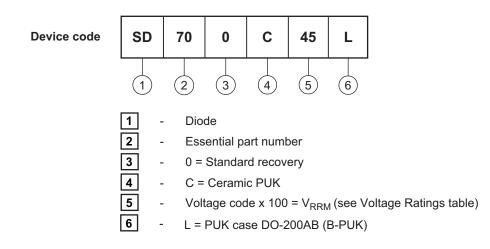






Standard Recovery Diodes Vishay High Power Products (Hockey PUK Version), 700 A

ORDERING INFORMATION TABLE



LINKS TO RELATED DOCUMENTS		
Dimensions	http://www.vishay.com/doc?95246	

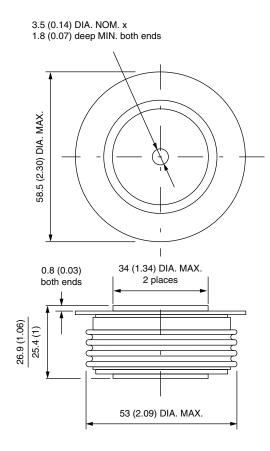


Outline Dimensions

Vishay Semiconductors

DO-200AB (B-PUK)

DIMENSIONS in millimeters (inches)



Quote between upper and lower pole pieces has to be considered after application of mounting force (see Thermal and Mechanical Specifications)



Vishay

Disclaimer

ALL PRODUCT, PRODUCT SPECIFICATIONS AND DATA ARE SUBJECT TO CHANGE WITHOUT NOTICE TO IMPROVE RELIABILITY, FUNCTION OR DESIGN OR OTHERWISE.

Vishay Intertechnology, Inc., its affiliates, agents, and employees, and all persons acting on its or their behalf (collectively, "Vishay"), disclaim any and all liability for any errors, inaccuracies or incompleteness contained in any datasheet or in any other disclosure relating to any product.

Vishay makes no warranty, representation or guarantee regarding the suitability of the products for any particular purpose or the continuing production of any product. To the maximum extent permitted by applicable law, Vishay disclaims (i) any and all liability arising out of the application or use of any product, (ii) any and all liability, including without limitation special, consequential or incidental damages, and (iii) any and all implied warranties, including warranties of fitness for particular purpose, non-infringement and merchantability.

Statements regarding the suitability of products for certain types of applications are based on Vishay's knowledge of typical requirements that are often placed on Vishay products in generic applications. Such statements are not binding statements about the suitability of products for a particular application. It is the customer's responsibility to validate that a particular product with the properties described in the product specification is suitable for use in a particular application. Parameters provided in datasheets and/or specifications may vary in different applications and performance may vary over time. All operating parameters, including typical parameters, must be validated for each customer application by the customer's technical experts. Product specifications do not expand or otherwise modify Vishay's terms and conditions of purchase, including but not limited to the warranty expressed therein.

Except as expressly indicated in writing, Vishay products are not designed for use in medical, life-saving, or life-sustaining applications or for any other application in which the failure of the Vishay product could result in personal injury or death. Customers using or selling Vishay products not expressly indicated for use in such applications do so at their own risk and agree to fully indemnify and hold Vishay and its distributors harmless from and against any and all claims, liabilities, expenses and damages arising or resulting in connection with such use or sale, including attorneys fees, even if such claim alleges that Vishay or its distributor was negligent regarding the design or manufacture of the part. Please contact authorized Vishay personnel to obtain written terms and conditions regarding products designed for such applications.

No license, express or implied, by estoppel or otherwise, to any intellectual property rights is granted by this document or by any conduct of Vishay. Product names and markings noted herein may be trademarks of their respective owners.

Material Category Policy

Vishay Intertechnology, Inc. hereby certifies that all its products that are identified as RoHS-Compliant fulfill the definitions and restrictions defined under Directive 2011/65/EU of The European Parliament and of the Council of June 8, 2011 on the restriction of the use of certain hazardous substances in electrical and electronic equipment (EEE) - recast, unless otherwise specified as non-compliant.

Please note that some Vishay documentation may still make reference to RoHS Directive 2002/95/EC. We confirm that all the products identified as being compliant to Directive 2002/95/EC conform to Directive 2011/65/EU.