

**Micro Commercial Components** 



Micro Commercial Components 20736 Marilla Street Chatsworth CA 91311

Phone: (818) 701-4933 (818) 701-4939 Fax:

# SF11M **THRU** SF18M

# Features

- Lead Free Finish/RoHS Compliant(Note 1) ("P" Suffix designates RoHS Compliant. See ordering information) High Surge Capability
- Low Leakage
- Epoxy meets UL 94 V-0 flammability rating
- Moisture Sensitivity Level 1
- Super Fast Switching Speed For High Efficiency

# **Maximum Ratings**

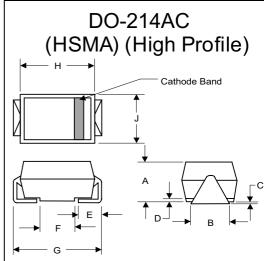
Operating Temperature: -65°C to +150°C Storage Temperature: -65°C to +150°C

MCC	Device	Maximum	Maximum	Maximum
Catalog	Marking	Recurrent	RMS	DC
Number		Peak Reverse	Voltage	Blocking
		Voltage	-	Voltage
SF11M	SF11	50V	35V	50V
SF12M	SF12	100V	70V	100V
SF13M	SF13	150V	105V	150V
SF14M	SF14	200V	140V	200V
SF15M	SF15	300V	210V	300V
SF16M	SF16	400V	280V	400V
SF18M	SF18	600V	420V	600V

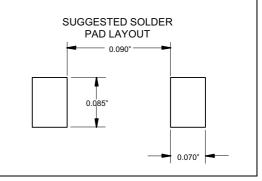
### Electrical Characteristics @ 25°C Unless Otherwise Specified

Average Forward Current	I <sub>F(AV)</sub>	1 A	T <sub>A</sub> = 55°C
Peak Forward Surge Current	I <sub>FSM</sub>	30A	8.3ms, half sine
Maximum Instantaneous Forward Voltage			
SF11M-SF15M SF16M-SF18M	$V_{F}$	.975V 1.75V	I <sub>FM</sub> = 1.0A; T <sub>A</sub> = 25°C
Maximum DC Reverse Current At Rated DC Blocking Voltage	I <sub>R</sub>	5μΑ 50μΑ	T <sub>A</sub> = 25°C T <sub>A</sub> = 150°C
Maximum Reverse Recovery Time SF11M-SF15M SF16M-SF18M	T <sub>rr</sub>	35ns 50ns	I <sub>F</sub> =0.5A, I <sub>R</sub> =1.0A, I <sub>rr</sub> =0.25A
Typical Junction Capacitance SF11M-SF15M SF16M-SF18M	CJ	15pF 10pF	Measured at 1.0MHz, V <sub>R</sub> =4.0V

1 Amp Glass **Passivated Super Fast Recovery Rectifier** 50 to 600 Volts



DIMENSIONS						
	INCHES		ММ			
DIM	MIN	MAX	MIN	MAX	NOTE	
Α	.078	.116	1.98	2.95		
В	.067	.089	1.70	2.25		
O	.002	.008	.05	.20		
D	_	.02	_	.51		
Е	.035	.055	.89	1.40		
F	.065	.096	1.65	2.45		
G	.205	.224	5.21	5.69		
Н	.160	.180	4.06	4.57		
J	.100	.112	2.57	2.84		

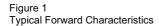


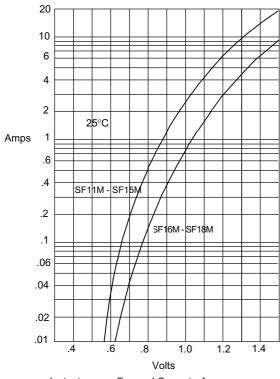
<sup>\*</sup>Pulse Test: Pulse Width 300µsec, Duty Cycle 1%
Notes: 1. High Temperature Solder Exemption Applied, see EU Directive Annex Notes 7

## SF11M thru SF18M

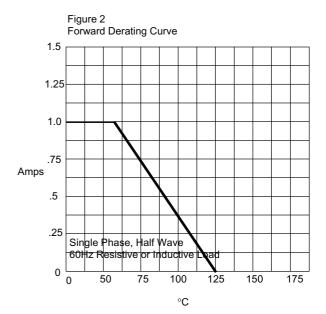
·M·C·C·

**Micro Commercial Components** 



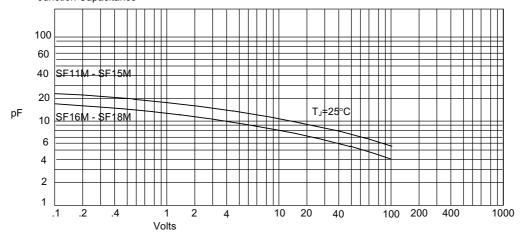


Instantaneous Forward Current - Amperes*versus* Instantaneous Forward Voltage - Volts



Average Forward Rectified Current - Amperes/ersus Ambient Temperature -°C

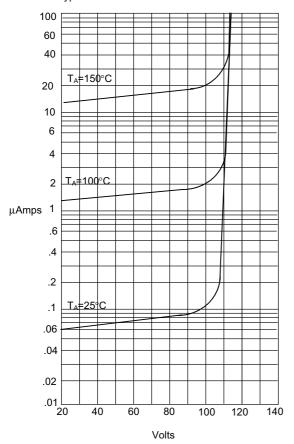




Junction Capacitance - pF*versus* Reverse Voltage - Volts

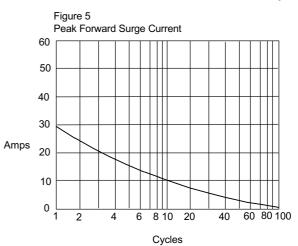
### SF11M thru SF18M

Figure 4
Typical Reverse Characteristics



·M·C·C·

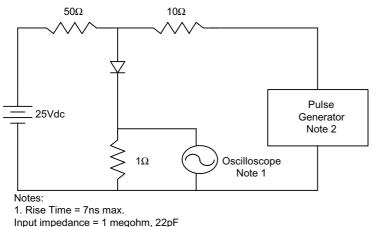
**Micro Commercial Components** 



Peak Forward Surge Current - Amperes *versus* Number Of Cycles At 60Hz - Cycles

Instantaneous Reverse Leakage Current - MicroAmperesversus Percent Of Rated Peak Reverse Voltage - Volts

Figure 6
Reverse Recovery Time Characteristic And Test Circuit Diagram



+0.5A

0

-0.25

1cm

Set Time Base for 20/100ns/cm

3. Resistors are non-inductive

2. Rise Time = 10ns max. Source impedance = 50 ohms



### **Ordering Information:**

Device	Packing	
Part Number-TP	Tape&Reel: 3Kpcs/Reel	

#### \*\*\*IMPORTANT NOTICE\*\*\*

**Micro Commercial Components Corp.** reserves the right to make changes without further notice to any product herein to make corrections, modifications, enhancements, improvements, or other changes. **Micro Commercial Components Corp.** does not assume any liability arising out of the application or use of any product described herein; neither does it convey any license under its patent rights, nor the rights of others. The user of products in such applications shall assume all risks of such use and will agree to hold **Micro Commercial Components Corp.** and all the companies whose products are represented on our website, harmless against all damages.

#### \*\*\*LIFE SUPPORT\*\*\*

MCC's products are not authorized for use as critical components in life support devices or systems without the express written approval of Micro Commercial Components Corporation.

#### \*\*\*CUSTOMER AWARENESS\*\*\*

Counterfeiting of semiconductor parts is a growing problem in the industry. Micro Commercial Components (MCC) is taking strong measures to protect ourselves and our customers from the proliferation of counterfeit parts. MCC strongly encourages customers to purchase MCC parts either directly from MCC or from Authorized MCC Distributors who are listed by country on our web page cited below. Products customers buy either from MCC directly or from Authorized MCC Distributors are genuine parts, have full traceability, meet MCC's quality standards for handling and storage. MCC will not provide any warranty coverage or other assistance for parts bought from Unauthorized Sources. MCC is committed to combat this global problem and encourage our customers to do their part in stopping this practice by buying direct or from authorized distributors.