



TECHNICAL DATA SHEET

Model Number PE15A6002 is a 1 to 2 GHz high gain limiting coaxial amplifer. The model operates with an input power range of -40 to +10 dBm and maintains a limited output of +19 dBm minimum. This amplifer offers a fat high 60 dB gain and a gain fatness of ±2.5 dB independent of the input. This excellent technical performance is achieved through the use of hybrid MIC design and advanced GaAs PHEMT devices, and supplied the power typically from a +12V DC power supply. The connectorized SMA module includes built-in voltage regulation, bias sequencing, and reverse bias protection for added reliability. The module is hermetically sealed for extreme environmental conditions.

Features

- 1 GHz to 2 GHz Frequency Range
- Wide Input Dynamic Range: -40 to +10 dBm
- Psat: 19dBm Min.
- High Small Signal Gain: 60 dB Min.
- Gain Flatness: ±2.5 dB max
- Noise Figure: 2.5 dB maximum
- VSWR (In/Out): 2:1

- 50 Ohm Input and Output Matched
- -30 to 70°C Operating Temperature
- Unconditionally Stable
- Regulated Supply & Bias Sequencing
- Hermetically Sealed Module
- Overvoltage External Protection for Easy Repair

Applications

- Electronic Warfare
- Test & Measurements
- Military & Space

- Military Communication Systems
- Broadband Communication
- Microwave Receivers
- Instantaneous Frequency Measurement Receivers

Electrical Specifications (TA = +25°C, DC Voltage = 12Volts, DC Current = 250mA)

Description	Minimum	Typical	Maximum	Units
Frequency Range	1		2	GHz
Small Signal Gain	60			dB
Gain Flatness		±2.5		dB
Input Power	-40		+10	dBm
Psat	+19			dBm
Psat Flatness			±1	dB
Noise Figure			2.5	dB
Input VSWR		2:1		
Output VSWR		2:1		
Operating DC Voltage	11	12	13	Volts
Operating DC Current			250	mA
Operating Temperature Range	-30		+70	°C

Click the following link (or enter part number in "SEARCH" on website) to obtain additional part information including price, inventory and certifications: 60 dB Gain, 19 dBm, 1 GHz to 2 GHz, Limiting Amplifer, -40 to 10 dBm Pin, SMA PE15A6002

PE15A6002



40

30

20

10 0 1

1.1

1.2

1.3

1.4



Gain(dB) 25 C

• Gain(dB) 70 C

Gain(dB) -30 C

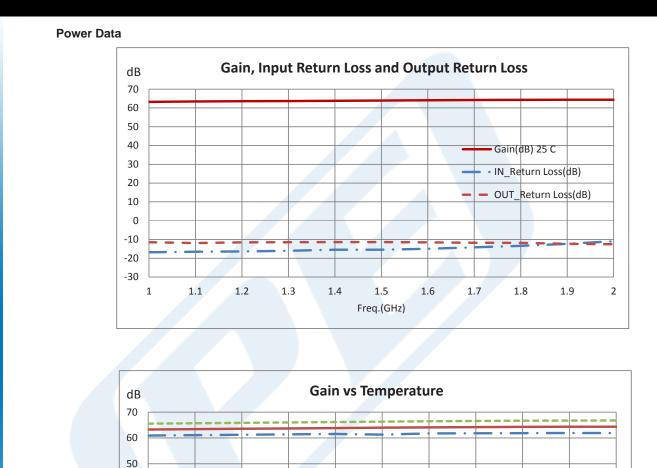
1.9

2

60 dB Gain, 19 dBm, 1 GHz to 2 GHz, Limiting Amplifer, -40 to 10 dBm Pin, SMA

TECHNICAL DATA SHEET

PE15A6002



Click the following link (or enter part number in "SEARCH" on website) to obtain additional part information including price, inventory and certifications: 60 dB Gain, 19 dBm, 1 GHz to 2 GHz, Limiting Amplifer, -40 to 10 dBm Pin, SMA PE15A6002

1.5

Freq.(GHz)

1.6

1.7

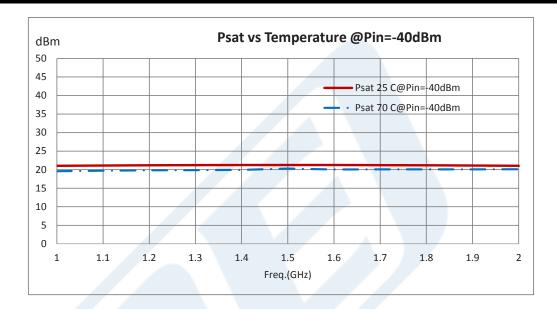
1.8

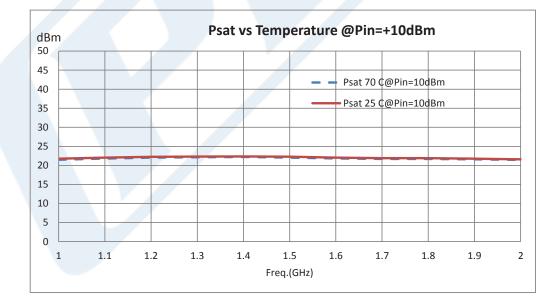




TECHNICAL DATA SHEET

PE15A6002





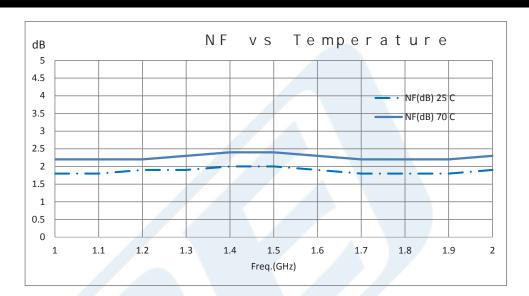
Click the following link (or enter part number in "SEARCH" on website) to obtain additional part information including price, inventory and certifications: 60 dB Gain, 19 dBm, 1 GHz to 2 GHz, Limiting Amplifer, -40 to 10 dBm Pin, SMA PE15A6002

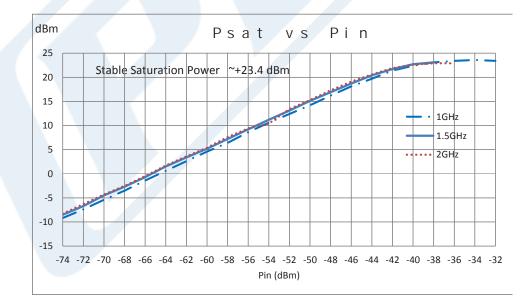




TECHNICAL DATA SHEET

PE15A6002





60 dB Gain, 19 dBm, 1 GHz to 2 GHz, Limiting Amplifer, -40 to 10 dBm Pin, SMA from Pasternack Enterprises has same day shipment for domestic and International orders. Our RF, microwave and millimeter wave products maintain a 99% availability and

Click the following link (or enter part number in "SEARCH" on website) to obtain additional part information including price, inventory and certifications: 60 dB Gain, 19 dBm, 1 GHz to 2 GHz, Limiting Amplifer, -40 to 10 dBm Pin, SMA PE15A6002





TECHNICAL DATA SHEET

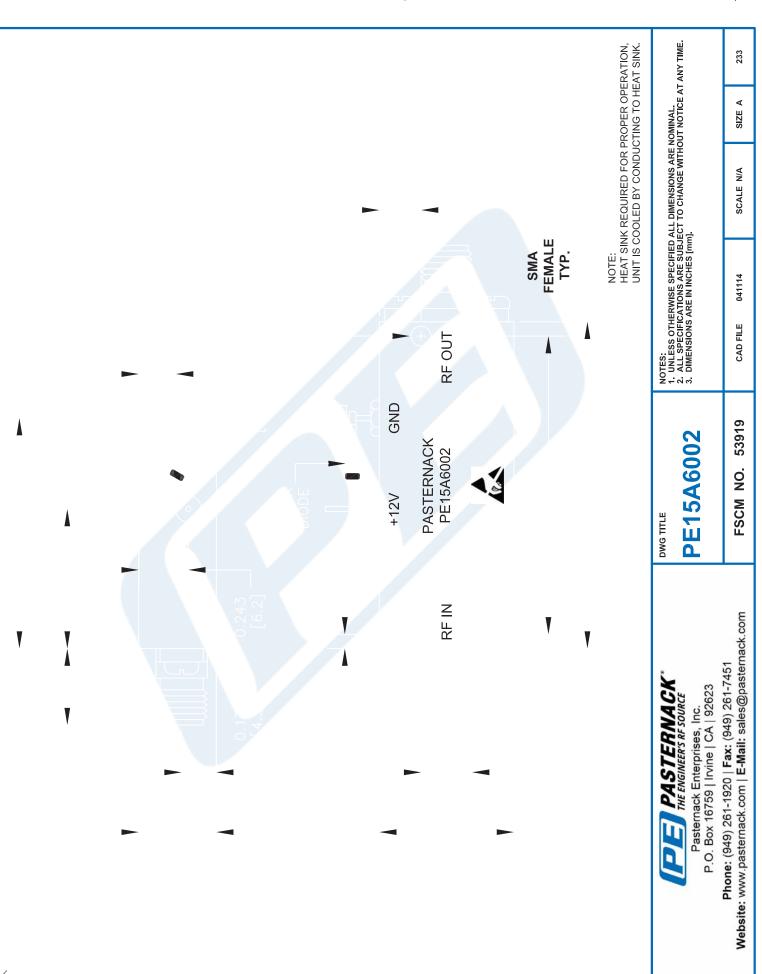
PE15A6002

are part of the broadest selection in the industry.

Click the following link (or enter part number in "SEARCH" on website) to obtain additional part information including price, inventory and certifications: 60 dB Gain, 19 dBm, 1 GHz to 2 GHz, Limiting Amplifer, -40 to 10 dBm Pin, SMA PE15A6002

URL: http://www.pasternack.com/60-db-gain-2-ghz-limiting-amplifer-40-10-dbm-pin-sma-pe15a6002-p.aspx

The information contained in this document is accurate to the best of our knowledge and representative of the part described herein. It may be necessary to make modifications to the part and/or the documentation of the part, in order to implement improvements. Pasternack reserves the right to make such changes as required. Unless otherwise stated, all specifications are nominal. Pasternack does not make any representation or warranty regarding the suitability of the part described herein for any particular purpose, and Pasternack does not assume any liability arising out of the use of any part or documentation.



PE15A6002 CAD Drawing

60 dB Gain, 19 dBm, 1 GHz to 2 GHz, Limiting Amplifer, -40 to 10 dBm Pin, SMA