### 

# **3 POLE LED DRIVER & BALLAST PROTECTION MODULE**

### DESCRIPTION

The PBSP-10K Series is designed to be used in conjunction with LED drivers, electric fluorescent and HID ballasts to provide an additional level of protection against power line disturbances in industrial and commercial applications.

### **FEATURES**

- UL Approved: E245450
- Protects Line to Neutral, Line to Ground and Neutral to Ground in Accordance with IEEE/ANSI C62.41.2 Guidelines
- Surge Current 10,000 Amps @ 8/20µs Waveform
- High Temperature Flameproof Plastic Enclosure
- Maximum Temperature Rating of 85°C
- Pulse Rating @ 8/20μs:
  - 1 @ 10,000A
  - 2 @ 6,500A

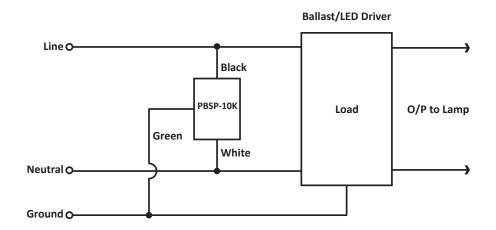
### **MECHANICAL CHARACTERISTICS**

- High Temperature Flameproof Plastic Enclosure
- Maximum Temperature Raing of 85°C (Surface)
- Approximate Weight: 116 grams
- Flammability Rating UL 94V-0
- Marking: Logo, Part Number, Device Information

## **APPLICATIONS**

- LED Drivers
- Universal Voltage Ballast

# APPLICATION



# TYPICAL DEVICE CHARACTERISTICS

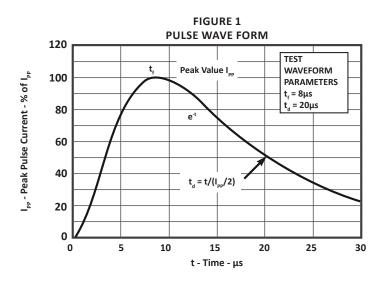
05455

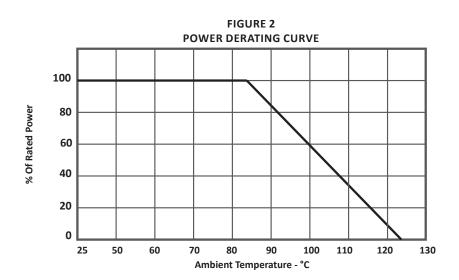
MAXIMUM RATINGS @ 25°C Unless Otherwise Specified						
PARAMETER	SYMBOL	VALUE	UNITS			
Peak Pulse Current (tp = 8/20μs)	I <sub>pp</sub>	10,000	Amps			
Operating Temperature	T,	-40 to 85	°C			
Storage Temperature	T <sub>stg</sub>	-40 to 85	°C			

ELECTRICAL CHARACTERISTICS PER LINE @ 25°C Unless Otherwise Specified							
PART NUMBER	RATED STAND-OFF VOLTAGE V <sub>WM</sub> VOLTS AC	ENERGY @2ms W <sub>v</sub> 1 X PULSE JOULES	MAXIMUM PEAK PULSE CURRENT (8/20μs) I <sub>pp</sub> AMPS	MAXIMUM CLAMPING VOLTAGE (Fig. 1) @ I <sub>p</sub> = 100A V <sub>c</sub> VOLTS	TYPICAL CAPACITANCE @0V, 1MHz C pF		
PBSP-120-10K	120	275	10000	660	1500		
PBSP-220-10K	220	440	10000	1350	750		
PBSP-240-10K	240	460	10000	1355	740		
PBSP-277-10K	277	500	10000	1400	720		
PBSP-380-10K	340	565	10000	1680	600		

# TYPICAL DEVICE CHARACTERISTICS

05455

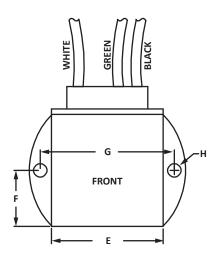


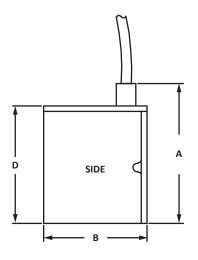


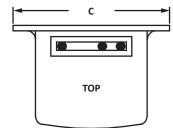
### PACKAGE INFORMATION

05455

SOLDER PAD OUTLINE DIMENSIONS							
DIM	INCHES		MILIMETERS				
	MIN	MAX	MIN	MAX			
А	1.95	1.99	49.5	50.5			
В	1.44	1.48	36.5	37.5			
С	2.18	2.22	55.5	56.5			
D	1.63	1.67	41.5	42.5			
E	1.55	1.59	39.5	40.5			
F	0.77	0.81	19.5	20.5			
G	1.87	1.91	47.5	48.5			
н	0.19	0.21	4.8	5.2			







### COMPANY INFORMATION

### **COMPANY PROFILE**

In business more than 20 years, ProTek Devices<sup>™</sup> is a privately held semiconductor company. The company offers a product line of overvoltage protection and overcurrent protection components. These include transient voltage suppressor array (TVS arrays) avalanche breakdown diode, steering diode TVS array and electronics SMD chip fuses. These components deliver circuit protection in electronic systems from numerous overvoltage and overcurrent events. They include lightning; electrostatic discharge (ESD); nuclear electromagnetic pulses (NEMP); inductive switching; and electromagnetic interference (EMI) / radio frequency interference (RFI). ProTek Devices also offers high performance interface and linear products. They include analog switches; multiplexers; LED drivers; LED wafer die for ESD protection; audio control ICs; RF and related high frequency products.

### CONTACT US

### **Corporate Headquarters**

2929 South Fair Lane Tempe, Arizona 85282 USA

### By Telephone

General: 602-431-8101 Sales: & Marketing: 602-414-5109 Customer Service: 602-414-5114 Product Technical Support: 602-414-5107

#### By Fax

General: 602-431-2288

#### By E-mail:

Asia Sales: <u>asiasales@protekdevices.com</u> Europe Sales: <u>europesales@protekdevices.com</u> U.S. Sales: <u>ussales@protekdevices.com</u> Distributor Sales: <u>distysales@protekdevices.com</u> Customer Service: <u>service@protekdevices.com</u> Technical Support: <u>support@protekdevices.com</u>

### ProTek Devices (Asia Pacific) Pte. Ltd.

8 Ubi Road 2, #06-19 Zervex Singapore - 408538 Tel: +65-67488312 Fax: +65-67488313

#### Web

www.protekdevices.com

COPYRIGHT © ProTek Devices 2014 - This literature is subject to all applicable copyright laws and is not for resale in any manner.

SPECIFICATIONS: ProTek reserves the right to change the electrical and or mechanical characteristics described herein without notice.

DESIGN CHANGES: ProTek reserves the right to discontinue product lines without notice and that the final judgement concerning selection and specifications is the buyer's and that in furnishing engineering and technical assistance. ProTek assumes no responsibility with respect to the selection or specifications of such products. ProTek makes no warranty, representation or guarantee regarding the suitability of its products for any particular purpose, nor does ProTek assume any liability arising out of the application or use of any product or circuit and specifically disclaims any and all liability without limitation special, consequential or incidental damages.

LIFE SUPPORT POLICY: ProTek Devices products are not authorized for use in life support systems without written consent from the factory.