Optical Encoders



Optical and Mechanical Encoders

SERIES 61A

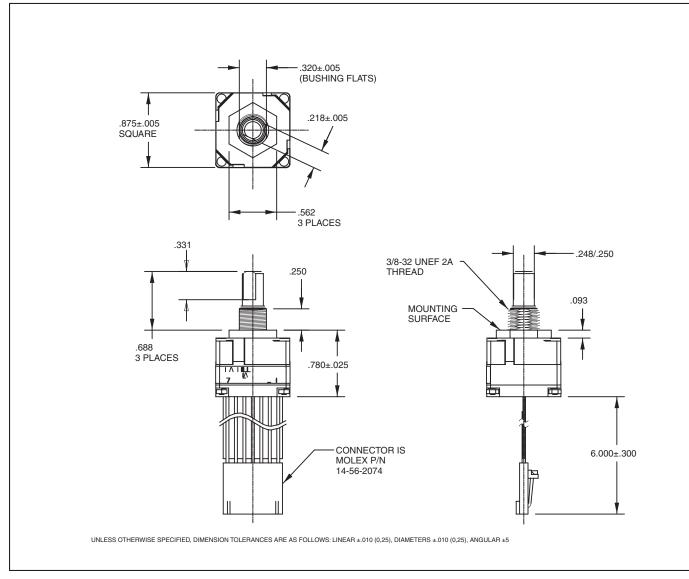
Custom, Absolute

FEATURES

- Absolute Position Sensing
- 3, 4, or 5-Bit Custom Output Coding
- 8 to 32 Positions
- Fixed Stops Only
- Angles of Throw to 45° (Design Specifications Will Dictate the Angle of Throw)

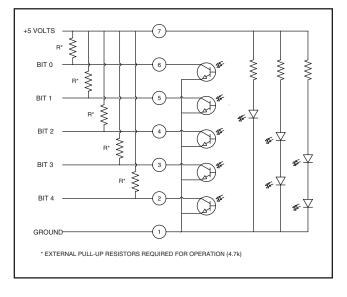


DIMENSIONS in inches (and millimeters)



rayhill

CIRCUITRY



TRUTH TABLE

6

Position

5

8

9

10

11

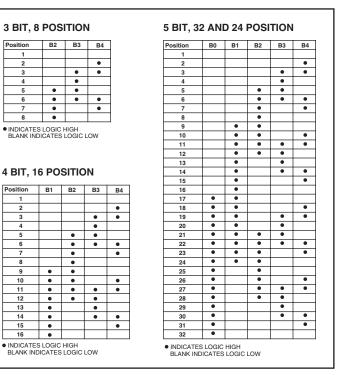
12

13

14

15

16



SPECIFICATIONS

Ratings

Operating Voltage: 5 ±.25V DC Supply Current: 85 mA maximum at 5V DC Life: 1 million cycles of operation; 1 cycle is rotation through all positions and a full return Rotational Torque: 12 ±4 in-oz (initial) Output High: 3.8V minimum for CMOS & HCMOS; 2.7V minimum for TTL Output Low: 0.8V maximum Shaft Push Out Force: 25 lbs. Mounting Torque: 10 in-lb maximum Load Current: 5 mA maximum per channel Logic Rise and Fall Times: 30 mSec typical

Environmental

Operating Temp. Range: -40°C to +85°C Storage Temp. Range: -55°C to +100°C Vibration: MIL-STD 202, method 204, cond. B Mechanical Shock: 100 g's, 6 ms, half Sine 12.3 ft/s and 100 g's, 6 ms, sawtooth, 9.7 ft/s Humidity: 90-95% relative humidity at 40°C for 96 hrs.

Materials and Finishes

Detent Housing: Stainless Steel Bushing: Brass, tin/zinc plated Shaft: Stainless steel Detent Balls: Steel, nickel-plated Code Housings: Nylon 6/10 Backplate: Nylon 6/10 Aperture: Chemically etched stainless steel with black oxide finish Rotor: Electroformed nickel and chemically etched stainless steel with black oxide finish Detent Springs: Tinned music wire PC Boards: NEMA grade FR-4 Through Bolts: Stainless steel, unplated Through Bolt Nuts: Stainless steel Mounting Hardware: One brass, tin/zincplated nut and one stainless steel, zinc-plated lockwasher supplied with each switch. Nut is 0.094 inch thick by 0.562 inch across flats.

ORDERING INFORMATION

