


## Secondary protection for VDSL2 lines

Datasheet - production data



#### **Features**

- High surge capability to comply with GR-1089 and ITU-T K20/21
- Voltages: 10, 22 and 24 V
- Low capacitance device: C<sub>typ</sub> = 0.5 pF
- · RoHS package
- Low leakage current: 0.2 μA at 25 °C

#### Complies with the following standards

- Telcordia GR-1089
  - 2.5 kV 2/10  $\mu s$  500 A 2/10  $\mu s$
  - AC power fault tests
- ITU-T K20/21/45
  - 6 kV 10/700  $\mu$ s 150 A 5/310  $\mu$ s
  - power induction tests
  - power contact tests
- IEC 61000-4-2, level 4
  - 15 kV (air discharge)
- 8 kV (contact discharge
- MIL STD 883G-Method 3015-7: Class 3
  - 25 kV (human body model)

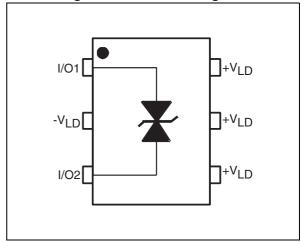
### **Description**

DSL03 is designed to protect DSL line drivers against surges defined in worldwide telecommunication standards. This device protects line drivers of various systems such as ADSL and VDSL. The low capacitance makes it suitable from ADSL to VDSL2 data rates.

DSL03 is able to survive severe conditions even when used with downgraded or oscillating gas tube.

DSL03 is packaged in a SOT23-6L.

Figure 1. Functional diagram



Characteristics DSL03

## 1 Characteristics

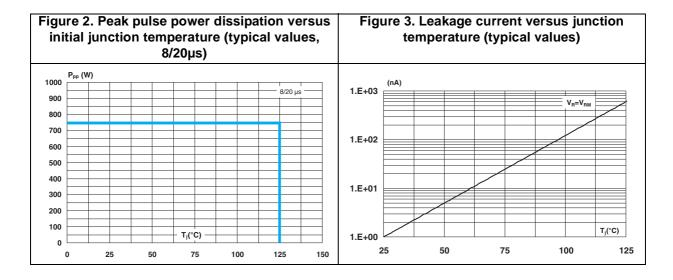
Table 1. Absolute ratings ( $T_{amb} = 25 \, ^{\circ}C$ )

Symbol	Pa	Value	Unit	
$V_{pp}$	Peak pulse voltage	IEC 61000-4-5 contact discharge	30	kV
I <sub>pp</sub>	Peak pulse current	8/20µs	16	Α
T <sub>stg</sub> T <sub>j</sub>	Storage temperature range Operating junction temperatu	-55 to 150 -40 to 125	°C	
T <sub>L</sub>	Maximum temperature for sol	260	°C	

Table 2. Electrical characteristics (T<sub>amb</sub> = 25 °C)

Order code	I <sub>RM</sub> @	V <sub>RM</sub>		@ I <sub>BR</sub> o I/O	V <sub>CL</sub> @ I <sub>PP</sub> 8/20 µs I/O to I/O		C I/O to I/O	C I/O to I/O	ΔC I/O to I/O
	Max. μA	V	Min V	mA	Max. V	Α	typ. <sup>(1)</sup> pF	max. <sup>(1)</sup> pF	typ. <sup>(2)</sup> pF
DSL03-010SC6	0.2	10	10.5	1	29	16	0.5	3	0.2
DSL03-022SC6	0.2	22	25	1	52	16	0.5	3	0.2
DSL03-024SC6	0.2	24	28	1	55	16	0.5	3	0.2

- 1. Test conditions:  $V_R = 2 V \text{ bias}$ ,  $V_{RMS} = 1 V$ , F = 1 MHz
- 2. Measured between 1 V and  $V_{\mbox{\scriptsize RM}}$



DSL03 Characteristics

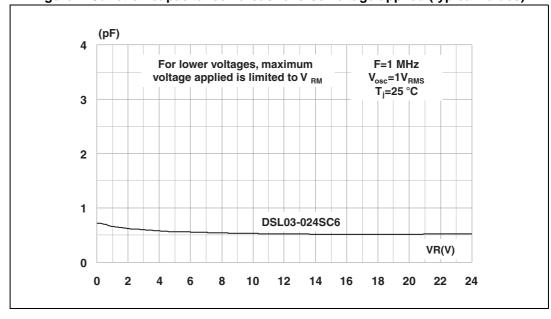


Figure 4. Junction capacitance versus reverse voltage applied (typical values)



Package information DSL03

# 2 Package information

- Epoxy meets UL94, V0
- Lead-free package

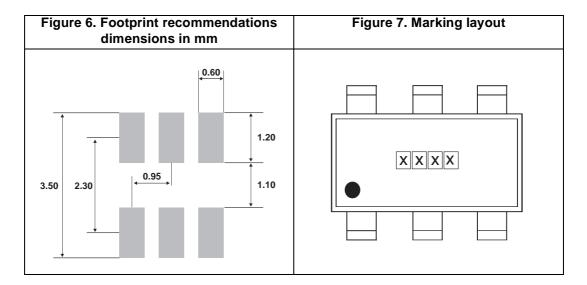
In order to meet environmental requirements, ST offers these devices in different grades of ECOPACK<sup>®</sup> packages, depending on their level of environmental compliance. ECOPACK<sup>®</sup> specifications, grade definitions and product status are available at: <a href="https://www.st.com">www.st.com</a>. ECOPACK<sup>®</sup> is an ST trademark.

Figure 5. SOT23-6L wide dimension definitions

DSL03 Package information

Table 3. SOT23-6L dimension values

	Dimensions					
Ref.	Millimeters				Inches	
	Min.		Max.	Min.		Max.
А	0.90		1.45	0.035		0.057
A1	0		0.10	0		0.004
A2	0.90		1.30	0.035		0.051
b	0.35		0.50	0.014		0.020
С	0.09		0.20	0.004		0.008
D	2.80		3.05	0.11		0.118
Е	1.50		1.75	0.059		0.069
е		0.95			0.037	
Н	2.60		3.00	0.102		0.118
L	0.10		0.60	0.004		0.024
θ	0°		10°	0°		10°






Ordering information DSL03

# **3** Ordering information

Figure 8. Ordering information scheme



**Table 4. Ordering information** 

Ordering code	Marking	Package	Weight	Base qty	Delivery mode
DSL03-010SC6	ST10				
DSL03-022SC6	ST22	SOT23-6L	17.3 mg	3000	Tape and reel
DSL03-024SC6	ST24				

# 4 Revision history

Table 5. Document revision history

Date	Revision	Changes
07-Feb-2014	1	Initial release

#### Please Read Carefully:

Information in this document is provided solely in connection with ST products. STMicroelectronics NV and its subsidiaries ("ST") reserve the right to make changes, corrections, modifications or improvements, to this document, and the products and services described herein at any time, without notice.

All ST products are sold pursuant to ST's terms and conditions of sale.

Purchasers are solely responsible for the choice, selection and use of the ST products and services described herein, and ST assumes no liability whatsoever relating to the choice, selection or use of the ST products and services described herein.

No license, express or implied, by estoppel or otherwise, to any intellectual property rights is granted under this document. If any part of this document refers to any third party products or services it shall not be deemed a license grant by ST for the use of such third party products or services, or any intellectual property contained therein or considered as a warranty covering the use in any manner whatsoever of such third party products or services or any intellectual property contained therein.

UNLESS OTHERWISE SET FORTH IN ST'S TERMS AND CONDITIONS OF SALE ST DISCLAIMS ANY EXPRESS OR IMPLIED WARRANTY WITH RESPECT TO THE USE AND/OR SALE OF ST PRODUCTS INCLUDING WITHOUT LIMITATION IMPLIED WARRANTIES OF MERCHANTABILITY, FITNESS FOR A PARTICULAR PURPOSE (AND THEIR EQUIVALENTS UNDER THE LAWS OF ANY JURISDICTION), OR INFRINGEMENT OF ANY PATENT, COPYRIGHT OR OTHER INTELLECTUAL PROPERTY RIGHT.

ST PRODUCTS ARE NOT DESIGNED OR AUTHORIZED FOR USE IN: (A) SAFETY CRITICAL APPLICATIONS SUCH AS LIFE SUPPORTING, ACTIVE IMPLANTED DEVICES OR SYSTEMS WITH PRODUCT FUNCTIONAL SAFETY REQUIREMENTS; (B) AERONAUTIC APPLICATIONS; (C) AUTOMOTIVE APPLICATIONS OR ENVIRONMENTS, AND/OR (D) AEROSPACE APPLICATIONS OR ENVIRONMENTS. WHERE ST PRODUCTS ARE NOT DESIGNED FOR SUCH USE, THE PURCHASER SHALL USE PRODUCTS AT PURCHASER'S SOLE RISK, EVEN IF ST HAS BEEN INFORMED IN WRITING OF SUCH USAGE, UNLESS A PRODUCT IS EXPRESSLY DESIGNATED BY ST AS BEING INTENDED FOR "AUTOMOTIVE, AUTOMOTIVE SAFETY OR MEDICAL" INDUSTRY DOMAINS ACCORDING TO ST PRODUCT DESIGN SPECIFICATIONS. PRODUCTS FORMALLY ESCC, QML OR JAN QUALIFIED ARE DEEMED SUITABLE FOR USE IN AEROSPACE BY THE CORRESPONDING GOVERNMENTAL AGENCY.

Resale of ST products with provisions different from the statements and/or technical features set forth in this document shall immediately void any warranty granted by ST for the ST product or service described herein and shall not create or extend in any manner whatsoever, any liability of ST.

ST and the ST logo are trademarks or registered trademarks of ST in various countries.

Information in this document supersedes and replaces all information previously supplied.

The ST logo is a registered trademark of STMicroelectronics. All other names are the property of their respective owners.

© 2014 STMicroelectronics - All rights reserved

STMicroelectronics group of companies

Australia - Belgium - Brazil - Canada - China - Czech Republic - Finland - France - Germany - Hong Kong - India - Israel - Italy - Japan - Malaysia - Malta - Morocco - Philippines - Singapore - Spain - Sweden - Switzerland - United Kingdom - United States of America

www.st.com

