

Multilayer Ceramic Chip Capacitors

CGA6P2X8R1E335K250AE



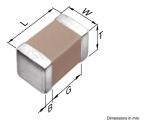






TDK item description CGA6P2X8R1E335KT***S

Applications	Automotive Grade	
	150°C High Temperature Application	
Feature	Soft Termination	
	AEC-Q200 AEC-Q200	
Series	CGA6(3225) [EIA 1210]	
Status	Production	



Size		
Length(L)	3.20mm +0.50,-0.40mm	
Width(W)	2.50mm ±0.30mm	
Thickness(T)	2.50mm ±0.30mm	
Terminal Width(B)	0.20mm Min.	
Terminal Spacing(G)		
Recommended Land Pattern (PA)	2.00mm to 2.40mm	
Recommended Land Pattern (PB)	1.00mm to 1.20mm	
Recommended Land Pattern (PC)	1.90mm to 2.50mm	

Electrical Characteristics		
Capacitance	$3.3 \mu F \pm 10\%$	
Rated Voltage	25VDC	
Temperature Characteristic	X8R(±15%)	
Dissipation Factor (Max.)	3%	
Insulation Resistance (Min.)	151ΜΩ	

Other	
Soldering Method	Reflow
AEC-Q200	Yes
Packing	Blister (Plastic)Taping [180mm Reel]
Package Quantity	1000pcs

[!] Images are for reference only and show exemplary products. ! This PDF document was created based on the data listed on the TDK Corporation website.

[!] All specifications are subject to change without notice.

CGA6P2X8R1E335K250AE

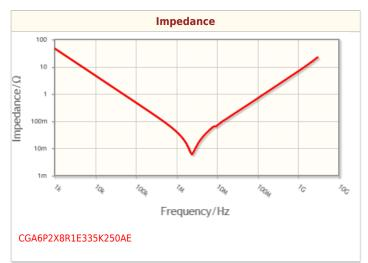


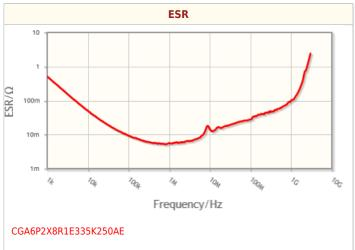


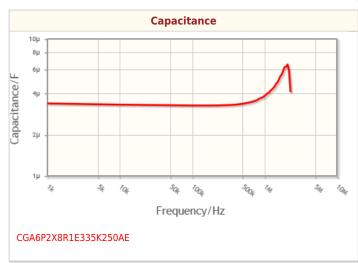


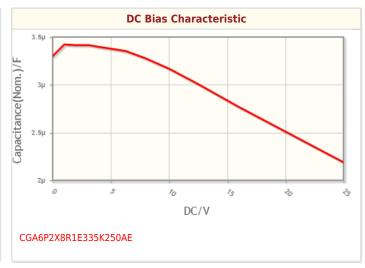


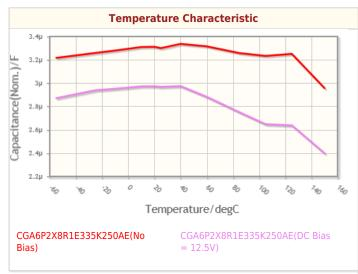
Characteristic Graphs(This is reference data, and does not guarantee the products characteristics.)

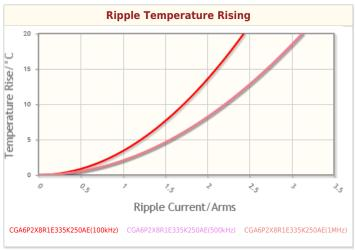












[!] Images are for reference only and show exemplary products.

[!] This PDF document was created based on the data listed on the TDK Corporation website.

[!] All specifications are subject to change without notice.

CGA6P2X8R1E335K250AE

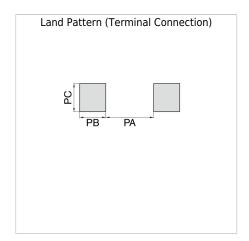








Associated Images



[!] Images are for reference only and show exemplary products. ! This PDF document was created based on the data listed on the TDK Corporation website.

[!] All specifications are subject to change without notice.