

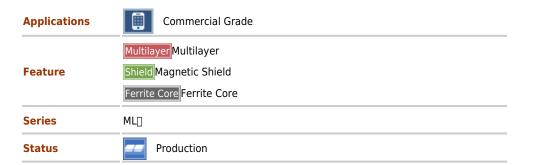
## MLJ1005WR33JT000














Size	
Length(L)	1.00mm ±0.05mm
Width(W)	0.50mm ±0.05mm
Thickness(T)	0.50mm ±0.05mm
Recommended Land Pattern (A)	0.50mm Nom.
Recommended Land Pattern (B)	0.40mm Nom.
Recommended Land Pattern (C)	0.50mm Nom.

Electrical Characteristics		
Inductance	330nH ±5% at 25MHz	
Rated Current (L Change) [Typ.]	300mA (10% Down)	
Rated Current (L Change) [Max.]	230mA (10% Down)	
Rated Current (Temperature Rise) [Typ.]		
Rated Current (Temperature Rise) [Max.]	350mA (25°C Rise)	
DC Resistance [Typ.]	500mΩ	
DC Resistance [Max.]	650mΩ	
Self Resonant Frequency [Min.]	230MHz	
Self Resonant Frequency [Typ.]	380MHz	
Q [Min.]	15	
Q [Typ.]		

Other	
Operating Temp. Range (Including Self-Temp. Rise)	-55 to 125°C
Soldering Method	Reflow
	Iron Soldering
AEC-Q200	No
Packing	Punched (Paper)Taping [180mm Reel]
Package Quantity	10000pcs
Weight	0.0012g

<sup>!</sup> Images are for reference only and show exemplary products.

<sup>!</sup> This PDF document was created based on the data listed on the TDK Corporation website.

<sup>!</sup> All specifications are subject to change without notice.



MLJ1005WR33JT000









Characteristic Graphs(This is reference data, and does not guarantee the products characteristics.)

<sup>!</sup> This PDF document was created based on the data listed on the TDK Corporation website.

<sup>!</sup> All specifications are subject to change without notice.



## MLJ1005WR33JT000

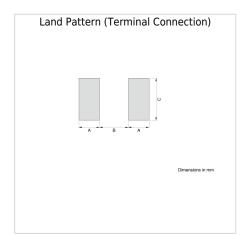








## **Associated Images**



<sup>!</sup> Images are for reference only and show exemplary products. ! This PDF document was created based on the data listed on the TDK Corporation website.

<sup>!</sup> All specifications are subject to change without notice.