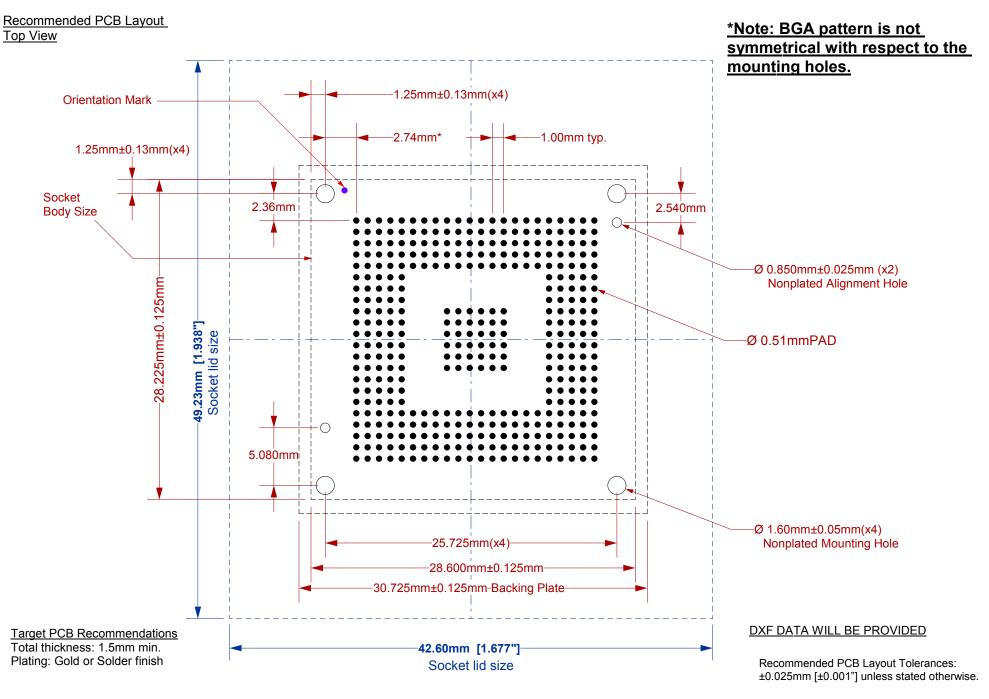


SS-LGA376A-01 Drawing	Status: Released	Scale:	1.25:1	Rev: A
© 2006 IRONWOOD ELECTRONICS, INC. 11351 Rupp Drive, Suite 400, Burnsville, MN 55337	Drawing: H. Hansen		Date: 2/1/06	
Tele: (952) 229-8200 www.ironwoodelectronics.com	File: SS-LGA376A-01 Dwg		Modified:	

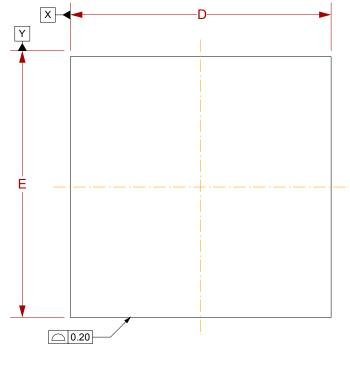
<u>All Tolerances:</u> ±0.125mm (unless stated otherwise). Materials and specifications are subject to change without notice.



	SS-LGA376A-01 Drawing	Status: Released	Scale: 3:1		Rev: A
	© 2006 IRONWOOD ELECTRONICS, INC. 11351 Rupp Drive, Suite 400, Burnsville, MN 55337	Drawing: H. Hansen		Date: 2/1/06	
Tele: (952) 229-8200 www.ironwoodelectronics.com	File: SS-LGA376A-01 Dwg		Modified:		

PAGE 2 of 5

## Compatible BGA Spec



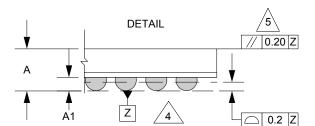
**DETAIL** Øb ∕3∖

TOP VIEW

SIDE VIEW

BOTTOM VIEW

Solder balls will be removed



- 1. Dimensions are in millimeters.
- Interpret dimensions and tolerances per ASME Y14.5M-1994.

Ø0.25 Z X Y

Ø0.10

Dimension b is measured at the maximum solder ball diameter, parallel to datum plane Z.

Datum Z (seating plane) is defined by the spherical crowns of the solder balls.

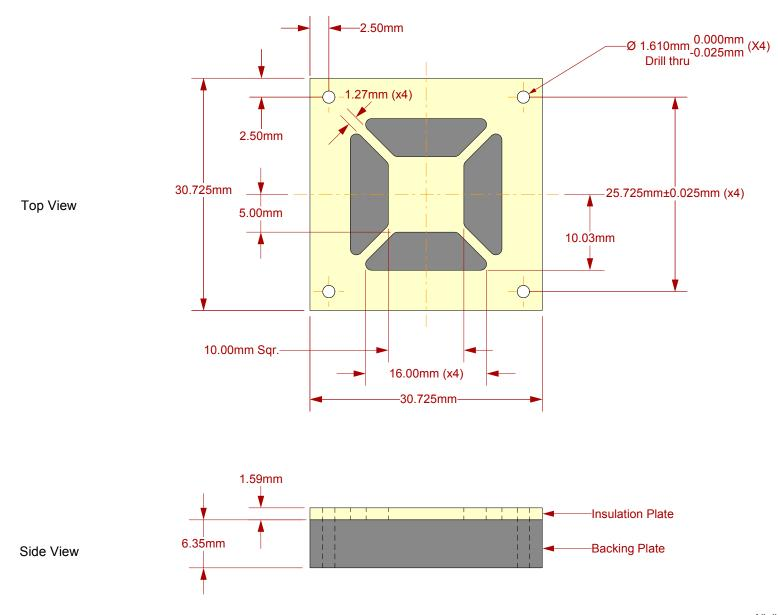
Parallelism measurement shall exclude any effect of mark on top surface of package.

MIN	MAX	
	2.45	
0.4	0.6	
	0.7	
23.0	0 BSC	
23.0	0 BSC	
1.0 BSC		
	0.4 23.0 23.0	

22x22 Array

SS-LGA376A-01 Drawing	Status: Released	Scale: NA		Rev: A
© 2006 IRONWOOD ELECTRONICS, INC. 11351 Rupp Drive, Suite 400, Burnsville, MN 55337	Drawing: H. Hansen	•	Date: 2/1/06  Modified:	
Tele: (952) 229-8200 www.ironwoodelectronics.com	File: SS-LGA376A-01 Dwg			

PAGE 3 of 5

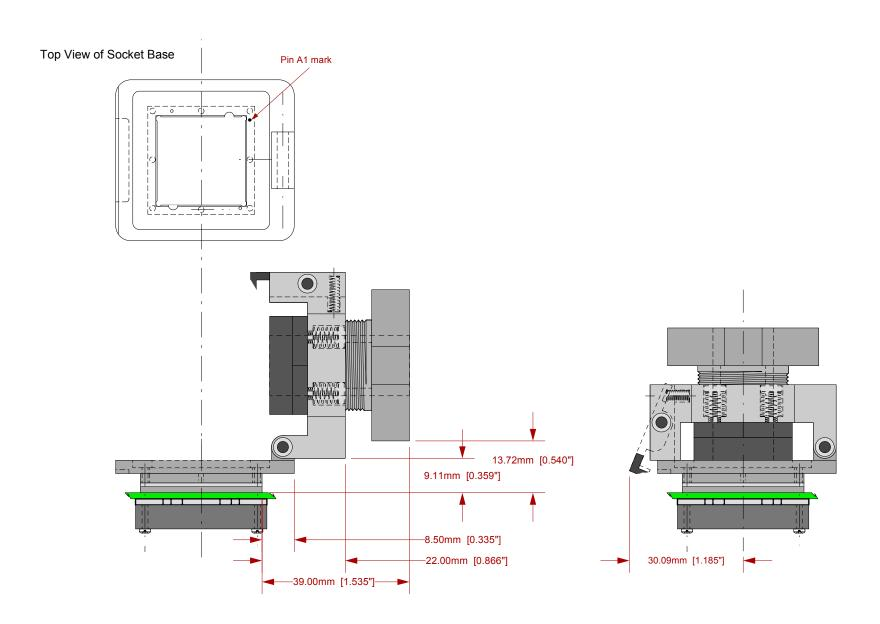


Description: Backing Plate with Insulation Plate

All dimensions are in mm. All tolerences are +/- 0.125mm. (Unless stated otherwise)

SS-LGA376A-01 Drawing	Status: Released	Scale: 2:1		Rev: A
© 2006 IRONWOOD ELECTRONICS, INC. 11351 Rupp Drive, Suite 400, Burnsville, MN 55337	Drawing: H. Hansen		Date: 2/1/06	
Tele: (952) 229-8200 www.ironwoodelectronics.com	File: SS-LGA376A-01 Dwg		Modified:	

PAGE 4 of 5



	SS-LGA376A-01 Drawing	Status: Released	Scale: 1.25:1		Rev: A
4	© 2006 IRONWOOD ELECTRONICS, INC. 11351 Rupp Drive, Suite 400, Burnsville, MN 55337	Drawing: H. Hansen	Date: 2/1/06		06
	Tele: (952) 229-8200 www.ironwoodelectronics.com	File: SS-LGA376A-01 Dwg		Modified:	

<u>All Tolerances:</u> ±0.125mm (unless stated otherwise). Materials and specifications are subject to change without notice.