

# Multilayer Ceramic Chip Capacitors

## CGA3E2X8R1E104M080AE









### **TDK item description** CGA3E2X8R1E104MT\*\*\*S

Applications	Automotive Grade	
Feature	150°C High Temperature Application  Soft Soft Termination  AEC-Q200 AEC-Q200	
Series	CGA3(1608) [EIA 0603]	
Status	Production	



Size		
Length(L)	1.60mm +0.20,-0.10mm	
Width(W)	0.80mm +0.15,-0.10mm	
Thickness(T)	0.80mm +0.15,-0.10mm	
Terminal Width(B)	0.20mm Min.	
Terminal Spacing(G)	0.30mm Min.	
Recommended Land Pattern (PA)	0.70mm to 1.00mm(Flow Soldering)	
	0.60mm to 0.80mm(Reflow Soldering)	
Recommended Land Pattern (PB)	0.80mm to 1.00mm(Flow Soldering)	
Neconinended Land Factern (FB)	0.60mm to 0.80mm(Reflow Soldering)	
Recommended Land Pattern (PC)	0.60mm to 0.80mm(Flow Soldering)	
neconfinenceu Land Facterii (PC)	0.60mm to 0.80mm(Reflow Soldering)	

Electrical Characteristics			
Capacitance	100nF ±20%		
Rated Voltage	25VDC		
Temperature Characteristic	X8R(±15%)		
Dissipation Factor (Max.)	3%		
Insulation Resistance (Min.)	5000ΜΩ		

Other		
Coldoring Mothod	Wave (Flow)	
Soldering Method	Reflow	
AEC-Q200	Yes	
Packing	Punched (Paper)Taping [180mm Reel]	
Package Quantity	4000pcs	

<sup>!</sup> Images are for reference only and show exemplary products.

<sup>!</sup> This PDF document was created based on the data listed on the TDK Corporation website.

<sup>!</sup> All specifications are subject to change without notice.

#### CGA3E2X8R1E104M080AE

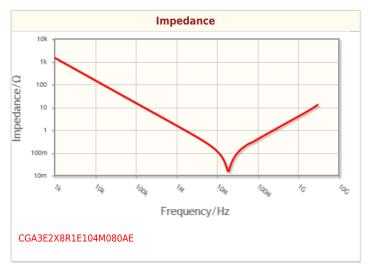


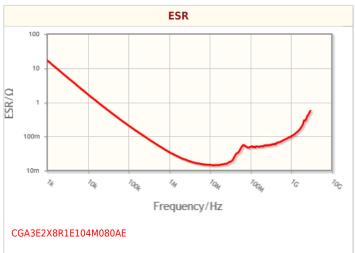


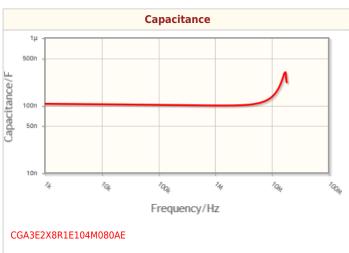


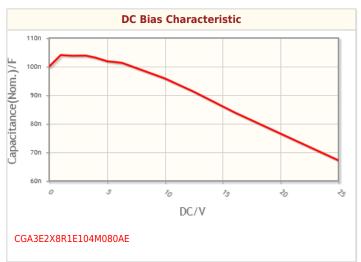


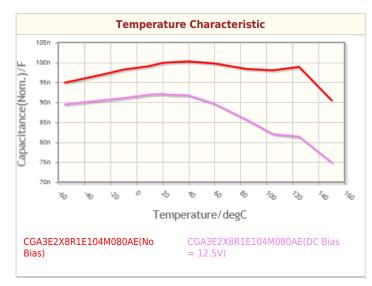
# Characteristic Graphs(This is reference data, and does not guarantee the products characteristics.)

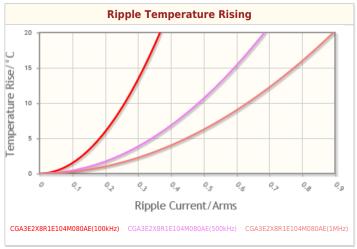












<sup>!</sup> Images are for reference only and show exemplary products.

<sup>!</sup> This PDF document was created based on the data listed on the TDK Corporation website.

<sup>!</sup> All specifications are subject to change without notice.

## CGA3E2X8R1E104M080AE

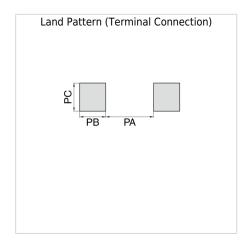








# **Associated Images**



<sup>!</sup> Images are for reference only and show exemplary products. ! This PDF document was created based on the data listed on the TDK Corporation website.

<sup>!</sup> All specifications are subject to change without notice.