


Continental Device India Limited An ISO/TS 16949, ISO 9001 and ISO 14001 Certified Company



COMPLEMENTARY DARLINGTON PLASTIC POWER TRANSISTORS

MJD122 NPN MJD127 PNP

DPAK (TO-252) Plastic Package



PIN CONFIGURATION

- 1. BASE
- 2. COLLECTOR
- 3. EMITTER

Designed for General Purpose Amplifier and Low Speed Switching Applications

DESCRIPTION	SYMBOL	VALU	E			UNI
Collector Base Voltage	V _{CBO}	100			V	
Collector Emitter Voltage	V _{CEO}	100			V	
Emitter Base Voltage	V _{EBO}	5			V	
Collector Current Continuous	Ι _C	8			А	
Collector Current Peak	Ι _C	16			А	
Base Current	Ι _Β	120			mA	
Total Power Dissipation T _c =25 ^o C	P _D	20			W	
Derate Above 25°C		0.16			W/º	
Dperating and Storage Junction Femperature Range	T _{j, Tstg}	- 65 to +150			٥C	
THERMAL CHARACTERISTICS						
Junction to Case	R _{th (j-c)}	6.25			°C/V	
ELECTRICAL CHARACTERISTICS (T _c =2	-	-				
DESCRIPTION	SYMBOL	TEST CONDITION	MIN	TYP	MAX	UNI
Collector Emitter Sustaining Voltage	V _{CEO}	I _C =30mA, I _B =0	100			V
Collector Cut Off Current	I _{CEO}	V _{CE} =50V, I _B =0			10	μA
Collector Cut Off Current	I _{CBO}	V _{CB} =100V, I _E =0			10	μΑ
Emitter Cut Off Current	I _{EBO}	V_{EB} =5V, I_{C} =0			2	mA
DC Current Gain	h _{FE}	I _C =4A, V _{CE} =4V	1000		12000	
		I _C =8A, V _{CE} =4V	100			
Collector Emitter Saturation Voltage	V _{CE (sat)}	I _C =4A, I _B =16mA			2	V
		I _C =8A, I _B =80mA			4	V
					4 5	V
Base Emitter Saturation Voltage	*V _{BE (sat)}	I _C =8A, I _B =80mA			4.5	V

DYNAMIC CHARACTERISTICS

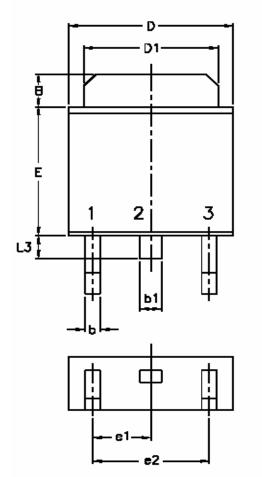
Current Gain Bandwidth product	h _{fe}	V _{CE} =4V, I _C =3A, f=1MHz	4		MHz
Output Capacitance	C _{ob}	I _E =0, V _{CB} =10V, f=0.1MHz			
		MJD127		300	pF
		MJD122		200	pF
Small Signal Current Gain	h _{fe}	I _C =3A, V _{CE} =4V, f=1kHz	300		

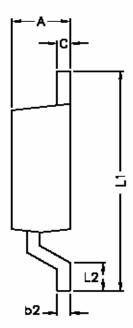
*Pulse test: Pulse width \leq 300**ms**, duty cycle \leq 2%

MJD122 NPN MJD127 PNP

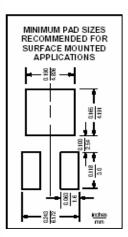
DPAK (TO-252) Plastic Package

PACKAGE DPAK





DIM	MIN.	MAX.		
Α	2.18	2.43		
В	0.889	1.50		
Ь	0.550	0.889		
b1	0.75	0.85		
b2	0.46	0.56		
С	0.46	0.56		
D	6.35	6.75		
D1	4.95	5.46		
E	5.40	6.22		
e1	2.25	2.35		
e2	4.50	4.70		
L1	9.25	9.75		
L2	0.5	_		
L3	0.90	1.10		



ALL DIMENSIONS ARE IN mm

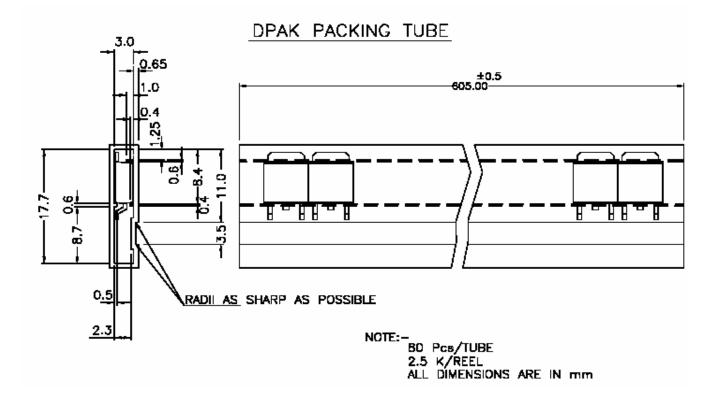
PIN CONFIGURATION

- 1. BASE
- 2. COLLECTOR
- 3. EMITTER

MJD122_127 Rev290704E

3

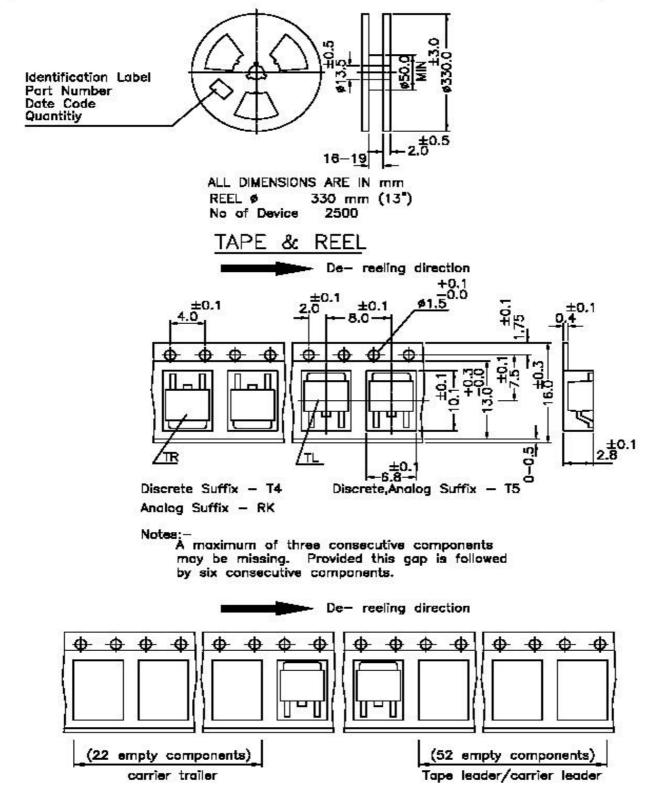
DPAK (TO-252) Plastic Package



MJD122 NPN MJD127 PNP

DPAK (TO-252) Plastic Package

DPAK TAPE & REEL SPECIFICATION



MJD122 NPN MJD127 PNP

DPAK (TO-252) Plastic Package

Disclaimer

The product information and the selection guides facilitate selection of the CDIL's Semiconductor Device(s) best isuited for application in your product(s) as per your requirement. It is recommended that you completely review our Data Sheet(s) so as to confirm that the Device(s) meet functionality parameters for your application. The information furnished in the Data Sheet and on the CDIL Web Site/CD are believed to be accurate and reliable. CDIL however, does not assume responsibility for inaccuracies or incomplete information. Furthermore, CDIL does not assume liability whatsoever, arising out of the application or use of any CDIL product; neither does it convey any license under its patent rights nor rights of others. These products are not designed for use in life saving/support appliances or systems. CDIL customers selling these products (either as individual Semiconductor Devices or incorporated in their end products), in any life saving/support appliances or systems applications do so at their own risk and CDIL will not be responsible for any damages resulting from such sale(s).

CDIL strives for continuous improvement and reserves the right to change the specifications of its products without prior notice.



CDIL is a registered Trademark of Continental Device India Limited C-120 Naraina Industrial Area, New Delhi 110 028, India. Telephone + 91-11-2579 6150, 4141 1112 Fax + 91-11-2579 5290, 4141 1119 email@cdil.com www.cdilsemi.com